

# FSTABLISHED SV **Collegewide Masterplanning St. Petersburg/Gibbs Campus**



ESBURG COLLER


T



#### CANERDAY, BELFSKY & ARROYO ARCHITECTS INC.

# Collegewide Masterplanning **St. Petersburg/Gibbs Campus**

### Overview



- + Campus Location
- + Front Door
- + Pedestrian Access
- + Vehicular Access
- + Parking Information
- + Site Analysis
- + Master Plan
- + Material Palate
- + Outdoor Student Gathering Spaces
- + Signage
- + Conclusion

**Campus Location** 



St. Petersburg College

CANERDAY, BELFSKY & ARROYO ARCHITECTS INC.

SP(



### **Front Door**

Views of the James E. Hendry Administration Building from Intersection of 66<sup>th</sup> Street North & 5<sup>th</sup> Avenue North









### CANERDAY, BELFSKY & ARROYO ARCHITECTS INC.

# Collegewide Masterplanning St. Petersburg/Gibbs Campus

### **Front Door**

East Entrance at 66<sup>th</sup> Street North







### CANERDAY, BELFSKY & ARROYO ARCHITECTS INC.

# Collegewide Masterplanning St. Petersburg/Gibbs Campus

### **Front Door**







### **Front Door**







### **Front Door**

New Signage at 5<sup>th</sup> Avenue North

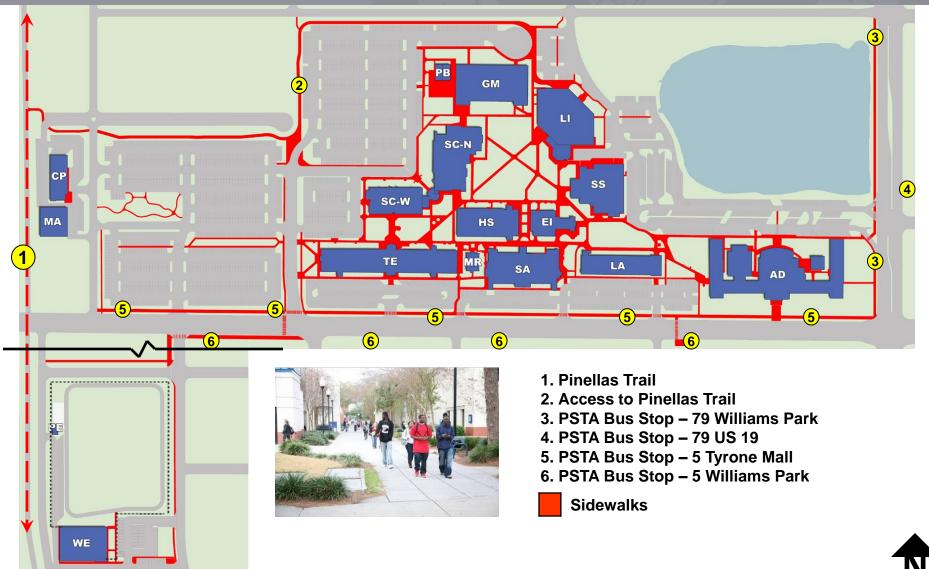


# SPC SPC

#### CANERDAY, BELFSKY & ARROYO ARCHITECTS INC.

# Collegewide Masterplanning St. Petersburg/Gibbs Campus

**Pedestrian Access** 



st. Petersburg College

P








- 1. Primary Access
- 2. Secondary Access
- 3. Drop Off Locations
- 4. Service / Receiving Locations

# st. Petersburg College



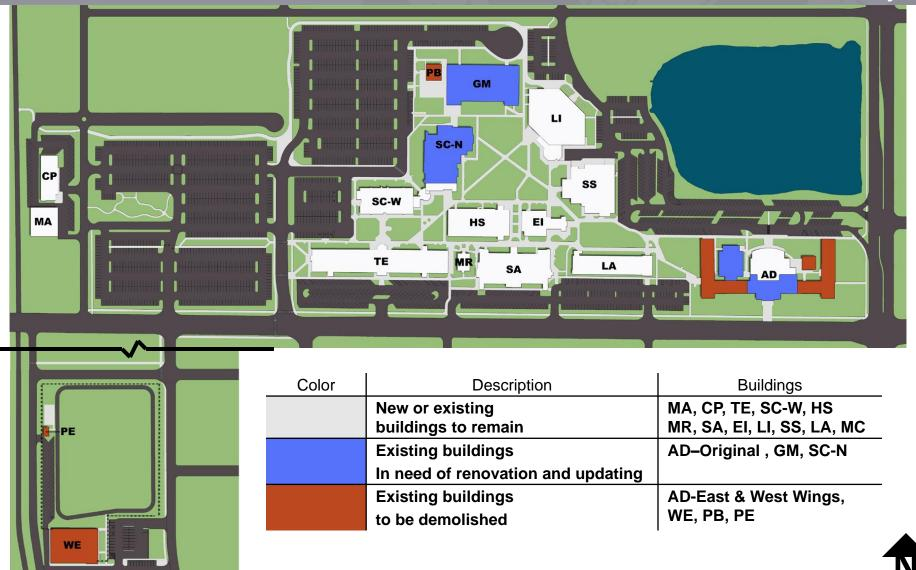
### **Parking Information**



#### St. Petersburg College SPCC CANERDAY, BELFSKY & ARROYO ARCHITECTS INC.

## Collegewide Masterplanning St. Petersburg/Gibbs Campus

**Site Analysis** 



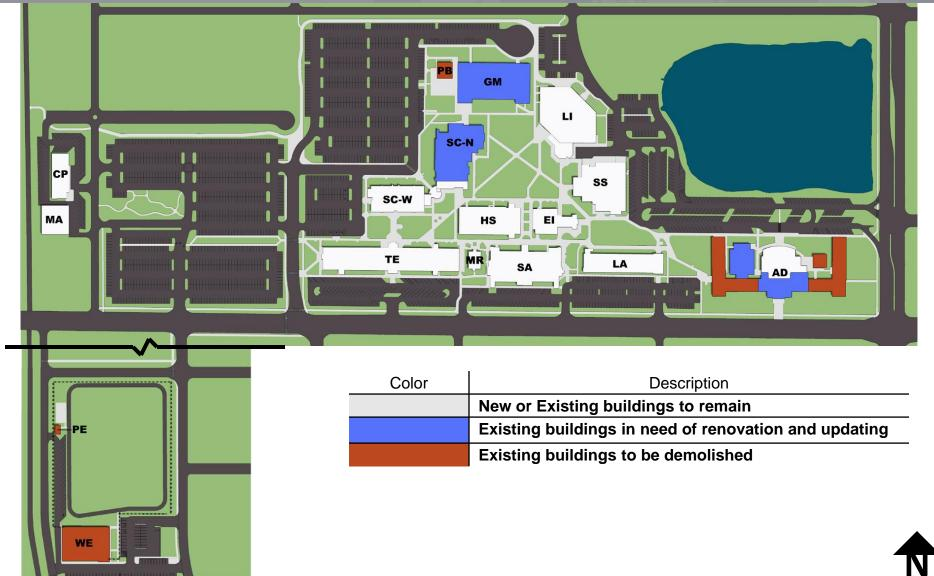


### Site Analysis - Square Footage Summary

| Existing<br>Buildings                        | Bldg<br>ID | Year<br>Built | Year(s)<br>Renovate | Buildings to Remain<br>(sf) | Buildings In Need Of Updating<br>& Renovation (sf) | Buildings to Demo<br>(sf) |
|--|------------|---------------|---------------------|-----------------------------|--|---------------------------|
| AD – James E. Hendry Administration Building | 1          |               |                     |                             |  |                           |
| Original Administration                      |            | 1941          | n/a                 |                             | 11,951   |                           |
| East & West Wing                             |            | 1941          | n/a                 |                             |  | 32,391                    |
| Campus Meeting Center                        |            | 1990          | n/a                 |                             |  | 1,460                     |
| Map Center                                   |            | 1990          | n/a                 |                             | 6,751  |                           |
| Music Center                                 |            | 1998          | n/a                 | 14,862                      |  |                           |
| LA – Language Arts                           | 2          | 1957          | 1993                | 26,565                      |  |                           |
| SS – Student Services                        | 3          | 2009          | n/a                 | 44,055                      |  |                           |
| HS – Humanities                              | 4          | 1957          | 1994                | 15,655                      |  |                           |
| TE – W. Richard Johnston Technical Building  | 5          | 1960          |                     |                             |  |                           |
| East Wing                                    |            |               | 1995                | 23,328                      |  |                           |
| West Wing                                    |            |               | 2002                | 28,500                      |  |                           |
| SC – Natural Science                         | 6          | 2004          |                     |                             |  |                           |
| North Wing                                   |            |               | 1988                |                             | 41,099   |                           |
| West Wing                                    |            |               | 2003                | 39,600                      |  |                           |
| GM – Gymnasium                               | 7          | 1957          | n/a                 |                             | 25,524   |                           |
| LI – West St. Petersburg Community Library   | 8          | 2005          | 2002                | 54,320                      |  |                           |
| MA – Maintenance Building                    | 10         | 2003          | n/a                 | 7,053                       |  |                           |
| SA – Philip Benjamin Social Arts Building    | 11         | 1963          | 1999                | 58,538                      |  |                           |
| WE – Wellness Center                         | 13         | 1967          | n/a                 |                             |  | 19,808                    |
| ET – Ethics Institute                        | 14         | 1959          | 1994                | 13,514                      |  |                           |
| MR – Music Industry Recording Arts           | 16         | 1992          | 2010                | 2,382                       |  |                           |
| PE – Storage                                 | 17         | 1967          | n/a                 |                             |  | 288                       |
| CH – Chiller Plant                           | 20         | 1996          | 1996                | 7,587                       |  |                           |
| PB – Portable 119                            | 119        | 1989          | 2004                |                             |  | 852                       |
| SF Subotal                                   |            |               |                     | 335,959                     | 85,325   | 54,799                    |
| Total Existing SE of Compuse 476 092         |            |               |                     |                             |  |                           |

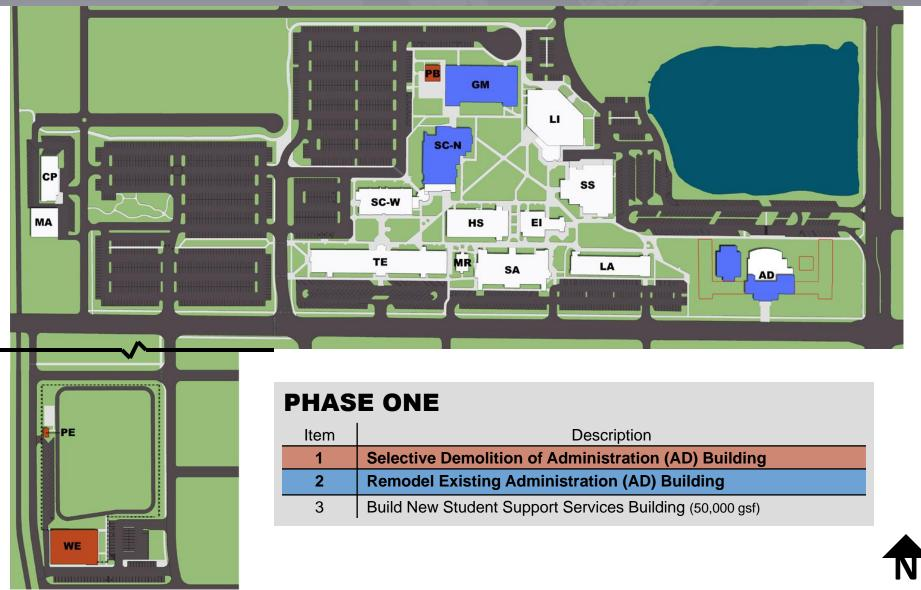
Total Existing SF of Campus: 476,083

### **Master Plan - Existing Conditions**



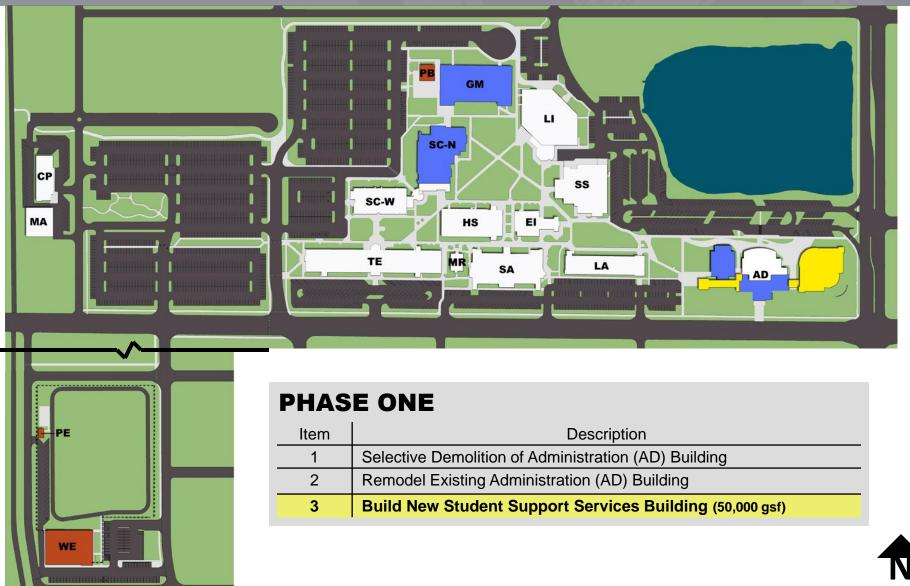
St. Petersburg College

**Master Plan** 



St. Petersburg College

**Master Plan** 



St. Petersburg College



### Master Plan – Phase 1

Student Support Services Building Design Study View from 66<sup>th</sup> Street & 5<sup>th</sup> Avenue

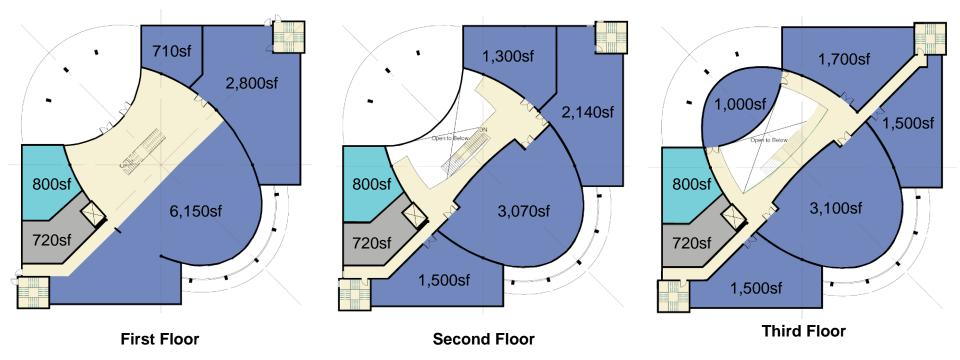


st. Petersburg College

CANERDAY, BELFSKY & ARROYO ARCHITECTS INC.

Master Plan – Phase 1

Student Support Services Building Design Study Concept Floor Plans



# St. Petersburg College

## Collegewide Masterplanning St. Petersburg/Gibbs Campus

### Master Plan – Phase 1

Student Support Services Building Design Study View from Lake





### Master Plan – Phase 1

Student Support Services Building Design Study New Pedestrian Plaza





### Master Plan – Phase 1

Student Support Services Building Design Study Restoration of James E. Hendry Administration Building



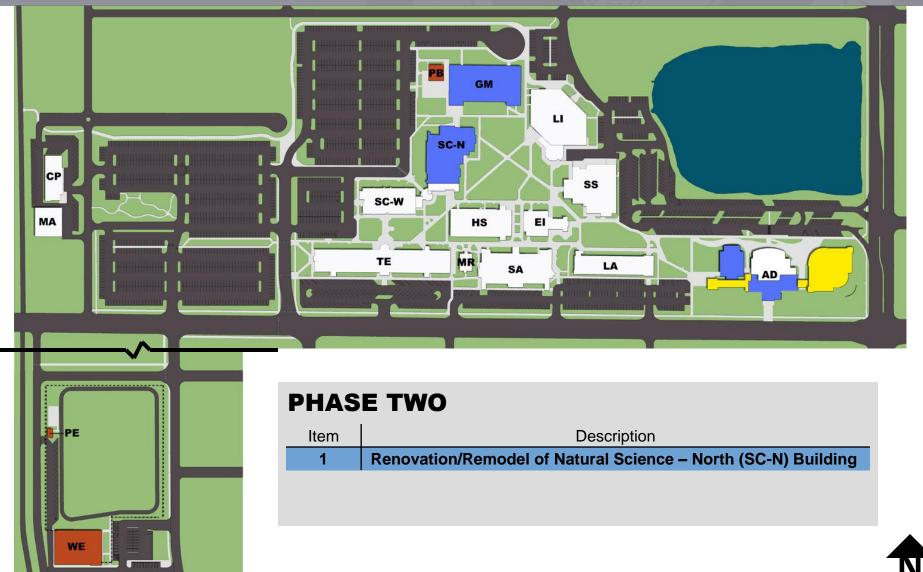


### Master Plan – Phase 1

Student Support Services Building Design Study Interior Concept View

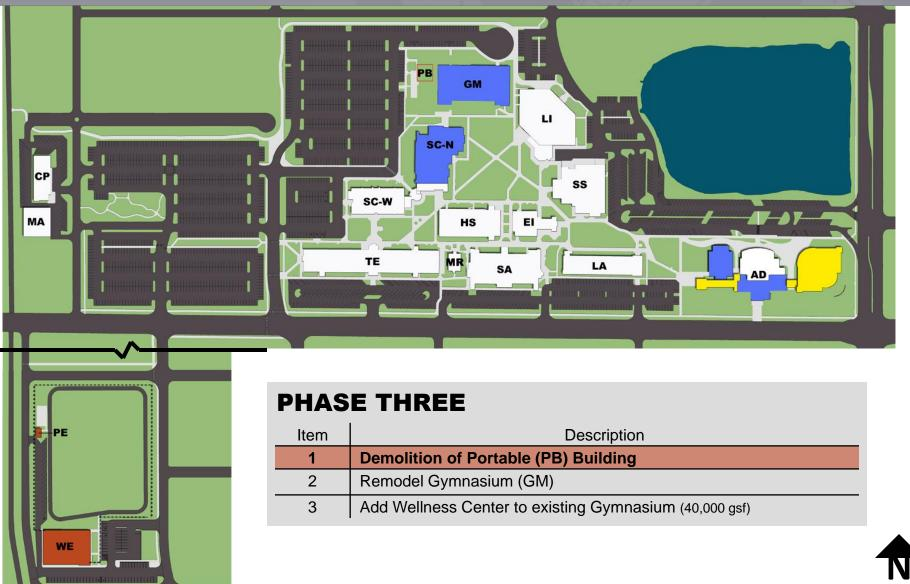


**Master Plan** 



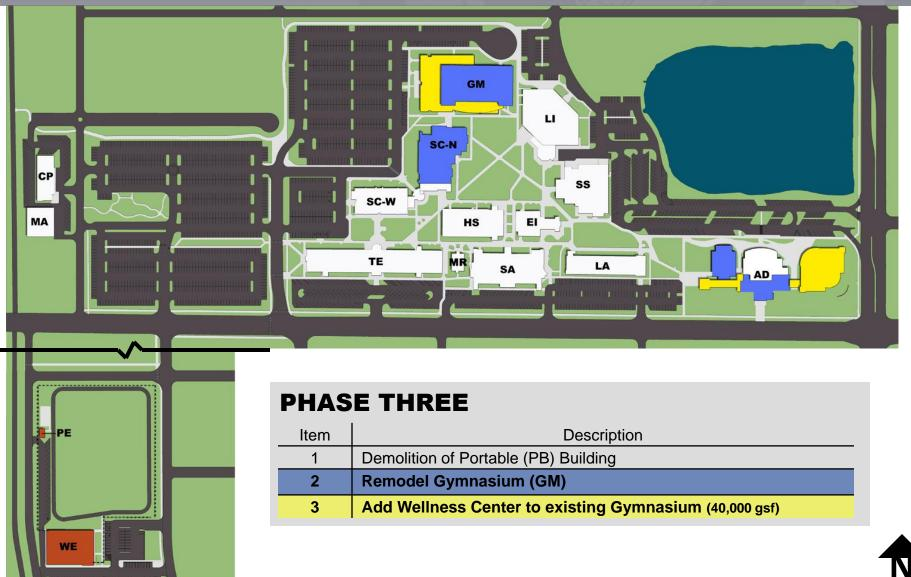
St. Petersburg College

**Master Plan** 



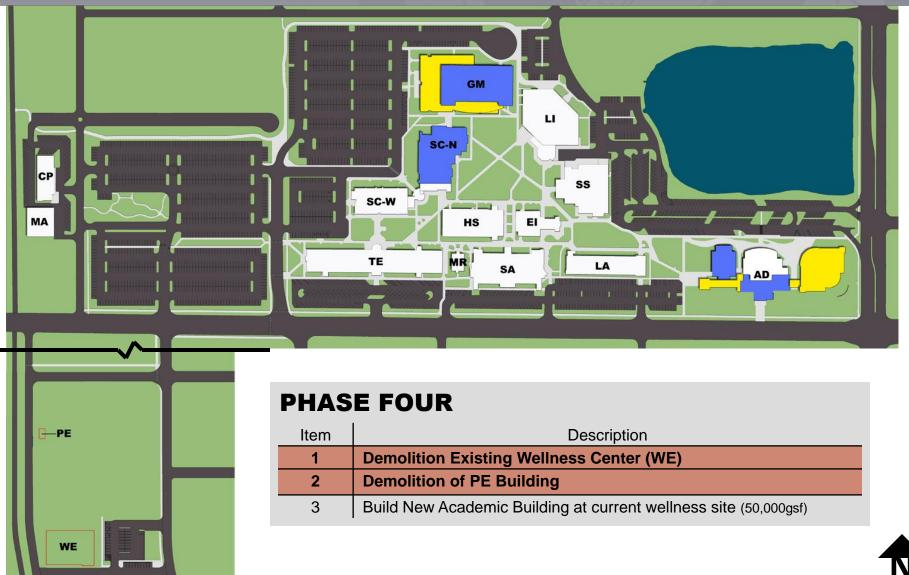
St. Petersburg College

**Master Plan** 



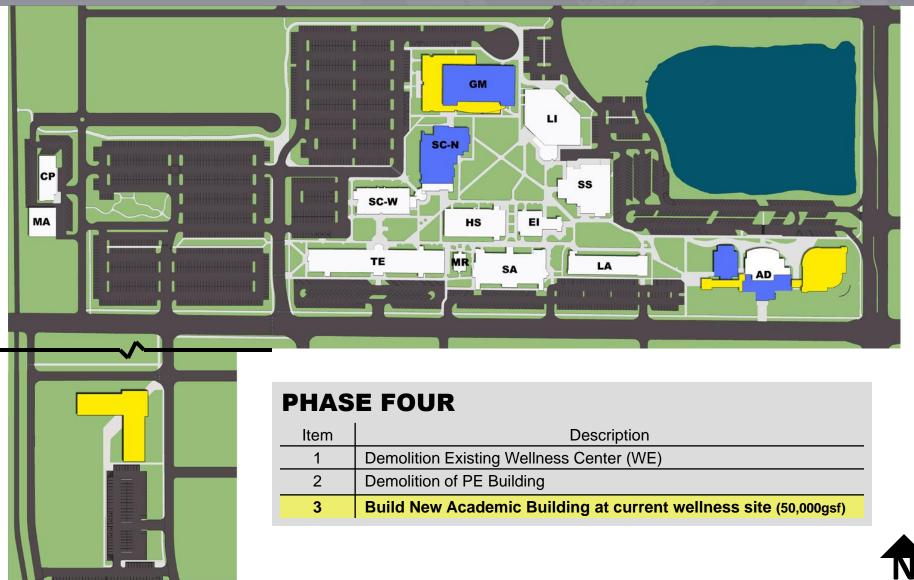
St. Petersburg College

**Master Plan** 



St. Petersburg College

**Master Plan** 



St. Petersburg College



**Square Footage Summary** 

| Total Existing Square Footage of Campus: | 476,083  |                    |
|--|----------|--------------------|
| Total Square Footage to be Demolished:   | - 54,799 |                    |
| Existing Square Footage Remaining:       |          | <b>421,284</b> gsf |

#### New Buildings to be Constructed in the Future

| Student Support Services Building               | 50,000   |                    |
|---|----------|--------------------|
| Wellness Center Addition to Existing Gymnasium  | 40,000   |                    |
| New Academic Building on Existing Wellness Site | + 50,000 |                    |
| Total   |          | <b>140,000</b> gsf |

561,284 gsf





### Master Plan 3D View





**Master Plan 3D View** 







**Material Palate** 



Student Services Building Brick Details & Painted Stucco



W. Richard Johnston Technical Building Brick Detail & Glass



Natural Science Building Blue Metal Roofs



West St. Petersburg Community Library Brick Detail & Painted Stucco



#### CANERDAY, BELFSKY & ARROYO ARCHITECTS INC.

## Collegewide Masterplanning St. Petersburg/Gibbs Campus

**Material Palate** 



Humanities Building Entry Blue Metal Roof & Contemporary Collegiate Gothic Detail



Philip Benjamin Social Arts Building Red Brick, White Stucco & Blue Metal Roof



W. Richard Johnston Technical Building Entry Red Brick & Painted Stucco



West St. Petersburg Community Library & Food Service Red Brick, Painted Stucco & Blue Metal Roof

## St. Petersburg College SPCC CANERDAY, BELFSKY & ARROYO

## Collegewide Masterplanning St. Petersburg/Gibbs Campus

### **Outdoor Student Gathering Spaces**



Students in Quad near the West St. Petersburg Community Library & Food Service



Student Studying in Quad Near the Natural Science Building



Central Quad Area Facing the Humanities Building



West St. Petersburg Community Library Entrance facing the Quad

### **Outdoor Student Gathering Spaces**



Students Gathering in between the Ethics Institute and the Humanities Building



Picnic Tables near the Natural Science Building

CANERDAY, BELFSKY & ARROYO ARCHITECTS INC.

St. Petersburg College



**Outdoor Seating near the Ethics Institute Building** 



### **Exterior Signage**



Monumental Signs located throughout the campus



Electronic Signage located at the Quad



Building Identification Sign Example at the Student Services Building



**Directional Maps located throughout the campus** 



Conclusion

- The campus is landlocked and has been built out.
- Much of the campus has been remodeled/ renovated or newly built over the past 20 years.
- There are expansion possibilities at the Gymnasium.
- The Board of Trustees has identified the Administration Building for renovation and replacement and the addition of a new Student Support Services building connected to the original Administration Building.