

#### **Table of Contents**

Introdu	ection	TRODUCTION	i
	oard of	Trustees	ii
At a Gl			iii
Overvi	ew		iv
		NELLAS COUNTY SERVICE AREA	
		y Profile	1
Pinella	s County	y High School Graduates and Projections	4
		TUDENT ENROLLMENT	
Credit Stud	<u>1ent Hist</u> 1:	Opening Fall Headcount Enrollment	5
Table	2:	History of Graduates	6
1 autc	2.	Thistory of Graduates	U
Opening Fa	all Head	count Enrollment	
Table	3:	By Division	7
Table	4:	Average Student Enrollment Load by Division	8
Table	5:	By Division and Gender	10
Table	6:	By Division and Residency for Fee Purposes	11
Table	7:	By Division and Type of Attendance	13
Table	8:	By Program of Study	14
Table	9A:	By Ethnicity	16
Table	9B:	By Division and Ethnicity	17
Table	10:	By Program of Study and Ethnicity	19
Table	11A:	, ,	20
Table	11B:	,	21
Table	12:	Average Age by Program of Study, Gender, and Type of Attendance	22
Table	13:	Average Age by Program of Study and Ethnicity	23
Table	14:	By Class Standing	24
End Fall H	eadcoun	t Enrollment	
Table	15:	By Division	25
Table	16:	By Program of Study	26
Table	17:	By Division and Gender	27
Table	18:	By Degree Program Code and Gender	28
Table	19:	By Division and Type of Attendance	31
Table	20:	By Division and Ethnicity	32
Table	21:	By Degree Program Code and Ethnicity	33
Table	22:	By Age	35
Student Re	gistratio	<u>n</u>	
Table	23:	Annual Student Semester Hours (SSH) / Equated Semester Hours (ESH) and	36
		Full-time Equivalent (FTE) Enrollment by Course Classification	
Table	24:	Annual Full-Time Equivalent (FTE) by Division Type and Semester	37
Table	25:	Annual Full-Time Equivalent (FTE) by Semester and Site (Taught)	38
Table	26:	Annual Full-Time Equivalent (FTE) by Site (Taught)	40
Table	27:	Annual Full-Time Equivalent (FTE) Enrollment by Discipline	42

## **Table of Contents**

SECTION	IV: A	CADEMICS	
Table	28:	Annual Unduplicated Headcount Enrollment – Credit and Non-Credit Students	43
Table	29:	Annual Unduplicated Headcount – Comparison of Enrollment to Completers	44
		by Gender and Ethnicity based on Program Code Categories	
Table	30:	Annual Unduplicated Headcount Enrollment by Program Code	46
Table	31:	Annual Graduates by Program	49
Table	32:	Annual Non-Credit Headcount Enrollment	52
SECTION	v: ot	JTCOMES/INDICATORS	
Table	33	College-wide Room and Space Utilization	53
Table	34:	Lower Division Students Transferring to Florida Universities	54
Table	35:	First-Time-Tested Student CLAST Passing Rates	56
Table	36:	First-Time-In-College Student Entry Level Tests Passing/Failing Rates	58
Table	37:	National and State Licensure Examination Passing Rates	59
Table	38:	Placement and Follow-up Report	60
SECTION	VI: R	ESOURCES	
<b>Facilities</b>			
Table	39:	Site Acreage and Acquisition Dates	63
Table	40:	Site Gross Square Footage and Replacement Costs	64
Human Res	sources		
Table	41:	Number of College Employees by Gender	65
Table	42:	Number of College Employees by Ethnicity	66
Table	43:	Number of Full-time College Administrators and Faculty by Highest Degree Earned	67
<u>Finance</u>			
Table	44:	Distribution of Revenue for General Current Fund – Unrestricted	68
Table	45:	SPC Revenues, Personnel Expenses, Current Expenses, and Capital Outlay	69
APPENDI	CES:		
APPE	NDIX A	A: Degree and Certificate Program Inventory	A1-A7
APPE	NDIX I	3: 2008-2009 Employers by Program	B1-B5
A PPF	NDIX (	C. Accreditation/Approval Schedule for B.S. B.A.S. A.S. and Certificates	C1-C2

## St. Petersburg College

# **Section I:** *Introduction*



St. Petersburg Junior
College was founded in
1927 as Florida's first twoyear institution of higher
education. In 2001, the
college was transformed into
a four-year institution and
named St. Petersburg College.

#### ST. PETERSBURG COLLEGE 2011-12 Fact Book INTRODUCTION

The St. Petersburg College *Fact Book*, in its 20<sup>th</sup> edition, is intended to provide descriptive and statistical information to planning and decision-making, as well as, to provide a historical perspective on the institution.

In each section, information is presented for multiple years. Topics include a brief college history, a description of the service area, and data related to the College's student body, academics, personnel, financial position, facilities, and outcomes indicators. Graphs and charts provide an at-a-glance comparative perspective.

As with any publication, this book is the result of the time and efforts of many people, both in developing the information and producing the final copy. Many thanks to all SPC staff who were involved in this publication. We hope you will find this *Fact Book* useful.

Department of Institutional Research & Effectiveness March 2012

St. Petersburg College i Fact Book 2011-12

#### SPC BOARD OF TRUSTEES

Year Appointed	Name	Service Period
1968	L. Chauncey Brown**	1968 - May 1970
1968	Arthur Libby Albers	1968 - 1969
1968	James E. Hendry**	1968 - 1975
1968	Harley W. ("Jack") Holland**	1968 - 1969
1968	E. C. Marquardt**	1968 - May 1974
1969	William W. Gilkey	July 1969 - May 1977
1969	W. Richard Johnston	July 1969 - September 1980
1970	Philip Benjamin**	July 1970 - October 1983
1974	Beatrice Lewis**	July 1974 - May 1978
1975	Reina C. Pollack	July 1975 - June 1978
1977	Joseph H. Lang	June 1977 - May 1989
1978	Paul Hatchett	June 1978 - May 1981
1979	Janice Brockus Buchanan	April 1979 - May 1987
1981	Thomas H. Gregory	May 1981 - February 1992
1981	Robert C. Young	August 1981 – June 1990
1983	J. Patrick McElroy	November 1983 - February 1990
1987	Laurel J. Chadwick	January 1988 - February 1992
1989	Stanley A. Brandimore**	May 1989 - May 1993
1990	Joseph H. Lang*	May 1990 – January 1997
1990	Mac J. Williams**	June 1990 - February 1993
1992	Pamela Jo Davis	March 1992 - May 1999
1992	Demos A. Megaloudis**	March 1992 – Sept. 1996
1993	Ann G. Hines**	May 1993 – April 1999
1993	Robert C. Young*	April 1993 – April 1999
1996	Gary Megaloudis	Nov. 1996 – May 1999
1997	Lacy R. Harwell**	February 1997 – April 1999
1999	Susan D. Jones	April 1999 – May 2006
1999	Kenneth T. Welch	May 1999 – November 2000
1999	Evelyn M. Bilirakis	June 1999 – September 2011
1999	Kenneth P. Burke	June 1999 – present (exp. 5/15)
1999	W. Richard Johnston*	April 1999 – September 2011
2001	Cecil B. Keene**	May 2001 – April 2008 (resigned)
2006	Deveron M. Gibbons	June 2006 – present (exp. 5/14)
2008	Terrence E. Brett	May 2008 – present (exp. 5/13)
2011	Robert J. Fine Jr.	September 2011 – present (exp. 5/14)
2011	Timothy O. North	September 2011 – present (exp. 5/15)

**Bold** indicates current trustees.

**BOARD ATTORNEYS:** Edward A. Turville, 1968-1983\*\*; William W. Gilkey, 1983-1991; William F. Davenport, Jr., 1991-1996; Sylvia H. Walbolt, 1996-2001; Joseph H. Lang 2001-present

**SPC** (**formerly SPJC**) **PRESIDENTS:** George M. Lynch,\*\* 1927-1935; Robert B. Reed,\*\* 1935-1944; Roland A. Wakefield,\*\* 1944-1950; Michael M. Bennett,\*\* 1950-1978; Carl M. Kuttler, Jr., 1978-2009; William D. Law, Jr., 2010-present.

Board of Trustees Website: http://www.spcollege.edu/bot/

St. Petersburg College ii Fact Book 2011-12

<sup>\*</sup>reappointment after leave; \*\*deceased

## St. Petersburg College

At a Glance							
College Profile		Staff Resources					
Campuses/Centers	12	All Employees	3,027				
College Owned Buildings	220	Faculty	1,731				
Acres of Land (Owned & Leased)	426.51	Full-time	325				
LEED Certified (Green Buildings)	2	Part-time	1,406				
Fall 2011 College Credit Students	22.70/	Enrollment (2010-11)					
Full-Time Students	32.5%	Credit Enrollment	45,333				
Average Semester Hours	12.7	Non-Credit Enrollment	18,761				
Gender	44.007	5 (2010 11)					
Male	44.9%	Program Enrollment (2010-11)					
Female	55.1%	Baccalaureate	5,571				
Race/Ethnicity		Associate in Arts	17,473				
White	67.9%	Associate in Science	7,675				
Black	11.9%	Associate in Applied Science	117				
Hispanic	8.6%	Advanced Technical Certificates	18				
Asian	4.1%	Technical Certificates	1,032				
American Indian	0.4%	Applied Technology Diploma	165				
Pacific Islander	0.1%	Vocational Certificates	367				
Multiple Races	1.1%	Undeclared	12,915				
Not Reported	6.0%						
Age		Degrees/Certificates Awarded (2010-11)					
21 & Under	50.0%	Baccalaureate	1,049				
22-25	17.4%	Associate in Arts	2,674				
26-35	20.2%	Associate in Science	942				
36 & Over	12.4%	Associate in Applied Science	8				
Not Reported	0.0%	Advanced Technical Certificates	15				
Part-Time Students	67.5%	Technical Certificates	327				
Average Semester Hours	6.4	Applied Technology Diploma	96				
Gender		Vocational Certificates	160				
Male	36.2%						
Female	63.8%	Largest Degree/Certificate Enrollments (20	<b>)10-11</b> )				
Race/Ethnicity		Baccalaureate					
White	70.9%	Nursing	970				
Black	15.3%	Management & Organizational Leadership	629				
Hispanic	3.7%	Technology Management	419				
Asian	3.3%	Health Services Administration	409				
American Indian	0.4%	Public Safety Administration	397				
Pacific Islander	0.1%	Associate in Science					
Multiple Races	0.7%	Nursing, R.N.	970				
Not Reported	5.6%	Business Administration & Management	677				
Age		Security Management & Administration	581				
21 & Under	27.2%	Veterinary Technology	383				
22-25	19.2%	Paralegal Studies	348				
26-35	27.9%	Certificates					
36 & Over	25.7%	Paramedic	163				
Not Reported	0.0%	Medical Coder	121				
·		Healthcare Informatics	76				

#### ST. PETERSBURG COLLEGE

#### Overview

Access and excellence are the hallmarks of St. Petersburg College, which was founded in 1927 as St. Petersburg Junior College, Florida's first two-year institution of higher education.

Today, the college stands as a multi-campus, four-year public institution with learning sites throughout Pinellas County, in St. Petersburg, Clearwater, Tarpon Springs, Pinellas Park, Largo and Seminole. More than 64,000 students are served annually by SPC, including students from many countries.

William D. Law Jr. became St. Petersburg College's sixth president on June 7, 2010, following the retirement of Carl M. Kuttler Jr., who served as president for 31 years.

The College added baccalaureate degrees to its educational offerings in 2002, becoming the first among Florida's 28 public community colleges to do so. The College now offers 22 bachelor's degrees, most that are in workforce areas.

The Seminole Campus, which opened in August 1998, includes the C.W. Bill Young University Partnership Center (UPC) and the Dennis L. Jones Seminole Community Library. Since 1999, the UPC has enabled students to earn baccalaureate and graduate degrees from partner institutions without leaving Pinellas County. In 2001, the UPC began offering doctoral degrees. There are now 16 partners offering 64 degrees.

In May 2009, The American Stage Theatre Company joined The Florida International Museum, The Florida Orchestra, and the box office for The Palladium Theater at the College's Downtown site, the College's downtown arts cultural center. The College also owns the Leepa-Rattner Museum of Art on the Tarpon Springs Campus.

St. Petersburg College seeks to be a creative leader and partner with students, communities, service agencies, businesses and other educational institutions to deliver enriched learning experiences and to promote economic and workforce development.

The work of its outstanding, diverse faculty and staff is enhanced by advanced technologies, online learning, international education opportunities, innovative teaching techniques, comprehensive library and other information resources, continuous institutional self-evaluation, a climate for student success and an enduring commitment to excellence.

The Board of Trustees of St. Petersburg College affirms its equal opportunity policy in accordance with the provisions of the Florida Educational Equity Act and all other relevant state and federal laws, rules and regulations. The college will not discriminate on the basis of race, color, religion, sex, age, national origin, marital status, sexual orientation, gender identity, genetic information, or against any qualified individual with disabilities in its employment practices or in the admission and treatment of students. Recognizing that sexual harassment constitutes discrimination on the basis of sex and violates this Rule, the college will not tolerate such conduct.

#### **Degrees and Programs Offered**

<u>Bachelor of Applied Science (B.A.S.) degrees</u> — B.A.S. degrees are offered in Business Management and Administration, Computer and Information Technology, Finance, Health Science, Law / Public Safety and Service, Public Safety Administration, and Veterinary Technology.

<u>Bachelor of Science (B.S.) degrees</u> — B.S. degrees are offered in Biology, Business Administration, Nursing, Education, and Law / Public Safety and Service.

<u>Upper Division Certificates</u> — Students with a bachelor's degree or higher can further enhance their skills and knowledge with post-baccalaureate certificates in several fields including Educator Preparation, Gangs Enforcement Management, Paralegal Studies, Project Management, and Veterinary Practice Management.

<u>Associate in Arts (A.A.) degrees</u> — Students can choose from more than 200 majors that transfer to virtually any accredited university world-wide. An A.A. degree from SPC, by law, grants admission as a junior to one of the Florida's 11 public universities.

<u>Associate in Science (A.S.) degrees</u> — Students gain skills for careers in as little as two years. A.S. degrees enable students to enter the workforce immediately after graduation and allow those already in fields to upgrade their job skills. A.S. degrees in some fields grant students admission to other private and public universities.

<u>Associate in Applied Science (A.A.S.) degrees</u> — Students gain skills for careers in as little as two years. A.A.S. degrees enable students to enter the workforce after graduation and allow those already in fields to upgrade their job skills.

<u>Technical Certificates (C.T.)</u> — Students can prepare for new professions or enhance existing job skills, in less time than an Associate in Science degree. In some cases, students can complete a C.T. within a year.

<u>Advanced Technical Certificates (A.T.C.)</u> —Advanced Technical Certificates are offered in different areas of Health Science, and can be awarded to students who already have a degree and are seeking advanced training.

<u>Applied Technology Diploma (A.T.D.)</u> — An Applied Technology Diploma is a part of an Associate in Science degree (A.S.) or an Associate in Applied Science degree (A.A.S.), but are fewer than 60 credit hours. An Applied Technology Diploma program may consist of either vocational or college credit and can lead to employment in specific occupations.

St. Petersburg College v Fact Book 2011-12

#### 2011-12 - A Year of Achievement

- Spenser Reed was selected the outstanding community college graduate in Florida and one of 20 recognized nationally by USA Today. He is now a pre-med student at Cornell University with plans to research autoimmune disease and holistic medicine.
- The new Michael and Evelyn Bilirakis Building, a 40,000 square-foot structure on the Tarpon Springs Campus that houses the Bilirakis College of Education, was dedicated in April 2011. The Bilirakises were honored for their longtime support of the college and roles in bringing bachelor's degrees in education to the college in 2002.
- Steve Meier, a retired faculty member, was recognized with a Lifetime Achievement Award for his 32 years of services and leadership as an advisor in Phi Theta Kappa Honor Society's Eta Nu Chapter at the St. Petersburg/Gibbs Campus.
- SPC's Institute for Strategic Policy Solutions began operations under the direction of its new executive director, David Klement, in spring 2011. The institute continues to carry out a number of missions, all of which are tied to improving public policy and preparing students for careers in the public sector.
- NASA Astronaut Nicole Stott, a member of NASA's Discovery Space Shuttle crew, landed at the Kennedy Space Center in March 2011 after a 13-day mission to the International Space Station. It was the last mission for Discovery, which has been in service since 1984. Stott was SPC's commencement speaker in spring 2010, and also was named Alumna of the Year at that time.
- For the seventh consecutive year, the St. Petersburg Collegiate High School at the St. Petersburg/Gibbs Campus received an "A" rating from the state of Florida. It ranked as the eighth best high school in the state and No. 1 in Pinellas County.
- The Palladium at St. Petersburg College was recognized for having the *Best Summer Jazz* by Tampa Bay Metro Magazine.
- The College received \$1.25 million in federal grant funding from the Department of Labor through the Tampa Bay H-1B Technical Skills Training programs to help workers in the health care field.
- A record number of graduates (1,020) attended the College's spring 2011 graduation ceremony on May 7, 2011 at Tropicana Field. Associate and bachelor's program graduates received degrees, as did graduates of St. Petersburg Collegiate High School.
- The Board of Trustees approved \$400,000 to hire additional full-time faculty for the 2011-12 academic year, the first phase in a two-year plan to "re-establish the hiring of faculty as the most important of our budgetary priorities," according to President Bill Law.
- SPC disbursed \$80 million in financial aid to the 19,619 students for the fall 2011 term, the largest such disbursement in the college's history. Financial aid money came from federal, state, and college sources.
- Beginning spring enrollment was 32,732 unduplicated, credit-seeking students.
- The new state-of-the-art veterinary Technology Center opened for fall 2011 classes.
- SPC was ranked as one of the Top 50 veteran-friendly colleges in the nation by the *Military Times Edge*.
- The College of Nursing was reaccredited by the Commission on Collegiate Nursing Education for its RN to BSN program.
- The Paralegal Studies Program was granted re-approval for seven years by the American Bar Association House Delegates. In addition to an Associate of Science degree, a four-year program, and post-baccalaureate certificate were added, making SPC's paralegal program the only one in the state to offer three approved programs.

## **Section II:**

## Pinellas County Service Area



St. Petersburg College is dedicated to serving more than 900,000 residents of Pinellas County and contributing to their educational advancement, employment, and economic well-being.

## Florida County Profile **Pinellas County**

#### **IDENTIFICATION**

County: Pinellas
County Seat: Clearwater

Nearest Metropolitan Area: Tampa-St. Petersburg-Clearwater

#### POPULATION

POPULATION						
		County Population <sup>1</sup>				
2000			921.482			
		Gender				
	Male		438 959			
	1 chiaic	Race/Ethnicity	102,525			
	White		791 111			
	mspame	Age	42,700			
	0.17	Agt	177 533			
			· · · · · · · · · · · · · · · · · · ·			
			······································			
2011			· · · · · · · · · · · · · · · · · · ·			
2011	•••••	Gender	920,320			
	Molo	Genuer	112 662			
			· · · · · · · · · · · · · · · · · · ·			
	remaie	D /F/J	447,003			
	XX 71	Race/Ethnicity	707.045			
	Hispanic		/0,804			
	0.45	Age	1.00 #2.0			
			,			
	65 & Over		198,765			
		1				
		Population Projections <sup>1</sup>				
2016	•••••	••••••	915,810			
		Gender				
	Female		475,295			
		Race/Ethnicity				
	White		679,567			
	Black		97,169			
	Hispanic		82,808			
		Age				
	0-17	-	165,988			
	18-64		531,049			
	65 & Over		218,773			
		EMPLOYMENT				
		County Employment by Industry (2010) <sup>2</sup>				
Labor	Force	County Employment by Industry (2010)	117 183			
Emple			200 562			

Continued on Next Page

 Employed
 390,562

 Unemployment Rate
 11.7%

#### Florida County Profile

# Pinellas County Continued

#### **EMPLOYMENT**

County Employment by Industry (2010) <sup>2</sup>	
Construction	17.559
Manufacturing	
Wholesale Trade	
Retail Trade	
Transportation and Warehousing	
Finance/Insurance/Real Estate.	
Services Services	
Agriculture and Mining	
Public Administration.	
ruone Administration	20,301
Average Wage in Industries	
(2-Digit SOC Occupational Code)(2010) <sup>3</sup>	¢ 100 540
Management (11-0000))	
Business & Financial Operations (13-0000)	
Computer & Mathematical (15-0000)	
Architecture & Engineering (17-0000)	
Life, Physical & Social Science (19-0000)	
Community & Social Services (21-0000)	
Legal (23-0000)	\$ 85,300
Education, Training & Library (25-0000)	\$ 49,230
Arts, Design, Entertainment, Sports & Media (27-0000)	\$ 47,420
Healthcare Practitioners & Technical (29-0000)	\$ 71,800
Healthcare Support (31-0000)	\$ 26,660
Protective Services (33-0000)	\$ 40,500
Food Preparation & Serving (35-0000)	
Building/Grounds/ Cleaning/Maintenance (37-0000)	
Personal Care & Service (39-0000)	\$ 24,220
Sales & Related (41-0000)	
Office & Administrative Support (43-0000)	
Farming, Fishing & Forestry (45-0000)	
Construction & Extraction (47-0000)	
Installation, Maintenance & Repair (49-0000)	
Production (51-0000)	
Transportation & Material Moving (53-0000)	
11	<u>20,</u> 2 .0
Major Private Sector Employers <sup>4</sup>	
(Number of Pinellas County Employees)	
Fidelity Information Services	4.000
Home Shopping Network	
Nielsen Media Research	
Raymond James Financial	
Tech Data Corporation	
Special Data Processing	
Jabil Circuit Incorporated	1 700
Western Reserve Life Insurance	
Ceridian Benefits Services Incorporated	
Franklin Templeton Investments	1,200

#### Florida County Profile

## **Pinellas County**

#### Continued

# PER CAPITA INCOME¹ (2001) \$ 32,663 (2002) \$ 33,392 (2003) \$ 34,920 (2004) \$ 37,230 (2005) \$ 39,601 (2006) \$ 42,177 (2007) \$ 43,462 (2008) \$ 44,185 (2009) \$ 42,855

#### STATE AND LOCAL TAXATION<sup>5</sup>

#### County

County	
Ad Valorem Millage Rates (2010):	
Government	4.8730
School	8.3400
Total	13.2130
Ad Valorem Tax Exemption Available	Yes
Retail Sales Tax (Local Option)	1.0%
Utility Service Tax	N/A
State	
Corporate	5.5%
Intangible	None
Personal Income	
Retail Sales	6.0%

#### EDUCATION6

K-12 EDUCATION								
<u>Schools</u>	<u>Number</u>	<b>Teachers</b>	<b>Enrollments</b>					
Elementary	74	3,047	46,207					
Secondary	38	3,078	58,232					
Other schools*	28	1,221	11,882					
Total	140	7,346	116,321					

<sup>\*</sup>Other Schools include Exceptional Centers (5), Secondary (1), Charters (12), Virtual School (1), Adult Learning Center (1), Technical Education (2), Adult Education Centers (2), Community Schools (3), and Adult Vocational Education Center (1). Teachers and students are not classified.

#### POSTSECONDARY EDUCATION (Within Pinellas County)

#### Colleges/Universities

Clearwater Christian College, Eckerd College, Everest University, Schiller International University, Stetson Law School, St. Petersburg College, University of Phoenix, University of South Florida

#### University Partnership Center at St. Petersburg College

Barry University, Case Western Reserve University, Cleveland State University, Eckerd College, Embry-Riddle Aeronautical University, Florida Gulf Coast University, Florida Institute of Technology, Florida International University, Florida State University, National University of Health Sciences (Fall 2009), Saint Leo University, St. Petersburg College, University of Florida, University of South Florida

#### Vocational / Technical Schools:

Pinellas Technical Education Center Florida Institute of Technology

#### Other Schools:

St. Petersburg Theological Seminary

Compiled by Pinellas County Department of Economic Development (www.siliconbay.org)

#### Sources:

- 1 Nielsen 2011
- 2 Florida Research and Economic Database
- 3 U.S. Department of Labor, Bureau of Labor Statistics
- 4 InfoUSA
- 5 Pinellas County Tax Collector, Diane Nelson
- Florida Department of Education, Florida School Indicators Report

#### PINELLAS COUNTY HIGH SCHOOL GRADUATES AND PROJECTIONS

<b>Year</b>	<u>Actual Graduates</u>
1981-1982	5,670
1982-1983	5,206
1983-1984	5,114
1984-1985	5,046
1985-1986	4,827
1986-1987	5,050
1987-1988	5,506
1988-1989	5,436
1989-1990	5,050
1990-1991	4,932
1991-1992	4,836
1992-1993	4,764
1993-1994	4,728
1994-1995	4,557
1995-1996	4,311
1996-1997	4,550
1997-1998	4,525
1998-1999	4,311
1999-2000	4,809
2000-2001	4,824
2001-2002	5,159
2002-2003	5,570
2003-2004	5,444
2004-2005	5,384
2005-2006	5,451
2006-2007	5,862
2007-2008	6,200
2008-2009	6,523
2009-2010	6,312
<u>Year</u>	<b>Projected Graduates</b>
2010-2011	6,114
2011-2012	5,812

<u>Year</u>	<b>Projected Graduates</b>
2010-2011	6,114
2011-2012	5,812
2012-2013	5,710
2013-2014	5,554
2014-2015	5,519
2015-2016	5,481

Department of Institutional Research and Effectiveness Source: Division of Community Colleges, CCTCMIS Revised: 07/5/11

# **Section III:**

Student Enrollment



St. Petersburg College enrolls students who are diverse by gender, age, ethnicity, economic accomplishment, educational background, and aspiration.

TABLE 1
OPENING FALL HEADCOUNT ENROLLMENT
CREDIT STUDENTS

		Percent			Percent			Percent			Percent
Fall	Number	Increase	Fall	Number	Increase	Fall	Number	Increase	Fall	Number	Increase
1927-1928	87		1949-1950	479	20.35%	1971-1972	9,978	1.66%	1993-1994	20,482	-1.50%
1928-1929	186	113.79%	1950-1951	451	-5.85%	1972-1973	9,398	-5.81%	1994-1995	19,662	-4.00%
1929-1930	155	-16.67%	1951-1952	397	-11.97%	1973-1974	9,759	3.84%	1995-1996	19,207	-2.31%
1930-1931	173	11.61%	1952-1953	431	8.56%	1974-1975	10,675	9.39%	1996-1997	17,535	-8.71%
1931-1932	185	6.94%	1953-1954	510	18.33%	1975-1976	12,546	17.53%	1997-1998	17,575	0.23%
1932-1933	211	14.05%	1954-1955	750	47.06%	1976-1977	12,953	3.24%	1998-1999	17,137	-2.49%
1933-1934	285	35.07%	1955-1956	1,579	110.53%	1977-1978	13,288	2.59%	1999-2000	16,933	-1.19%
1934-1935	353	23.86%	1956-1957	2,112	33.76%	1978-1979	14,445	8.71%	2000-2001	17,061	0.76%
1935-1936	368	4.25%	1957-1958	2,372	12.31%	1979-1980	14,499	0.37%	2001-2002	18,156	6.42%
1936-1937	323	-12.23%	1958-1959	2,740	15.51%	1980-1981	15,430	6.42%	2002-2003*	20,015	10.24%
1937-1938	341	5.57%	1959-1960	3,324	21.31%	1981-1982	16,106	4.38%	2003-2004	21,815	8.99%
1938-1939	335	-1.76%	1960-1961	3,599	8.27%	1982-1983	16,358	1.56%	2004-2005	24,258	11.20%
1939-1940	389	16.12%	1961-1962	4,188	16.37%	1983-1984	16,617	1.58%	2005-2006	24,778	2.14%
1940-1941	385	-1.03%	1962-1963	5,021	19.89%	1984-1985	15,865	-4.53%	2006-2007	25,316	2.17%
1941-1942	317	-17.66%	1963-1964	5,320	5.95%	1985-1986	16,064	1.25%	2007-2008	26,165	3.35%
1942-1943	159	-49.84%	1964-1965	6,239	17.27%	1986-1987	16,213	0.93%	2008-2009	27,076	3.48%
1943-1944	98	-38.36%	1965-1966	8,187	31.22%	1987-1988	16,599	2.38%	2009-2010	29,560	9.17%
1944-1945	137	39.80%	1966-1967	8,699	6.25%	1988-1989	17,919	7.95%	2010-2011	32,429	9.71%
1945-1946	185	35.04%	1967-1968	9,072	4.29%	1989-1990	18,019	0.56%	2011-2012	33,480	3.24%
1946-1947	452	144.32%	1968-1969	9,537	5.13%	1990-1991	18,719	3.88%			
1947-1948	460	1.77%	1969-1970	9,509	-0.29%	1991-1992	19,271	2.95%			
1948-1949	398	-13.48%	1970-1971	9,815	3.22%	1992-1993	20,793	7.90%			

Note: Students with an unknown home campus are excluded.

Department of Institutional Research and Effectiveness

Source: Student Database

<sup>\*</sup>Beginning Fall 2002, college total includes upper division students.

TABLE 2 HISTORY OF GRADUATES

Reporting		Percent									
Year	Number	Increase									
1928-29*	50		1949-50	88	3.5%	1970-71	1,991	8.4%	1991-92	2,720	1.6%
1929-30*	43	-14.0%	1950-51	86	-2.3%	1971-72	1,943	-2.4%	1992-93	2,568	-5.6%
1930-31*	38	-11.6%	1951-52	88	2.3%	1972-73	1,740	-10.4%	1993-94	2,596	1.1%
1931-32*	62	63.2%	1952-53	88	0.0%	1973-74	1,840	5.7%	1994-95	2,612	0.6%
1932-33*	49	-21.0%	1953-54	98	11.4%	1974-75	1,953	6.1%	1995-96	2,715	3.9%
1933-34*	73	49.0%	1954-55	90	-8.2%	1975-76	1,917	-1.8%	1996-97	2,437	-10.2%
1934-35*	64	-12.3%	1955-56	142	57.8%	1976-77	2,042	6.5%	1997-98	2,733	12.1%
1935-36*	81	26.6%	1956-57	161	13.4%	1977-78	2,009	-1.6%	1998-99	2,817	3.1%
1936-37*	91	12.3%	1957-58	221	37.3%	1978-79	2,080	3.5%	1999-00	2,949	4.7%
1937-38*	111	22.0%	1958-59	187	-15.4%	1979-80	2,065	-0.7%	2000-01	3,021	2.4%
1938-39*	101	-9.0%	1959-60	220	17.6%	1980-81	2,107	2.0%	2001-02	3,065	1.5%
1939-40*	111	9.9%	1960-61	259	17.7%	1981-82	2,579	22.4%	2002-03	3,226	5.3%
1940-41*	123	10.8%	1961-62	313	20.8%	1982-83	2,243	-13.0%	2003-04**	3,416	5.9%
1941-42*	84	-31.7%	1962-63	437	39.6%	1983-84	2,448	9.1%	2004-05	3,444	0.8%
1942-43*	17	-79.8%	1963-64	476	8.9%	1984-85	2,251	-8.0%	2005-06	3,745	8.7%
1943-44*	25	47.1%	1964-65	597	25.4%	1985-86	1,992	-11.5%	2006-07	3,924	4.8%
1944-45*	29	16.0%	1965-66	791	32.5%	1986-87	2,100	5.4%	2007-08	4,045	3.1%
1945-46	44	51.7%	1966-67	979	23.8%	1987-88	2,244	6.9%	2008-09	4,295	6.2%
1946-47	53	20.5%	1967-68	1,257	28.4%	1988-89	2,284	1.8%	2009-10	4,753	10.7%
1947-48	108	103.8%	1968-69	1,590	26.5%	1989-90	2,336	2.3%	2010-11	5,271	10.9%
1948-49	85	-21.3%	1969-70	1,836	15.5%	1990-91	2,678	14.6%			

<sup>\*</sup>Diplomas were awarded graduates thru 1944-1945 school year. After 1944-1945 Associates in Arts degrees were awarded.

Department of Institutional Research and Effectiveness

Source: Student Database (AA-1A report)

Revised: 9/26/11

<sup>\*\*</sup>Beginning 2003-2004, the college total includes upper division graduates.

TABLE 3 OPENING FALL HEADCOUNT ENROLLMENT BY DIVISION

CREDIT STUDENTS

	200	7	200	8	200	9	201	0	201	1*
LOWER DIVISION BY HOME CAMPUS	#	%	#	%	#	%	#	%	#	%
Allstate									63	0.2%
Clearwater	6536	27.3%	6564	27.1%	6745	25.9%	7125	25.2%	7121	24.7%
Downtown/Midtown									404	1.4%
Health Education									294	1.0%
St. Petersburg/Gibbs	9838	41.0%	9448	38.9%	10035	38.6%	11155	39.5%	10683	37.1%
Seminole	3307	13.8%	3678	15.2%	4329	16.6%	4908	17.4%	5182	18.0%
Tarpon Springs	4304	17.9%	4576	18.9%	4898	18.8%	5070	17.9%	5032	17.5%
TOTAL LOWER DIVISION	23985		24266		26007		28258		28779	
UPPER DIVISION BY PROGRAM										
Banking	44	2.0%	83	3.0%	84	2.4%	61	1.5%	51	6.7%
Biology							127	3.0%	213	28.0%
Business Administration					21	0.6%	167	4.0%	325	42.7%
Dental Hygiene	138	6.3%	161	5.7%	144	4.1%	119	2.9%	108	14.2%
Education	558	25.6%	616	21.9%	619	17.4%	636	15.2%	602	<b>79.0%</b>
Health Services Administration			105	3.7%	260	7.3%	408	9.8%	536	70.3%
International Business	207	9.5%	219	7.8%	217	6.1%	163	3.9%	124	16.3%
Management & Organizational Leadership			187	6.7%	451	12.7%	480	11.5%	539	<b>70.7%</b>
Nursing	386	17.7%	442	15.7%	502	14.1%	623	14.9%	762	100.0%
Orthotics & Prosthetics	44	2.0%	41	1.5%	47	1.3%	54	1.3%	54	7.1%
Paralegal Studies	94	4.3%	104	3.7%	154	4.3%	195	4.7%	222	29.1%
Public Policy and Administration							1	0.0%	52	6.8%
Public Safety Administration	140	6.4%	165	5.9%	236	6.6%	258	6.2%	322	42.3%
Sustainability Management					44	1.2%	126	3.0%	138	18.1%
Technology Management	397	18.2%	350	12.5%	310	8.7%	318	7.6%	330	43.3%
Veterinary Technology	92	4.2%	121	4.3%	127	3.6%	121	2.9%	131	17.2%
EPI/Impact	41	1.9%	44	1.6%	47	1.3%	95	2.3%	46	6.0%
Non-Degree Seeking	39	1.8%	172	6.1%	290	8.2%	219	5.3%	146	19.2%
TOTAL UPPER DIVISION	2180		2810		3553		4171		4701	
COLLEGE TOTAL	26165		27076		29560		32429		33480	

Note: Students with an unknown home campus are excluded.

Department of Institutional Research and Effectiveness

<sup>\*</sup>Additional Home Campus designations were added in 2011.

# TABLE 4 OPENING FALL AVERAGE STUDENT ENROLLMENT LOAD BY DIVISION CREDIT STUDENTS

LOWER DIVISION BY HOME CAM	PUS	2007	2008	2009	2010	2011*
Allstate	Student Semester Hrs					530
	Student Headcount					63
	Avg Student Loads					8.4
Clearwater	Student Semester Hrs	55089	56098	57261	59955	59739
	Student Headcount	6536	6564	6745	7125	7121
5.01	Avg Student Loads	8.4	8.5	8.5	8.4	8.4
Downtown/Midtown	Student Semester Hrs					3476
	Student Headcount					404
TI 14 F1 - 4	Avg Student Loads					8.6
Health Education	Student Semester Hrs					2400
	Student Headcount					294
Ct. Determine /Cit.Le	Avg Student Loads	01520	70576	0.4.42.0	02062	8.2
St. Petersburg/Gibbs	Student Semester Hrs	81529	78576	84438	92863	87836
	Student Headcount	9838	9448	10035	11155	10683
Seminole	Avg Student Loads Student Semester Hrs	<b>8.3</b> 27978	<b>8.3</b> 31716	<b>8.4</b> 38082	<b>8.3</b> 42043	<b>8.2</b> 44075
Seminore	Student Headcount	3307	3678	4329	42043	5182
		8.5	8.6	<b>8.8</b>	8.6	8.5
Tarpon Springs	Avg Student Loads Student Semester Hrs	38021	41250	44272	45341	<b>6.5</b> 44117
rarpon springs	Student Headcount	4304	41230	4898	5070	5032
	Avg Student Loads	8.8	9.0	9.0	8.9	8.8
TOTAL LOWER DIVISION	Student Semester Hrs	202617	207640	224053	240202	242173
TOTAL LOWER DIVISION	Student Headcount	23985	24266	26007	28258	28779
	Avg Student Loads	<b>8.4</b>	8.6	8.6	8.5	8.4
LIBBER DUUGION BU BROCK AN	Avg Student Loads	0.4	0.0	0.0	0.5	0.4
UPPER DIVISION BY PROGRAM	C4 14 C II	421	927	757	575	422
Banking	Student Semester Hrs	421	837	757	575	432
	Student Headcount	44	83	84	61	51
Dialaga	Avg Student Loads	9.6	10.1	9.0	9.4	8.5
Biology	Student Headaunt				1168 127	1973 213
	Student Headcount				9.2	9.3
Dusings Administration	Avg Student Loads			191	1639	<b>9.3</b> 3107
Business Administration	Student Semester Hrs Student Headcount			21	1639	325
	Avg Student Loads			9.1	9.8	9.6
Dental Hygiene	Student Semester Hrs	1085	1194	9.1 864	726	701
Dental Hygiene	Student Headcount	138	161	144	119	108
	Avg Student Loads	7.9	7.4	6.0	6.1	<b>6.5</b>
Education	Student Semester Hrs	6584	6780	6616	6714	6323
Education	Student Headcount	558	616	619	636	602
	Avg Student Loads	11.8	11.0	10.7	10.6	10.5
Health Services Administration	Student Semester Hrs	11.0	978	2412	3776	4851
Treater Services / terrimistration	Student Headcount		105	260	408	536
	Avg Student Loads		9.3	9.3	9.3	9.1
International Business	Student Semester Hrs	2161	2138	2203	1541	1151
	Student Headcount	207	219	217	163	124
	Avg Student Loads	10.4	9.8	10.2	9.5	9.3
Management & Organizational Leadershi			1809	4492	4623	4784
	Student Headcount		187	451	480	539
	Avg Student Loads		9.7	10.0	9.6	8.9
Nursing	Student Semester Hrs	3118	3558	4099	4690	5899
	Student Headcount	386	442	502	623	762
	Avg Student Loads	8.1	8.0	8.2	7.5	7.7
Orthotics & Prosthetics	Student Semester Hrs	664	586	697	783	783
	Student Headcount	44	41	47	54	54
	Avg Student Loads	15.1	14.3	14.8	14.5	14.5

Continued on Next Page

# TABLE 4 Continued OPENING FALL AVERAGE STUDENT ENROLLMENT LOAD BY DIVISION CREDIT STUDENTS

UPPER DIVISION BY PROGRAM		2007	2008	2009	2010	2011
Paralegal Studies	Student Semester Hrs	716	901	1232	1541	1718
-	Student Headcount	94	104	154	195	222
	Avg Student Loads	7.6	<b>8.7</b>	8.0	7.9	7.7
Public Policy Administration	Student Semester Hrs				12	532
•	Student Headcount				1	52
	Avg Student Loads				12	10.2
Public Safety Administration	Student Semester Hrs	1141	1310	2054	2343	2767
•	Student Headcount	140	165	236	258	322
	Avg Student Loads	8.2	7.9	<b>8.7</b>	9.1	8.6
Sustainability Management	Student Semester Hrs			445	1258	1327
	Student Headcount			44	126	138
	Avg Student Loads			10.1	10.0	9.6
Technology Management	Student Semester Hrs	3208	2933	2641	2852	2955
	Student Headcount	397	350	310	318	330
	Avg Student Loads	8.1	8.4	8.5	9.0	9.0
Veterinary Technology	Student Semester Hrs	555	767	739	743	820
	Student Headcount	92	121	127	121	131
	Avg Student Loads	6.0	6.3	5.8	6.1	6.3
EPI/Impact	Student Semester Hrs	403	427	354	809	388
-	Student Headcount	41	44	47	95	46
	Avg Student Loads	9.8	9.7	7.5	8.5	8.4
Non-Degree Seeking	Student Semester Hrs	161	730	1201	874	550
	Student Headcount	39	172	290	219	146
	Avg Student Loads	4.1	4.2	4.1	4.0	3.8
TOTAL UPPER DIVISION	Student Semester Hrs	20217	24948	30997	36667	41061
	Student Headcount	2180	2810	3553	4171	4701
	Avg Student Loads	9.3	8.9	8.7	8.8	8.7
COLLEGE TOTAL	Student Semester Hrs	222834	232588	255050	276869	283234
	Student Headcount	26165	27076	29560	32429	33480
	Avg Student Loads	8.5	8.6	8.6	8.5	8.5

Note: Students with an unknown home campus are excluded.

Department of Institutional Research and Effectiveness

Source: Student Database

<sup>\*</sup>Additional Home Campus designations were added in 2011.

#### TABLE 5 OPENING FALL HEADCOUNT ENROLLMENT BY DIVISION AND GENDER

CREDIT STUDENTS

		200	)7	200	)8	200	)9	20	10	201	1*
LOWER DIVISION BY HOME CAMP	US	#	%	#	%	#	%	#	%	#	%
Allstate	Male									27	43.5%
	Female									35	56.5%
Clearwater	Male	2526	39.1%	2656	41.1%	2753	41.7%	2888	41.6%	2979	42.7%
	Female	3930	60.9%	3800	58.9%	3849	58.3%	4056	58.4%	3993	57.3%
Downtown/Midtown	Male									174	43.4%
	Female									227	56.6%
Health Education	Male									90	30.6%
	Female									204	69.4%
St. Petersburg/Gibbs	Male	3500	36.0%	3431	36.8%	3731	38.1%	4090	37.8%	4042	38.9%
St. 1 Ctc150da1g G1005	Female	6228	64.0%	5895	63.2%	6074	61.9%	6732	62.2%	6348	61.1%
Seminole	Male	1202	39.8%	1490	42.6%	1747	41.9%	1959	41.8%	2062	41.2%
Semmore	Female	1819	60.2%	2005	57.4%	2419	58.1%	2728	58.2%	2938	58.8%
Tarpon Springs	Male	1594	38.9%	1742	39.7%	1957	41.7%	2019	42.0%	2061	42.6%
Tarpon Springs	Female	2508	61.1%	2642	60.3%	2740	58.3%	2783	58.0%	2782	57.4%
TOTAL LOWER DIVISION	Male	8822	37.9%	9319	39.4%	10188	40.3%	10956	40.2%	11435	40.9%
TOTAL LOWER DIVISION		14485									
	Female	14463	62.1%	14342	60.6%	15082	59.7%	16299	59.8%	16527	59.1%
UPPER DIVISION BY PROGRAM											
Banking	Male	13	29.5%	30	36.6%	31	36.9%	27	44.3%	21	41.2%
•	Female	31	70.5%	52	63.4%	53	63.1%	34	55.7%	30	58.8%
Biology	Male							40	32.0%	70	34.0%
	Female							85	68.0%	136	66.0%
Business Administration	Male					8	38.1%	66	39.5%	127	39.7%
2401140011411111014411011	Female					13	61.9%	101	60.5%	193	60.3%
Dental Hygiene	Male	1	0.8%	4	2.6%	3	2.3%	3	2.6%	4	3.9%
Bontai Tiygione	Female	131	99.2%	149	97.4%	130	97.7%	111	97.4%	98	96.1%
Education	Male	71	12.7%	87	14.2%	96	15.7%	99	15.8%	97	16.3%
Education	Female	487	87.3%	526	85.8%	514	84.3%	528	84.2%	498	83.7%
Health Services Administration	Male	407	07.5 /0	17	16.2%	28	10.9%	59	14.7%	92	17.6%
Health Services Administration	Female			88	83.8%	230	89.1%	342	85.3%	432	82.4%
International Duainess		75	26.20/								
International Business	Male	75 122	36.2%	82	37.8%	90	42.3%	63	40.4%	37	31.9%
M	Female	132	63.8%	135	62.2%	123	57.7%	93	59.6%	79	68.1%
Management & Organizational Leadership				74	39.6%	163	36.7%	175	37.1%	188	35.3%
N	Female	40	10 (0/	113	60.4%	281	63.3%	297	62.9%	344	64.7%
Nursing	Male	48	12.6%	60	13.8%	62	12.7%	83	13.6%	84	11.2%
	Female	332	87.4%	375	86.2%	426	87.3%	529	86.4%	663	88.8%
Orthotics & Prosthetics	Male	22	51.2%	21	52.5%	30	65.2%	33	63.5%	36	67.9%
	Female	21	48.8%	19	47.5%	16	34.8%	19	36.5%	17	32.1%
Paralegal Studies	Male	14	14.9%	17	16.5%	28	18.4%	37	19.4%	35	16.2%
	Female	80	85.1%	86	83.5%	124	81.6%	154	80.6%	181	83.8%
Public Policy and Administration	Male							1	100.0%	22	43.1%
	Female							0	0.0%	29	56.9%
Public Safety Administration	Male	79	56.8%	103	62.8%	146	62.7%	136	54.6%	193	61.3%
	Female	60	43.2%	61	37.2%	87	37.3%	113	45.4%	122	38.7%
Sustainability Management	Male					21	48.8%	62	50.8%	71	53.4%
	Female					22	51.2%	60	49.2%	62	46.6%
Technology Management	Male	245	62.2%	215	62.3%	213	69.4%	222	71.2%	229	70.7%
<b>6.</b>	Female	149	37.8%	130	37.7%	94	30.6%	90	28.8%	95	29.3%
Veterinary Technology	Male	4	4.3%	4	3.3%	5	4.0%	4	3.4%	5	3.9%
5 65	Female	88	95.7%	116	96.7%	121	96.0%	115	96.6%	124	96.1%
EPI/Impact	Male	5	12.8%	12	28.6%	13	28.9%	22	24.2%	11	25.6%
	Female	34	87.2%	30	71.4%	32	71.1%	69	75.8%	32	74.4%
Non-Degree Seeking	Male	18	46.2%	49	29.7%	61	21.8%	40	19.2%	40	27.2%
	Female	21	53.8%	116	70.3%	219	78.2%	168	80.8%	107	72.8%
TOTAL UPPER DIVISION	Male	595	27.5%	775	28.0%	998	28.7%	1172	28.7%	1362	29.6%
10 III OI LER DI ( IDIO)	Female	1566	72.5%	1996	72.0%	2485	71.3%	2908	71.3%	3242	70.4%
	2 0111010	1500	. = . 5 / 0	1770	. = . 0 / 0	2403	, 1.0 /0	2700	, 1.0 /0	J474	/ U.T /U
COLLEGE TOTAL	Male	9417	37.0%	10094	38.2%	11186	38.9%	12128	38.7%	12797	39.3%
COLLEGE TOTAL	Female	16051	63.0%	16338	61.8%	17567	61.1%	19207	61.3%	19769	60.7%
	remaie	10051	05.0 /0	10330	01.0 /0	1/30/	01.1 /0	1920/	U1.J /0	19/09	00.7 /0

Note: Students with an unknown home campus are excluded.

Department of Institutional Research and Effectiveness Source: Student Database Revised: 11/1/11

<sup>\*</sup>Additional Home Campus designations were added in 2011.

## TABLE 6 OPENING FALL HEADCOUNT ENROLLMENT BY DIVISION AND RESIDENCY FOR FEE PURPOSES\*

CREDIT STUDENTS 2007 2008 2009 2010 2011\*\* LOWER DIVISION BY HOME CAMPUS % % # # Allstate In-State 59 93 7% Out-of-state 4 6.3% Clearwater In-State 6195 94.8% 6319 96.3% 6475 96.0% 6830 95.9% 6835 96.0% 339 295 Out-of-state 5.2% 245 3.7% 270 4.0% 4.1% 286 4.0% Downtown/Midtown In-State 380 94.1% 5.9% Out-of-state 24 **Health Education** In-State 277 94.2% Out-of-state 17 5.8% St. Petersburg/Gibbs 9236 93.9% 9043 95.7% 9621 95.9% 10724 10354 96.9% In-State 96.1% Out-of-state 601 405 4.3% 414 4.1% 431 3.9% 329 6.1% 3.1% Seminole In-State 3070 92.9% 3553 96.6% 4194 96.9% 4766 97.1% 5031 97.1% Out-of-state 235 7.1% 125 3.4% 135 3.1% 142 2.9% 151 2.9% **Tarpon Springs** In-State 4184 97.3% 4491 98.1% 4817 98.3% 4981 98.2% 4950 98.4% Out-of-state 117 2.7% 85 1.9% 81 1.7% 89 1.8% 82 1.6% LOWER DIVISION TOTAL In-State 22685 94.6% 23406 96.5% 25107 96.5% 27301 96.6% 27886 96.9% Out-of-state 1292 5.4% 860 3.5% 900 3.5% 957 3.4% 893 3.1% UPPER DIVISION BY PROGRAM Banking 96.4% 96.4% 58 43 97.7% 80 81 95.1% 50 98.0% In-State Out-of-State 1 2.3% 3 3.6% 3 3.6% 3 4.9% 1 2.0% **Biology** 97.2% In-State 126 99.2% 207 Out-of-State 0.8% 2.8% 1 6 **Business Administration** In-State 21 100.0% 163 97.6% 319 98.2% Out-of-State 0 0.0% 4 2.4% 6 1.8% **Dental Hygiene** In-State 111 80.4% 131 81.4% 116 80.6% 96 80.7% 93 86.1% Out-of-State 19.6% 18.6% 19.4% 23 15 13.9% 27 30 28 19.3% Education In-State 554 99.3% 614 99.7% 612 98.9% 631 99.2% 598 99.3% Out-of-State 4 0.3% 0.7% 2 1.1% 0.8% 4 0.7% 5 **Health Services Administration** 98.9% 102 97.1% 260 100.0% 407 99.8% 530 In-State Out-of-State 3 2.9% 0 0.0% 1 0.2% 6 1.1% **International Business** 183 88.4% 197 90.0% 196 90.3% 153 93.9% 113 91.1% In-State Out-of-State 24 11.6% 22 10.0% 21 9.7% 10 6.1% 11 8.9% Management & Organizational Leadership 184 98.4% 442 98.0% 474 98.8% 532 98.7% In-State Out-of-State 3 1.6% 9 2.0% 6 1.3% 7 1.3% Nursing In-State 383 432 97.7% 491 97.8% 98.9% 98.6% 99.2% 751 616 Out-of-State 3 0.8% 10 2.3% 11 2.2% 1.1% 11 1.4% **Orthotics & Prosthetics** 40 90.9% 92.7% 93.6% 83.3% 40 74 1% In-State 38 44 45 Out-of-State 4 3 7.3% 3 6.4% 9 16.7% 14 25.9% 9.1% **Paralegal Studies** 92 98.7% 193 In-State 97.9% 102 98.1% 152 99.0% 219 98.6% Out-of-State 2 1.3% 2 2.1% 1.9% 1.0% 3 1.4% **Public Policy Administration** 100.0% In-State 51 98.1% Out-of-State 0 0.0% 1 1.9% **Public Safety Administration** In-State 140 100.0% 165 100.0% 232 98.3% 255 98.8% 320 99.4% Out-of-State 0 0.0% 0.0% 4 1.7% 3 1.2% 2 0.6% Sustainability Management In-State 44 100.0% 124 98.4% 136 98.6% Out-of-State 0 0.0% 2 1.6% 2 1.4% **Technology Management** In-State 390 98.2% 344 98.3% 301 97.1% 314 98.7% 325 98.5% Out-of-State 9 2.9% 5 1.8% 1.7% 4 1.3% 1.5% 6 Veterinary Technology In-State 60 65.2% 66 54.5% 63 49.6% 53 43.8% 57 43.5% Out-of-State 68 32 34.8% 55 45.5% 64 50.4% 56.2% 74 56.5%

Continued on Next Page

# TABLE 6 Continued OPENING FALL HEADCOUNT ENROLLMENT BY DIVISION AND RESIDENCY FOR FEE PURPOSES\* CREDIT STUDENTS

	200	7	200	8	200	9	201	0	2011	**
UPPER DIVISION BY PROGRAM	#	%	#	%	#	%	#	%	#	%
EPI/Impact										
In-State	38	92.7%	42	95.5%	45	95.7%	92	96.8%	45	97.8%
Out-of-State	3	7.3%	2	4.5%	2	4.3%	3	3.2%	1	2.2%
Non-Degree Seeking										
In-State	39	100.0%	164	95.3%	281	96.9%	214	97.7%	142	97.3%
Out-of-State	0	0.0%	8	4.7%	9	3.1%	5	2.3%	4	2.7%
UPPER DIVISION TOTAL										
In-State	2073	95.1%	2477	94.4%	3381	95.2%	4015	96.3%	4528	96.3%
Out-of-State	107	4.9%	146	5.6%	172	4.8%	156	3.7%	173	3.7%
COLLEGE TOTAL										
In-State	24758	94.7%	25883	96.3%	28488	96.4%	31316	96.6%	32414	96.8%
Out-of-State	1399	5.3%	1006	3.7%	1072	3.6%	1113	3.4%	1066	3.2%
COLLEGE INTERNATIONAL STUDENTS										
In-State	98	29.0%	117	28.9%	50	14.7%	25	8.9%	63	26.1%
Out-of-State	240	71.0%	288	71.1%	291	85.3%	255	91.1%	178	73.9%

Note: Students with an unknown home campus are excluded.

Department of Institutional Research and Effectiveness Source: Student Database Revised: 11/1/11

<sup>\*</sup>In-state includes dual enrolled students who are not required to pay fees.

<sup>\*\*</sup>Additional Home Campus designations were added in 2011.

# TABLE 7 OPENING FALL HEADCOUNT ENROLLMENT BY DIVISION AND TYPE OF ATTENDANCE CREDIT STUDENTS

LOWER DIVISION BY HOME CAMPUS 2007 2008 2009 2010 2011\* % % % % % # # # # # Full-time 17 27.0% Allstate Part-time 46 73.0% Full-time 2108 32.3% 2137 32.6% 2194 32.5% 2308 32.4% 2288 Clearwater 32.1% Part-time 4428 67.7% 4427 67.4% 4551 67.5% 4817 67.6% 4833 67.9% Downtown/Midtown Full-time 133 32.9% 271 67.1% Part-time Health Education Full-time 91 31.0% Part-time 203 69.0% St. Petersburg/Gibbs 2979 30.3% 2882 30.5% 3085 30.7% 3347 30.0% 3169 29.7% Full-time Part-time 6859 69.7% 6566 69.5% 6950 69.3% 7808 70.0% 7514 70.3% 33.8% Full-time 1112 33.6% 1247 33.9% 1553 35.9% 1660 1788 34.5% Seminole 2195 66.4% 66.1% 2776 64.1% 3248 66.2% 3394 65.5% Part-time 2431 Tarpon Springs Full-time 1554 36.1% 1722 37.6% 1860 38.0% 1881 37.1% 1789 35.6% 2750 63.9% 2854 62.4% 3038 62.0% 3189 62.9% 3243 64.4% Part-time LOWER DIVISION TOTAL Full-time 7753 32.3% 7988 32.9% 8692 33.4% 9196 32.5% 9275 32.2% 19062 Part-time 16232 67.7% 16278 67.1% 17315 66.6% 67.5% 19504 67.8% UPPER DIVISION BY PROGRAM 19 43.2% 42 44.3% 35.3% Banking Full-time 50.6% 35 41.7% 27 18 Part-time 25 56.8% 41 49.4% 49 58.3% 34 55.7% 33 64.7% Biology Full-time 47 37.0% 79 37.1% 63.0% Part-time 80 134 62.9% **Business Administration** 7 33.3% 89 53.3% 165 50.8% Full-time Part-time 14 66.7% 78 46.7% 160 49.2% Dental Hygiene 9 6.5% 5.0% 4 2 1.9% Full-time 8 2.8% 4 3.4% 129 Part-time 93.5% 153 95.0% 140 97.2% 115 96.6% 106 98.1% Education Full-time 376 67.4% 374 60.7% 352 56.9% 362 56.9% 338 56.1% 182 32.6% 242 39.3% 267 43.1% 274 43.1% 264 43.9% Part-time Health Services Administration Full-time 35 33.3% 85 32.7% 148 36.3% 205 38.2% 70 66.7% 175 67.3% 63.7% 61.8% Part-time 260 331 International Business Full-time 110 53.1% 103 47.0% 101 46.5% 76 46.6% 61 49.2% 87 53.4% 63 50.8% Part-time 97 46.9% 116 53.0% 116 53.5% 40.1% 42.8% 48.1% 230 47.9% Management & Organizational Leadership Full-time 80 217 216 107 57.2% 234 51.9% 250 52.1% 323 59.9% Part-time Full-time 29 7.5% 38 8.6% 50 10.0% 54 8.7% 73 9.6% Nursing 357 404 452 90.0% 91.3% 689 90.4% Part-time 92.5% 91.4% 569 Orthotics & Prosthetics Full-time 42 95.5% 39 95.1% 46 97.9% 49 90.7% 49 90.7% Part-time 2 4.5% 2 4.9% 2.1% 5 9.3% 5 9.3% 24.3% 19 32 30.8% 41 47 24.1% 54 Paralegal Studies 20.2% 26.6% Full-time 75 79.8% 72 69.2% 73.4% 148 75.9% 168 75.7% Part-time 113 Public Policy Administration 100.0% 50.0% Full-time 26 0 0.0% 26 50.0% Part-time 33.9% 40.3% Public Safety Administration Full-time 42 30.0% 38 23.0% 80 104 121 37.6% Part-time 98 70.0% 127 77.0% 156 66.1% 154 59.7% 201 62.4% 50.8% 23 52.3% 46.4% Sustainability Management 64 64 Full-time Part-time 21 47.7% 62 49.2% 74 53.6% Technology Management Full-time 115 29.0% 106 30.3% 85 27.4% 124 39.0% 130 39.4% Part-time 282 71.0% 244 69.7% 225 72.6% 194 61.0% 200 60.6% 13.2% 12.4% Veterinary Technology Full-time 7 7.6% 16 14 11.0% 15 15 11.5% 106 85 92.4% 105 86.8% 113 89.0% 87.6% 116 88.5% Part-time EPI/Impact Full-time 3 7.3% 9.1% 2.1% 2 2.1% 2 4.3% 4 1 38 40 90.9% 46 97.9% 93 97.9% 44 95.7% Part-time 92.7% Non-Degree Seeking 2.6% 0.0% 7 2.4% 2 0.9% 2 1.4% Full-time 0 38 97.4% 172 100.0% 97.6% 217 99.1% 144 Part-time 283 98.6% UPPER DIVISION TOTAL 915 Full-time 772 35.4% 32.6% 1148 32.3% 1445 34.6% 1620 34.5% 1408 3081 64.6% 1895 67.4% 2405 67.7% 2726 65.4% 65.5% Part-time COLLEGE TOTAL 8525 8903 32.9% 9840 33.3% 10641 32.8% 10895 32.5% Full-time 32.6% Part-time 17640 67.4% 18173 67.1% 19720 66.7% 21788 67.2% 22585 67.5%

Note: Students with an unknown home campus are excluded.

Department of Institutional Research and Effectiveness

<sup>\*</sup>Additional Home Campus designations were added in 2011.

# TABLE 8 OPENING FALL HEADCOUNT ENROLLMENT BY PROGRAM OF STUDY CREDIT STUDENTS

	2007	2008*	2009	2010	2011**
ALLSTATE A.A. Degree					5
Workforce Education					<b>7.1%</b> 42 <b>60.0%</b>
Baccalaureate Degree					5 7.1%
EPI/Impact					0.0%
Undeclared					18 <b>25.7%</b>
CLEARWATER					23.7 /0
A.A. Degree	3769	3532	3379	3588	3685
Workforce Education	<b>52.5%</b> 1924	<b>48.2%</b> 1765	<b>43.8%</b> 1982	<b>43.7%</b> 2336	<b>44.4%</b> 2425
Baccalaureate Degree	<b>26.8%</b> 620	<b>24.1%</b> 713	<b>25.7%</b> 841	<b>28.5%</b> 977	<b>29.2%</b> 1118
EPI/Impact	<b>8.6%</b> 13	<b>9.7%</b> 13	<b>10.9%</b> 18	11.9% 33	13.5% 18
Undeclared	<b>0.2%</b> 850 <b>11.8%</b>	<b>0.2%</b> 1307 <b>17.8%</b>	<b>0.2%</b> 1486 <b>19.3%</b>	<b>0.4%</b> 1273 <b>15.5%</b>	<b>0.2%</b> 1045 <b>12.6%</b>
DOWNTOWN/MIDTOWN A.A. Degree	11.8%	17.8%	19.5%	15.5%	230
Workforce Education					<b>54.9%</b> 122
Baccalaureate Degree					<b>29.1%</b> 13
EPI/Impact					3.1% 0 0.0%
Undeclared					54 12.9%
HEALTH EDUCATION A.A. Degree					29
Workforce Education					9.0% 236
Baccalaureate Degree					<b>72.8%</b> 30
EPI/Impact					9.3%
Undeclared					<b>0.0%</b> 29 <b>9.0%</b>
ST. PETERSBURG/GIBBS					9.0%
A.A. Degree	5205	4504	4476	4911	4846
Workforce Education	<b>48.4%</b> 3502	<b>42.3%</b> 3209	<b>38.9%</b> 3685	<b>38.1%</b> 4622	<b>38.4%</b> 4643
Baccalaureate Degree	<b>32.6%</b> 880	<b>30.1%</b> 1111	<b>32.0%</b> 1331	<b>35.8%</b> 1594	<b>36.8%</b> 1860
EPI/Impact	<b>8.2%</b> 12	10.4% 22	11.6% 20	<b>12.4%</b> 35	<b>14.8%</b>
Undeclared	<b>0.1%</b> 1152 <b>10.7%</b>	<b>0.2%</b> 1813 <b>17.0%</b>	<b>0.2%</b> 2003 <b>17.4%</b>	<b>0.3%</b> 1739 <b>13.5%</b>	<b>0.1%</b> 1247 <b>9.9%</b>
		,	× - • -		ed on Next Page

Continued on Next Page

## TABLE 8 Continued OPENING FALL HEADCOUNT ENROLLMENT BY PROGRAM OF STUDY

CREDIT STUDENTS

	2007	2008*	2009	2010	2011**
SEMINOLE					
A.A. Degree	1918	1961	2158	2460	2750
•	55.1%	49.4%	44.9%	44.4%	46.0%
Workforce Education	1139	1036	1387	1724	1812
	32.7%	26.1%	28.9%	31.1%	30.3%
Baccalaureate Degree	167	265	431	591	757
•	4.8%	6.7%	9.0%	10.7%	12.7%
EPI/Impact	2	2	1	8	2
•	0.1%	0.1%	0.0%	0.1%	0.0%
Undeclared	257	702	829	757	654
	7.4%	17.7%	17.2%	13.7%	10.9%
TARPON SPRINGS					
A.A. Degree	2792	2690	2759	2859	2861
•	58.7%	52.5%	49.9%	49.5%	49.4%
Workforce Education	1126	1046	1212	1421	1501
	23.7%	20.4%	21.9%	24.6%	25.9%
Baccalaureate Degree	433	505	583	650	726
C	9.1%	9.9%	10.5%	11.2%	12.5%
EPI/Impact	14	7	8	19	12
•	0.3%	0.1%	0.1%	0.3%	0.2%
Undeclared	390	873	971	832	691
	8.2%	17.0%	17.5%	14.4%	11.9%
COLLEGE TOTAL					
A.A. Degree	13684	12687	12772	13818	14406
•	52.3%	46.9%	43.2%	42.6%	43.0%
Workforce Education	7691	7056	8266	10103	10781
	29.4%	26.1%	28.0%	31.2%	32.2%
Baccalaureate Degree	2100	2594	3186	3812	4509
C	8.0%	9.6%	10.8%	11.8%	13.5%
EPI/Impact	41	44	47	95	46
•	0.2%	0.2%	0.2%	0.3%	0.1%
Undeclared	2649	4695	5289	4601	3738
	10.1%	17.3%	17.9%	14.2%	11.2%

Note: Students with an unknown home campus are excluded.

Department of Institutional Research and Effectiveness

Source: Student Database

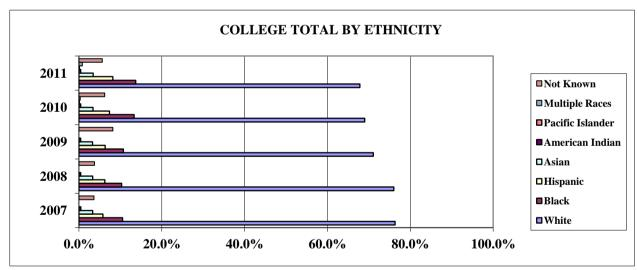
<sup>\*</sup>Beginning December 2007, students who did not meet all admission requirements were placed in a Pending/Non-Degree program code. These students are included in Undeclared instead of their intended program.

<sup>\*\*</sup>Additional Home Campus designations were added in 2011.

#### TABLE 9A OPENING FALL HEADCOUNT ENROLLMENT BY ETHNICITY

CREDIT STUDENTS

_	2007	2008	2009	2010*	2011
White	19969	20582	21013	22369	22701
	<b>76.3%</b>	<b>76.0%</b>	<b>71.1%</b>	<b>69.0%</b>	<b>67.8%</b>
Black	2754	2790	3175	4314	4585
	<b>10.5%</b>	<b>10.3%</b>	<b>10.7%</b>	<b>13.3%</b>	<b>13.7%</b>
Hispanic	1511	1685	1866	2388	2736
	<b>5.8%</b>	<b>6.2%</b>	<b>6.3%</b>	<b>7.4%</b>	<b>8.2%</b>
Asian	863	899	970	1103	1148
	<b>3.3%</b>	<b>3.3%</b>	<b>3.3%</b>	<b>3.4%</b>	<b>3.4%</b>
American Indian	121	107	119	133	134
	<b>0.5%</b>	<b>0.4%</b>	<b>0.4%</b>	<b>0.4%</b>	<b>0.4%</b>
Pacific Islander				19 <b>0.1%</b>	38 <b>0.1%</b>
Multi-Racial				93 <b>0.3%</b>	270 <b>0.8%</b>
Not Reported	947	1013	2417	2010	1868
	<b>3.6%</b>	<b>3.7%</b>	<b>8.2%</b>	<b>6.2%</b>	<b>5.6%</b>



Note: Students with an unknown home campus are excluded.

Department of Institutional Research and Effectiveness

Source: Student Database

<sup>\*</sup>Additional race categories were added in 2010.

## TABLE 9B OPENING FALL HEADCOUNT ENROLLMENT BY DIVISION AND ETHNICITY

CREDIT STUDENTS Fall 2011\*

					American	<b>Pacific</b>	Multi-	Not	
	White	Black	Hispanic	Asian	Indian	Islander	Racial	Reported	Total
LOWER DIVISION BY HOME CAMPUS			_					_	
Allstate	66.7%	19.0%	11.1%	1.6%	0.0%	0.0%	1.6%	0.0%	63
Clearwater	67.6%	10.4%	10.0%	3.8%	0.4%	0.1%	1.0%	6.7%	7121
Downtown/Midtown	46.8%	36.4%	10.4%	1.0%	0.5%	0.0%	2.0%	3.0%	404
Health Education	63.9%	9.2%	12.6%	3.7%	1.4%	0.0%	2.0%	7.1%	294
St Petersburg/Gibbs	57.5%	24.4%	7.6%	4.4%	0.5%	0.2%	0.9%	4.7%	10683
Seminole	74.9%	6.3%	7.1%	2.5%	0.3%	0.1%	0.7%	8.2%	5182
Tarpon Springs	80.1%	3.1%	8.5%	2.3%	0.4%	0.1%	0.9%	4.5%	5032
Lower Division Total	19288	4012	2403	1007	118	33	262	1656	28779
Percent of Lower Division	67.0%	13.9%	8.3%	3.5%	0.4%	0.1%	0.9%	5.8%	
UPPER DIVISION BY PROGRAM									
Banking	62.7%	15.7%	9.8%	9.8%	0.0%	0.0%	0.0%	2.0%	51
Biology	77.0%	9.4%	2.3%	4.7%	0.0%	0.0%	0.0%	6.6%	213
Business Administration	74.2%	10.5%	6.8%	4.6%	0.3%	0.3%	0.0%	3.4%	325
Dental Hygiene	54.6%	11.1%	19.4%	2.8%	0.0%	0.9%	0.0%	11.1%	108
Education	82.2%	7.1%	6.1%	1.7%	0.2%	0.0%	0.0%	2.7%	602
Health Services Administration	65.5%	20.7%	8.2%	2.2%	0.0%	0.2%	0.0%	3.2%	536
International Business	61.3%	7.3%	11.3%	12.1%	0.8%	0.0%	0.8%	6.5%	124
Management & Organizational Leadership	73.1%	14.8%	6.1%	1.7%	0.0%	0.0%	0.4%	3.9%	539
Nursing	68.6%	14.7%	7.3%	4.9%	0.4%	0.1%	0.0%	3.9%	762
Orthotics & Prosthetics	74.1%	3.7%	9.3%	9.3%	0.0%	0.0%	0.0%	3.7%	54
Paralegal Studies	77.0%	10.8%	8.1%	0.0%	0.0%	0.0%	0.5%	3.6%	222
Public Policy Administration	59.6%	25.0%	7.7%	1.9%	1.9%	0.0%	0.0%	3.8%	52
Public Safety Administration	71.4%	17.1%	5.0%	0.9%	0.3%	0.0%	0.3%	5.0%	322
Sustainability Management	79.0%	2.2%	7.2%	1.4%	2.2%	0.0%	0.0%	8.0%	138
Technology Management	70.6%	11.5%	8.2%	2.7%	0.6%	0.0%	0.0%	6.4%	330
Veterinary Technology	87.8%	0.0%	4.6%	1.5%	2.3%	0.0%	0.0%	3.8%	131
EPI/Impact	84.8%	0.0%	2.2%	0.0%	0.0%	2.2%	0.0%	10.9%	46
Non-Degree Seeking	75.3%	6.2%	6.2%	2.1%	0.0%	0.0%	2.1%	8.2%	146
Upper Division Total	3413	573	333	141	16	5	8	212	4701
Percent of Upper Division	72.6%	12.2%	7.1%	3.0%	0.3%	0.1%	0.2%	4.5%	
COLLEGE TOTAL	22701	4585	2736	1148	134	38	270	1868	33480
Percent of College Total	67.8%	13.7%	8.2%	3.4%	0.4%	0.1%	0.8%	5.6%	

Note: Students with an unknown home campus are excluded.

Department of Institutional Research and Effectiveness

Source: Student Database

<sup>\*</sup>Additional Home Campus designations were added in 2011.

#### TABLE 10 OPENING FALL HEADCOUNT ENROLLMENT BY PROGRAM OF STUDY AND ETHNICITY CREDIT STUDENTS

_	2007	2008	2009	2010*	2011
WHITE - Total Number	19969	20582	21013	22369	22701
A.A. Degree	53.2%	47.9%	42.8%	42.5%	42.5%
Workforce Education	27.8%	24.4%	27.2%	29.5%	30.8%
Baccalaureate Degree	8.2%	9.8%	11.5%	12.7%	14.4%
EPI\Impact	0.2%	0.2%	0.2%	0.3%	0.2%
Undeclared	10.5%	17.8%	18.3%	14.9%	12.1%
BLACK - Total Number	2754	2790	3175	4314	4585
A.A. Degree	48.4%	43.4%	41.2%	38.9%	40.0%
Workforce Education	38.8%	37.8%	38.7%	42.6%	42.5%
Baccalaureate Degree	7.4%	9.2%	11.5%	10.6%	12.3%
EPI\Impact	0.0%	0.0%	0.0%	0.0%	0.0%
Undeclared	5.4%	9.5%	8.5%	7.9%	5.2%
HISPANIC - Total Number	1511	1685	1866	2388	2736
A.A. Degree	48.9%	43.9%	43.2%	44.4%	45.6%
Workforce Education	30.9%	26.5%	28.3%	30.4%	31.0%
Baccalaureate Degree	9.1%	10.6%	10.5%	9.8%	11.8%
EPI\Impact	0.0%	0.1%	0.0%	0.2%	0.0%
Undeclared	11.1%	18.8%	18.1%	15.2%	11.6%
ASIAN - Total Number	863	899	970	1103	1148
A.A. Degree	51.3%	44.7%	42.3%	42.7%	45.6%
Workforce Education	26.7%	25.7%	26.6%	28.8%	27.4%
Baccalaureate Degree	7.3%	6.5%	8.9%	10.2%	12.0%
EPI\Impact	0.0%	0.1%	0.1%	0.1%	0.0%
Undeclared	14.7%	23.0%	22.2%	18.1%	14.9%
AMERICAN INDIAN - Total Number	121	107	119	133	134
A.A. Degree	49.6%	38.3%	42.0%	41.4%	41.0%
Workforce Education	31.4%	29.9%	24.4%	32.3%	35.1%
Baccalaureate Degree	8.3%	13.1%	8.4%	5.3%	11.9%
EPI\Impact	0.0%	0.0%	0.0%	0.0%	0.0%
Undeclared	10.7%	18.7%	25.2%	21.1%	11.9%
PACIFIC ISLANDER - Total Number				19	38
A.A. Degree				52.6%	47.4%
Workforce Education				36.8%	34.2%
Baccalaureate Degree				0.0%	10.5%
EPI\Impact				5.3%	2.6%
Undeclared				5.3%	5.3%
<b>MULTIPLE RACES - Total Number</b>				93	270
A.A. Degree				65.6%	63.3%
Workforce Education				17.2%	25.6%
Baccalaureate Degree				0.0%	1.9%
EPI\Impact				1.1%	0.0%
Undeclared				16.1%	9.3%
NOT REPORTED - Total Number	947	1013	2417	2010	1868
A.A. Degree	51.4%	43.4%	50.1%	48.3%	48.8%
Workforce Education	34.5%	27.0%	20.6%	27.5%	28.9%
Baccalaureate Degree	4.5%	6.4%	4.7%	7.5%	10.4%
EPI\Impact	0.1%	0.4%	0.1%	0.6%	0.3%
Undeclared	9.4%	22.7%	24.5%	16.2%	11.6%

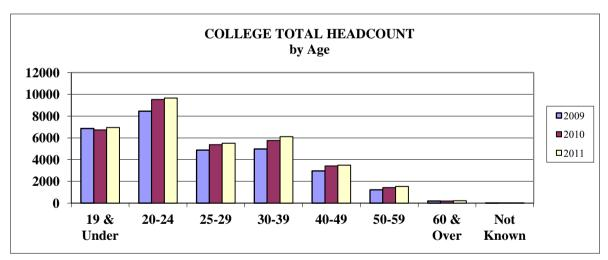
Note: Students with an unknown home campus are excluded.

Department of Institutional Research and Effectiveness

<sup>\*</sup>Additional race categories were added in 2010.

**TABLE 11A** OPENING FALL HEADCOUNT ENROLLMENT BY AGE CREDIT STUDENTS

	2007	2008	2009	2010	2011
19 & UNDER	6364	6612	6868	6730	6953
	24.3%	24.4%	23.2%	20.8%	20.8%
20 - 24	7698	8030	8451	9535	9671
	29.4%	29.7%	28.6%	29.4%	28.9%
25 - 29	3866	4162	4877	5379	5510
	14.8%	15.4%	16.5%	16.6%	16.5%
30 - 39	4301	4403	4981	5763	6106
	16.4%	16.3%	16.9%	17.8%	18.2%
40 - 49	2562	2637	2958	3411	3487
	9.8%	9.7%	10.0%	10.5%	10.4%
50 - 59	971	1057	1224	1421	1532
	3.7%	3.9%	4.1%	4.4%	4.6%
60 & OVER	164	163	190	184	214
	0.6%	0.6%	0.6%	0.6%	0.6%
NOT REPORTED	239	12	11	6	7
	0.9%	0.0%	0.0%	0.0%	0.0%
AVERAGE AGE	27.9	27.8	28.0	28.4	28.5



Note: Students with an unknown home campus are excluded.

Department of Institutional Research and Effectiveness

#### **TABLE 11B** OPENING FALL HEADCOUNT ENROLLMENT BY DIVISION AND AGE

### CREDIT STUDENTS

Fall 2011	

			Fall 201	I *						
	19						60	Not		
	&						&	Reporte		Average
	Under	20 - 24	25 - 29	30 - 39	40 - 49	50 - 59	Over	d	Total	Age
LOWER DIVISION BY HOME CAMPUS	Chuci	20 - 24	23 - 29	30 - 39	40 - 42	30 - 39	Ovci	u	Total	Age
Allstate	7	13	15	14	11	2	1	0	63	31.3
Alistate	•						_		03	31.3
Cl	11.1%	20.6%	23.8%	22.2%	17.5%	3.2%	1.6%	0.0%	7101	27.6
Clearwater	1795	2046	1140	1179	605	300	55	1	7121	27.6
	25.2%	28.7%	16.0%	16.6%	8.5%	4.2%	0.8%	0.0%		
Downtown/Midtown	117	124	54	64	30	14	1	0	404	26.6
	29.0%	30.7%	13.4%	15.8%	7.4%	3.5%	0.2%	0.0%		
Health Education	43	64	53	75	43	13	3	0	294	30.9
	14.6%	21.8%	18.0%	25.5%	14.6%	4.4%	1.0%	0.0%		
St Petersburg/Gibbs	1987	3226	1792	1996	1093	504	81	4	10683	28.7
8	18.6%	30.2%	16.8%	18.7%	10.2%	4.7%	0.8%	0.0%		
Seminole	1465	1556	731	809	410	182	29	0	5182	26.8
Schillote	28.3%	30.0%	14.1%	15.6%	7.9%	3.5%	0.6%	0.0%	3102	20.0
Toman Carings	1519	1797	630	566	349	152	17	2	5032	25.6
Tarpon Springs									3032	25.0
T 70111 77 (1	30.2%	35.7%	12.5%	11.2%	6.9%	3.0%	0.3%	0.0%	•	a= =
Lower Division Total	6933	8826	4415	4703	2541	1167	187	7	28779	<b>27.</b> 5
UPPER DIVISION BY PROGRAM										
	0	7	16	17	8	2	1	0	51	33.8
Banking							_	*	31	33.0
D: 1	0.0%	13.7%	31.4%	33.3%	15.7%	3.9%	2.0%	0.0%	212	20.0
Biology	5	82	56	51	15	4	0	0	213	28.8
	2.3%	38.5%	26.3%	23.9%	7.0%	1.9%	0.0%	0.0%		
Business Administration	1	87	104	73	45	15	0	0	325	31.5
	0.3%	26.8%	32.0%	22.5%	13.8%	4.6%	0.0%	0.0%		
Dental Hygiene	0	9	19	39	34	7	0	0	108	36.4
, .	0.0%	8.3%	17.6%	36.1%	31.5%	6.5%	0.0%	0.0%		
Education	5	189	119	149	108	30	2	0	602	32.2
	0.8%	31.4%	19.8%	24.8%	17.9%	5.0%	0.3%	0.0%	002	02.2
Health Services Administration	2	84	125	157	120	48	0.570	0.070	536	35.1
Health Services Auministration		-	_			-		o .	330	33.1
I. (* 1D *	0.4%	15.7%	23.3%	29.3%	22.4%	9.0%	0.0%	0.0%	104	20.0
International Business	0	26	48	34	13	2	1	0	124	30.8
	0.0%	21.0%	38.7%	27.4%	10.5%	1.6%	0.8%	0.0%		
Management & Organizational Leadership	3	99	145	154	105	30	3	0	539	33.5
	0.6%	18.4%	26.9%	28.6%	19.5%	5.6%	0.6%	0.0%		
Nursing	0	58	152	290	188	69	5	0	762	36.8
	0.0%	7.6%	19.9%	38.1%	24.7%	9.1%	0.7%	0.0%		
Orthotics & Prosthetics	0	19	17	13	4	1	0	0	54	28.6
	0.0%	35.2%	31.5%	24.1%	7.4%	1.9%	0.0%	0.0%	٠.	_0,0
Paralegal Studies	0.070	40	50	46	45	34	7	0.070	222	36.9
1 aranegar Studies	-		22.5%		-	_	•	Ů,	222	30.9
D 11: D 1: A 1 : : 4 4:	0.0%	18.0%		20.7%	20.3%	15.3%	3.2%	0.0%	<b>5</b> 2	22.1
Public Policy Administration	0	16	13	13	7	3	0	0	52	32.1
	0.0%	30.8%	25.0%	25.0%	13.5%	5.8%	0.0%	0.0%		
Public Safety Administration	2	33	65	117	83	22	0	0	322	35.5
	0.6%	10.2%	20.2%	36.3%	25.8%	6.8%	0.0%	0.0%		
Sustainability Management	2	27	27	39	27	13	3	0	138	35.1
	1.4%	19.6%	19.6%	28.3%	19.6%	9.4%	2.2%	0.0%		
Technology Management	0	36	57	124	74	38	1	0	330	36.6
roomicrog) management	0.0%	10.9%	17.3%	37.6%	22.4%	11.5%	0.3%	0.0%	220	2010
Veterinary Technology	0.070	18	39	41	23	10	0	0.070	131	33.6
vetermary recimology				31.3%					131	33.0
EDI/I	0.0%	13.7%	29.8%		17.6%	7.6%	0.0%	0.0%	4.0	26.5
EPI/Impact	0	2	15	13	11	4	1	0	46	36.5
	0.0%	4.3%	32.6%	28.3%	23.9%	8.7%	2.2%	0.0%		
Non-Degree Seeking	0	13	28	33	36	33	3	0	146	39.7
	0.0%	8.9%	19.2%	22.6%	24.7%	22.6%	2.1%	0.0%		
Upper Division Total	20	845	1095	1403	946	365	27	0	4701	34.4
<del>-</del> -										
COLLEGE TOTAL	6953	9671	5510	6106	3487	1532	214	7	33480	28.5
								•	-2.00	

Note: Students with an unknown home campus are excluded.

Department of Institutional Research and Effectiveness

<sup>\*</sup>Additional Home Campus designations were added in 2011.

#### **TABLE 12** AVERAGE AGE OF OPENING FALL HEADCOUNT ENROLLMENT BY PROGRAM OF STUDY, GENDER AND TYPE OF ATTENDANCE

CREDIT STUDENTS

	Program	Ma	ales	Fen	ales	All Students
		F/T	<u>P/T</u>	<u>F/T</u>	P/T	FT and PT
2006	A.A. Degree	21.8	24.7	22.3	26.7	24.4
	Workforce Education	27.1	32.1	27.3	32.0	30.7
	Baccalaureate Degree	31.7	36.5	31.1	36.5	34.4
	EPI/Impact	39.5	42.4	28.4	37.7	36.8
	Undeclared	25.3	35.4	23.7	35.3	33.8
	All Students	23.7	28.7	24.6	30.1	27.8
2007	A.A. Degree	21.9	24.6	22.1	26.7	24.3
	Workforce Education	26.7	31.7	27.1	31.9	30.5
	Baccalaureate Degree	31.4	35.8	30.7	36.4	34.3
	EPI/Impact	25.1	42.5	23.3	33.0	33.3
	Undeclared	22.9	35.6	22.3	35.0	32.9
	All Students	23.6	28.7	24.4	30.2	27.7
2008	A.A. Degree	21.8	24.5	21.6	26.3	24.0
	Workforce Education	25.5	31.3	26.6	32.0	30.3
	Baccalaureate Degree	31.5	35.6	30.8	35.8	34.1
	EPI/Impact	37.7	39.2	32.9	36.0	36.6
	Undeclared	22.3	32.2	22.5	33.9	30.5
	All Students	23.2	28.6	24.1	30.5	27.8
2009	A.A. Degree	21.8	24.7	21.8	26.1	23.9
	Workforce Education	27.3	31.2	27.1	32.2	30.5
	Baccalaureate Degree	30.5	35.3	30.4	35.7	33.7
	EPI/Impact	n/a	44.8	25.4	34.9	37.2
	Undeclared	22.8	31.3	22.8	33.5	30.5
	All Students	23.8	28.2	24.5	30.7	28.0
2010	A.A. Degree	22.6	24.7	22.4	26.5	24.4
	Workforce Education	28.3	31.9	27.9	32.0	30.8
	Baccalaureate Degree	31.6	35.3	30.7	36.1	34.0
	EPI/Impact	n/a	39.5	31.5	33.9	35.0
	Undeclared	23.4	30.7	22.3	32.9	30.3
	All Students	25.0	28.8	25.3	30.7	28.4
2011	A.A. Degree	22.8	24.8	22.7	26.2	24.5
	Workforce Education	28.4	31.7	27.3	32.1	30.8
	Baccalaureate Degree	32.1	35.6	31.2	35.8	34.2
	EPI/Impact	n/a	36.9	44.6	36.2	36.5
	Undeclared	23.2	31.3	21.5	33.2	30.4
	All Students	25.4	28.9	25.5	30.7	28.5

F/T = Full-timeP/T = Part-time

Note: Students with an unknown home campus are excluded.

Department of Institutional Research and Effectiveness

TABLE 13
AVERAGE AGE OF OPENING FALL HEADCOUNT
ENROLLMENT BY PROGRAM OF STUDY AND ETHNICITY

CREDIT STUDENTS

	2007	2008	2009	2010*	2011
WHITE	2007	2000	2007	2010	2011
A.A. Degree	24.0	23.7	23.9	23.0	24.4
Workforce Education	30.3	30.2	30.7	31.1	31.0
Baccalaureate Degree	34.3	33.8	33.5	33.7	34.0
EPI/Impact	33.6	36.0	37.7	35.7	37.3
Undeclared	33.3	30.6	30.8	30.3	30.4
All White	27.6	27.5	28.1	28.4	28.6
BLACK					
A.A. Degree	26.8	26.4	26.6	26.7	26.8
Workforce Education	32.1	31.9	31.7	31.4	31.4
Baccalaureate Degree	35.3	35.9	35.7	36.3	36.6
EPI/Impact	n/a	n/a	n/a	n/a	n/a
Undeclared	35.1	32.7	32.3	32.2	32.9
All Black	29.9	30.0	30.1	30.1	30.3
HISPANIC					
A.A. Degree	24.6	23.8	23.8	23.6	23.5
Workforce Education	29.7	28.9	29.1	29.0	28.7
Baccalaureate Degree	33.2	34.9	34.4	34.2	33.6
EPI/Impact	n/a	31.7	0.0	33.5	25.9
Undeclared	30.3	29.4	30.6	29.5	30.5
All Hispanic	27.5	27.4	27.6	27.2	27.1
ASIAN					
A.A. Degree	22.9	22.3	22.6	22.7	22.1
Workforce Education	29.2	28.9	28.0	28.6	28.9
Baccalaureate Degree	34.4	34.2	33.1	31.8	31.9
EPI/Impact	n/a	27.1	28.1	45.4	n/a
Undeclared	28.1	28.7	27.5	28.5	30.1
All Asian	26.1	26.2	26.1	26.4	26.3
AMERICAN INDIAN					
A.A. Degree	28.4	27.8	28.3	28.2	28.6
Workforce Education	33.8	32.0	33.3	33.9	33.5
Baccalaureate Degree	35.2	35.5	36.3	43.3	37.0
EPI/Impact	n/a	n/a	n/a	n/a	n/a
Undeclared	40.9	34.1	30.7	30.7	30.1
All American Indian	31.9	31.2	30.8	31.4	31.5
PACIFIC ISLANDER					
A.A. Degree				20.7	20.9
Workforce Education				26.6	31.7
Baccalaureate Degree				n/a	34.1
EPI/Impact				24.1	25.1
Undeclared  All Pacific Islander				19.9 <b>23.0</b>	26.6 <b>26.4</b>
				23.0	20.4
MULTIPLE RACES				20.2	21.0
A.A. Degree				20.3	21.0
Workforce Education				23.3	25.3
Baccalaureate Degree				n/a 23.3	33.5 n/a
EPI/Impact Undeclared				23.3 22.2	24.4
All Multiple Races				21.1	24.4 22.7
				21.1	22.1
NOT REPORTED	23.3	23.5	21.2	23.0	23.3
A.A. Degree Workforce Education	30.0	23.3 29.4	29.0	30.1	30.4
Baccalaureate Degree	33.2	32.4	31.9	32.7	34.0
EPI/Impact	21.8	32.4 47.2	33.3	32.7 32.7	34.0 34.2
Undeclared	31.0	29.5	28.8	32.7 29.7	29.0
All Not Reported	<b>26.8</b>	29.3 27.1	25.2	26.8	27.1
An rot reported	40.0	41.1	43.4	40.0	41.1

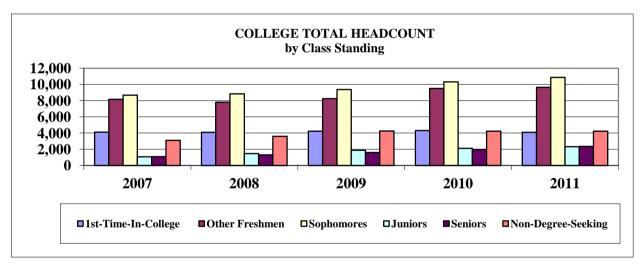
Note: Students with an unknown home campus are excluded.

Department of Institutional Research and Effectiveness

<sup>\*</sup>Additional race categories were added in 2010.

TABLE 14
OPENING FALL HEADCOUNT ENROLLMENT BY CLASS STANDING
CREDIT STUDENTS

	2007	2008	2009	2010	2011
1 <sup>st</sup> -Time-In-College	4107	4080	4231	4303	4090
G	15.7%	15.1%	14.3%	13.3%	12.2%
Other Freshmen	8158	7804	8232	9506	9644
	31.2%	28.8%	27.8%	29.3%	28.8%
Sophomores	8669	8838	9370	10317	10869
•	33.1%	32.6%	31.7%	31.8%	32.5%
Juniors	1060	1456	1883	2103	2306
	4.1%	5.4%	6.4%	6.5%	6.9%
Seniors	1079	1310	1592	1972	2349
	4.1%	4.8%	5.4%	6.1%	7.0%
Non-Degree Seeking	3092	3588	4252	4228	4222
	11.8%	13.3%	14.4%	13.0%	12.6%
COLLEGE TOTAL	26165	27076	29560	32429	33480



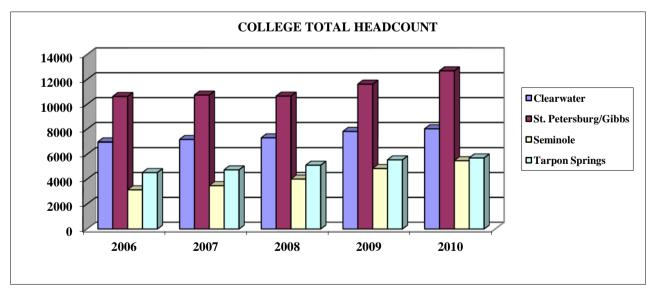
Note: Students with an unknown home campus are excluded.

Department of Institutional Research and Effectiveness

Source: Student Database

TABLE 15
END OF FALL HEADCOUNT ENROLLMENT BY DIVISION
CREDIT STUDENTS

LOWER DIVISION	2006	2007	2008	2009	2010
Clearwater	6446	6547	6543	6858	7006
	27.5%	27.3%	26.9%	26.1%	25.1%
St. Petersburg/Gibbs	9879	9851	9448	10128	11015
	42.1%	41.0%	38.9%	38.5%	39.4%
Seminole	3019	3311	3719	4383	4882
	12.9%	13.8%	15.3%	16.7%	17.5%
Tarpon Springs	4131	4307	4582	4923	5021
	17.6%	17.9%	18.9%	18.7%	18.0%
TOTAL LOWER DIVISION	23475	24016	24292	26292	27924
UPPER DIVISION					
Clearwater	537	629	766	962	1027
	29.3%	29.3%	27.1%	26.9%	25.6%
St. Petersburg/Gibbs	757	900	1217	1498	1684
-	41.3%	41.9%	43.0%	41.9%	42.0%
Seminole	131	172	297	479	609
	7.2%	8.0%	10.5%	13.4%	15.2%
Tarpon Springs	406	448	547	638	693
	22.2%	20.8%	19.3%	17.8%	17.3%
TOTAL UPPER DIVISION	1831	2149	2827	3577	4013
COLLEGE TOTAL	25306	26165	27119	29869	31937



Note: Students with an unknown home campus are excluded.

Department of Institutional Research and Effectiveness

Source: Student Database

Revised: 7/14/11

 ${\bf TABLE~16} \\ {\bf END~OF~FALL~HEADCOUNT~ENROLLMENT~BY~PROGRAM~OF~STUDY} \\$ 

CREDIT STUDENTS

CLEARWATER		2006	2007	2008*	2009	2010
	CLEARWATER					
	A.A. Degree	3838	3857	3572	3471	3645
Workforce Education         1950         1928         1782         2063         2309           Baccalaureate Degree         537         629         766         962         981           Undeclared         658         762         1189         1324         1098           Undeclared         658         762         1189         1324         1098           ST.PETERSBURG/GIBBS         8.8%         10.6%         16.3%         16.9%         1378           A.A. Degree         5506         5197         4576         4601         4888           A.A. Degree         51.8%         48.3%         42.9%         39.6%         39.3%           Workforce Education         3271         3501         3269         3803         4629           Baccalaureate Degree         757         900         1217         1498         1584           Undeclared         1102         1153         1603         1724         1498           Morkforce Education         968         1314         1074         1439         11.8%           EMINOLE         1815         1909         2018         2243         2515           Morkforce Education         968         134         1074 <td>C</td> <td>55.0%</td> <td>53.7%</td> <td>48.9%</td> <td>44.4%</td> <td>45.4%</td>	C	55.0%	53.7%	48.9%	44.4%	45.4%
Baccalaureate Degree         537         629         766         962         12.3%         12.2%           Undeclared         658         762         1189         1324         1098           658         762         1189         1324         1098           ST.PETERSBURG/GIBSS         8         10.6%         16.3%         16.9%         137%           A.A. Degree         5506         5197         4576         4601         4988           Morkforce Education         3271         3501         32.9%         39.3%         4629           Baccalaureate Degree         757         900         1217         1498         1584           Undeclared         1102         1153         1603         1724         1498           Undeclared         1102         15.0%         14.8%         11.8%           SEMINOLE         1815         1909         2018         2243         2515           A.Degree         1815         1909         2018         2243         2515           Baccalaureate Degree         1815         1909         2018         2243         2515           Baccalaureate Degree         1815         1902         2018         2243 <td< td=""><td>Workforce Education</td><td></td><td></td><td></td><td>2063</td><td></td></td<>	Workforce Education				2063	
Undeclared         7.7%         8.8%         10.5%         12.3%         10.2%           Undeclared         658         762         1189         1324         1098           ST. PETERSBURG/GIBBS         15.0%         15.7%         45.76         4601         4988           A. Degree         55.06         5197         45.76         4601         4988           Workforce Education         3271         3501         3269         3803         4629           Baccalaureate Degree         757         900         1217         1498         1584           Baccalaureate Degree         71.1%         8.4%         11.4%         12.9%         12.5%           Undeclared         1102         1153         1603         1724         1498           EMINOLE         1104%         1107%         15.0%         14.8%         11.8%           SEMINOLE         1815         1909         2018         2243         2515           A.A. Degree         1815         1909         2018         2243         2515           Morkforce Education         968         1134         1074         1439         1729           Baccalaureate Degree         1815         1909         20		27.9%	26.9%	24.4%	26.4%	28.7%
Undeclared	Baccalaureate Degree	537	629	766	962	981
ST. PETERSBURG/GIBBS           A. A. Degree         5506         5197         4576         4601         4988           Workforce Education         3271         3501         3269         38.03         4629           Baccalaureate Degree         757         900         1217         1498         1584           Baccalaureate Degree         757         900         1217         1498         1584           Undeclared         1102         1153         1603         1724         1498           Undeclared         11048         10.7%         15.0%         14.8%         11.8%           Undeclared         1815         1909         2018         2243         2515           SEMINOLE         1815         1909         2018         2243         2515           A. Degree         1815         1909         2018         2243         2515           Workforce Education         968         1134         1074         1439         1729           Baccalaureate Degree         131         172         297         479         580           Undeclared         236         268         627         701         667           TARPON SPRINGS		7.7%	8.8%	10.5%	12.3%	12.2%
ST. PETERSBURG/GIBBS           A.A. Degree         5506         5197         4576         4601         4988           Workforce Education         3271         3501         3269         3803         4629           Baccalaureate Degree         757         900         1217         4182         1584           Baccalaureate Degree         757         900         1217         1296         1285           Undeclared         1102         1153         1603         1724         1498           Undeclared         1104         10.78         150.06         122.59         1488           EMINOLE         1815         1909         2018         2243         2515           SEMINOLE         57.6%         54.8%         50.2%         46.1%         45.8%           Workforce Education         968         1134         1074         1439         1729           Baccalaureate Degree         131         172         2749         35.0%           Undeclared         236         268         627         701         667           TARPON SPRINGS         2725         2787         2732         2813         2894           Workforce Education         1098 <td>Undeclared</td> <td>658</td> <td></td> <td></td> <td>1324</td> <td></td>	Undeclared	658			1324	
A.A. Degree         5506         5197         4576         4601         4988           Workforce Education         3217         3501         3269         39.6%         39.3%           Workforce Education         3271         3501         3269         3803         4629           Baccalaureate Degree         757         900         1217         1498         1584           Undeclared         1102         1153         1603         1724         148%           Undeclared         1102         1153         1603         1724         148%           ESEMINOLE           A.A. Degree         1815         1909         2018         2243         2515           A.A. Degree         1815         1909         2018         2243         2515           Workforce Education         968         1134         1074         1439         1729           Baccalaureate Degree         131         172         297         479         580           Undeclared         236         268         627         701         66%           Undeclared         2036         268         627         701         66%           Workforce Education         1098		9.4%	10.6%	16.3%	16.9%	13.7%
Workforce Education         51.8%         48.3%         42.9%         39.6%         39.3%           Workforce Education         3271         3501         3269         3803         4629           30.8%         32.6%         30.7%         36.5%         36.5%         30.7%         36.5%           Baccalaureate Degree         757         900         1217         1498         1584           Undeclared         1102         1153         1603         1724         1498           Undeclared         1104%         10.7%         15.0%         14.8%         11.8%           SEMINOLE           A.A. Degree         1815         1909         2018         2243         2515           Workforce Education         968         1134         1074         1439         1729           Baccalaureate Degree         131         172         297         479         580           Undeclared         236         268         627         701         667           Undeclared         236         268         627         701         667           A.A. Degree         2725         2787         2732         2813         2894           Morkforce Educatio	ST. PETERSBURG/GIBBS					
Workforce Education         3271         3501         3269         3803         4629           30.8%         32.6%         30.7%         32.7%         36.5%           Baccalaureate Degree         757         900         1217         1498         1584           Undeclared         1102         1153         1603         1724         1498           Undeclared         1104         10.7%         15.0%         14.8%         11.8%           SEMINOLE           A.A. Degree         1815         1909         2018         2243         2515           Morkforce Education         968         1134         1074         1439         1729           Workforce Education         968         1131         172         297         479         580           Undeclared         236         268         627         701         667           Undeclared         236         268         627         701         667           TARPON SPRINGS         2725         2787         2732         2813         2894           A.A. Degree         2725         2787         2732         2813         2894           Baccalaureate Degree         406	A.A. Degree	5506	5197	4576	4601	4988
Baccalaureate Degree         30.8%         32.6%         30.7%         32.7%         36.5%           Baccalaureate Degree         757         900         1217         1498         1584           Undeclared         1102         1153         1603         1724         1498           Undeclared         110,4%         10.7%         15.0%         14.8%         11.8%           SEMINOLE         1815         1909         2018         2243         2515           A.A. Degree         1815         1909         2018         2243         2515           Workforce Education         968         1134         1074         1439         1729           Baccalaureate Degree         131         172         297         449         580           Baccalaureate Degree         131         172         297         479         580           Undeclared         236         268         627         701         667           TARPON SPRINGS         2787         2773         2813         2894           A.A. Degree         2725         2787         2732         2813         2894           Workforce Education         1098         1126         1083         1259		51.8%	48.3%	42.9%	39.6%	39.3%
Baccalaureate Degree         757         900         1217         1498         1584           Undeclared         7.1%         8.4%         11.4%         12.9%         12.5%           Undeclared         1102         1153         1603         1724         1498           SEMINOLE         10.4%         10.7%         15.0%         14.8%         11.8%           SEMINOLE           A.A. Degree         1815         1909         2018         2243         2515           Workforce Education         968         1134         1074         1439         1729           Baccalaureate Degree         131         172         297         2479         580           Baccalaureate Degree         131         172         297         479         580           Undeclared         236         268         627         701         667           TARPON SPRINGS         77%         15.6%         14.4%         12.1%           A.A. Degree         2725         2787         2732         2813         2894           Morkforce Education         1098         1126         1083         1259         1435           Baccalaureate Degree         406	Workforce Education	3271	3501	3269	3803	4629
Undeclared         7.1%         8.4%         11.4%         12.9%         12.5%           Undeclared         1102         1153         1603         1724         1488           10.4%         10.7%         15.0%         14.8%         1148%           SEMINOLE         1815         1909         2018         2243         2515           A.A. Degree         1815         1909         2018         2243         2515           Workforce Education         968         1134         1074         1439         1729           Baccalaureate Degree         131         172         297         479         580           Baccalaureate Degree         131         172         297         479         580           Undeclared         236         268         627         701         667           TARPON SPRINGS         7.5%         7.7%         15.6%         14.4%         12.1%           Workforce Education         1098         1126         1083         1259         1435           Workforce Education         1098         1126         1083         1259         1435           Baccalaureate Degree         406         148         547         638				30.7%		
Undeclared         7.1%         8.4%         11.4%         12.9%         12.5%           Undeclared         1102         1153         1603         1724         1488           10.4%         10.7%         15.0%         14.8%         11.8%           SEMINOLE              1815         1909         2018         2243         2515           A.A. Degree         1815         1909         2018         2243         2515           Workforce Education         968         1134         1074         1439         1729           Baccalaureate Degree         131         172         297         479         580           Undeclared         236         268         627         701         667           TARPON SPRINGS         TARPON SPRINGS           A.A. Degree         2725         2787         2732         2813         2894           Workforce Education         1098         1126         1083         1259         1435           Workforce Education         1098         1126         1083         1259         1435           Baccalaureate Degree         406         448         547         638         654           Unde	Baccalaureate Degree					
SEMINOLE           A.A. Degree         1815         1909         2018         2243         2515           Workforce Education         57.6%         54.8%         50.2%         46.1%         45.8%           Workforce Education         968         1134         1074         1439         1729           Baccalaureate Degree         131         172         297         479         580           Undeclared         236         268         627         701         667           Undeclared         236         268         627         701         667           TARPON SPRINGS         7.7%         15.6%         14.4%         12.1%           A.A. Degree         2725         2787         2732         2813         2894           Workforce Education         1098         1126         1083         1259         1435           Workforce Education         1098         1126         1083         1259         1435           Baccalaureate Degree         406         448         547         638         654           Undeclared         308         394         767         851         731           Workforce Education         11.5%	C	7.1%	8.4%	11.4%	12.9%	12.5%
SEMINOLE           A.A. Degree         1815         1909         2018         2243         2515           Vorkforce Education         968         1134         1074         1439         1729           Baccalaureate Degree         131         172         297         479         580           Undeclared         236         268         627         701         667           Undeclared         236         268         627         701         667           TARPON SPRINGS         7.7%         15.6%         14.4%         12.1%           A.A. Degree         2725         2787         2732         2813         2894           Workforce Education         1098         1126         1083         1259         1435           Baccalaureate Degree         406         58.6%         53.3%         50.6%         50.6%           Baccalaureate Degree         406         448         547         638         654           Undeclared         308         394         767         851         731           Undeclared         308         394         767         851         731           A.A. Degree         13884         13750	Undeclared	1102	1153	1603	1724	1498
A.A. Degree         1815         1909         2018         2243         2515           Workforce Education         57.6%         54.8%         50.2%         46.1%         45.8%           Workforce Education         968         1134         1074         1439         1729           30.7%         32.6%         26.7%         29.6%         31.5%           Baccalaureate Degree         131         172         297         479         580           Undeclared         236         268         627         701         667           TARPON SPRINGS         7.7%         15.6%         14.4%         12.1%           A.A. Degree         2725         2787         2732         2813         2894           Workforce Education         1098         1126         1083         1259         1435           Baccalaureate Degree         406         448         547         638         654           Undeclared         308         394         767         851         731           Undeclared         308         394         767         851         731           Undeclared         13884         13750         12898         13128         14042		10.4%	10.7%	15.0%	14.8%	11.8%
Workforce Education         57.6%         54.8%         50.2%         46.1%         45.8%           Workforce Education         968         1134         1074         1439         1729           30.7%         32.6%         26.7%         29.6%         31.5%           Baccalaureate Degree         131         172         297         479         580           Undeclared         236         268         627         701         667           TARPON SPRINGS         7.7%         15.6%         14.4%         12.1%           A. Degree         2725         2787         2732         2813         2894           Workforce Education         1098         1126         1083         1259         1435           Baccalaureate Degree         406         448         547         638         654           Undeclared         308         394         767         851         731           Undeclared         308         394         767         851         731           Undeclared         308         394         767         851         731           Value         308         394         767         851         731           Value	SEMINOLE					
Workforce Education         968         1134         1074         1439         1729           Baccalaureate Degree         131         172         29.7         479         580           Undeclared         42%         4.9%         7.4%         9.9%         10.6%           Undeclared         236         628         627         701         667           7.5%         7.7%         15.6%         14.4%         12.1%           TARPON SPRINGS           A.A. Degree         2725         2787         2732         2813         2894           Workforce Education         1098         1126         1083         1259         1435           Baccalaureate Degree         406         448         547         638         654           Undeclared         308         394         767         638         654           Undeclared         308         394         767         851         731           Undeclared         308         394         767         851         731           EXAPORATE         11.5%         11.5%         11.5%         11.5%         11.5%           Undeclared         1384         13750         12898	A.A. Degree	1815	1909	2018	2243	2515
Baccalaureate Degree         30.7%         32.6%         26.7%         29.6%         31.5%           Baccalaureate Degree         131         172         297         479         580           Undeclared         236         268         627         701         667           7.5%         7.7%         15.6%         14.4%         12.1%           TARPON SPRINGS           A.A. Degree         2725         2787         2732         2813         2894           Workforce Education         1098         1126         1083         1259         1435           Baccalaureate Degree         406         448         547         638         654           Undeclared         308         394         767         851         731           Undeclared         308         394         767         851         731           COLLEGE TOTAL         4.A. Degree         1384         13750         12898         13128         14042           Workforce Education         7287         7689         7208         8564         10102           Workforce Education         7287         7689         7208         8564         10106           28.8%         29		57.6%	54.8%	50.2%	46.1%	45.8%
Baccalaureate Degree         131         172         297         479         580           Undeclared         4.2%         4.9%         7.4%         9.9%         10.6%           Undeclared         236         268         627         701         667           TARPON SPRINGS         7.7%         15.6%         14.4%         12.1%           A.A. Degree         2725         2787         2732         2813         2894           Workforce Education         1098         1126         1083         1259         1435           Workforce Education         1098         1126         1083         1259         1435           Baccalaureate Degree         406         448         547         638         654           Undeclared         308         394         767         851         731           Undeclared         308         394         767         851         731           EXAL Degree         1384         13750         11.5%         11.5%         11.5%           Workforce Education         7287         7689         7208         8564         1002           Baccalaureate Degree         1831         2149         2827         3577 <th< td=""><td>Workforce Education</td><td>968</td><td>1134</td><td>1074</td><td>1439</td><td>1729</td></th<>	Workforce Education	968	1134	1074	1439	1729
Undeclared         4.2%         4.9%         7.4%         9.9%         10.6%           Undeclared         236         268         627         701         667           7.5%         7.7%         15.6%         14.4%         12.1%           TARPON SPRINGS           A.A. Degree         2725         2787         2732         2813         2894           Workforce Education         1098         1126         1083         1259         1435           Workforce Education         1098         1126         1083         1259         1435.0%           Baccalaureate Degree         406         448         547         638         654           Undeclared         308         394         767         851         731           Undeclared         308         394         767         851         731           A.A. Degree         13884         13750         11.5%         11.5%         11.5%           Workforce Education         7287         7689         7208         8564         10102           Workforce Education         7287         7689         7208         8564         10102           Baccalaureate Degree         1831         21		30.7%	32.6%		29.6%	31.5%
Undeclared         236         268         627         701         667           7.5%         7.7%         15.6%         14.4%         12.1%           TARPON SPRINGS           A.A. Degree         2725         2787         2732         2813         2894           60.1%         58.6%         53.3%         50.6%         50.6%           Workforce Education         1098         1126         1083         1259         1435.0%           Baccalaureate Degree         406         448         547         638         654           Undeclared         308         394         767         851         731           Undeclared         308         394         767         851         731           COLLEGE TOTAL         3884         13750         11.5%         11.5%         11.5%         11.5%         10.4%           Workforce Education         7287         7689         7208         8564         10102           Baccalaureate Degree         1831         2149         2827         3577         3799           Undeclared         2304         2577         4186         4600         3994	Baccalaureate Degree					
TARPON SPRINGS         7.7%         15.6%         14.4%         12.1%           A.A. Degree         2725         2787         2732         2813         2894           Workforce Education         1098         1126         1083         1259         1435           Workforce Education         1098         1126         1083         1259         1435           Baccalaureate Degree         406         448         547         638         654           Undeclared         308         394         767         851         731           Undeclared         308         394         767         851         731           A.A. Degree         1384         13750         11.5%         11.5%         11.5%           Workforce Education         7287         7689         7208         8564         10102           Workforce Education         7287         7689         7208         8564         10102           Baccalaureate Degree         1831         2149         2827         3577         3799           Undeclared         2304         2577         4186         4600         3994						
TARPON SPRINGS           A.A. Degree         2725         2787         2732         2813         2894           60.1%         58.6%         53.3%         50.6%         50.6%           Workforce Education         1098         1126         1083         1259         1435           Baccalaureate Degree         406         448         547         638         654           Baccalaureate Degree         406         448         547         638         654           Undeclared         308         394         767         851         731           11.5%         11.5%         11.5%         11.5%         11.5%         11.5%         11.5%         11.5%         11.5%         11.5%         11.5%         11.5%         10.4%         10.4%         10.4%         10.4%         10.4%         10.4%         10.4%         10.4%         10.0%         10.4%         10.10         10.2%         10.4%         10.4%         10.0%         10.4%         10.0%         10.4%         10.0%         10.4%         10.0%         10.0%         10.0%         10.0%         10.0%         10.0%         10.0%         10.0%         10.0%         10.0%         10.0%         10.0%         10.0%	Undeclared					
A.A. Degree         2725         2787         2732         2813         2894           60.1%         58.6%         53.3%         50.6%         50.6%           Workforce Education         1098         1126         1083         1259         1435           Baccalaureate Degree         406         24.2%         23.7%         21.1%         22.6%         1435.0%           Baccalaureate Degree         406         448         547         638         654           Undeclared         308         394         767         851         731           T31         11.5%         11.5%         11.5%         11.5%         11.5%           COLLEGE TOTAL           A.A. Degree         13884         13750         12898         13128         14042           Workforce Education         7287         7689         7208         8564         10102           28.8%         29.4%         26.6%         28.7%         31.6%           Baccalaureate Degree         1831         2149         2827         3577         3799           Undeclared         2304         2577         4186         4600         3994		7.5%	7.7%	15.6%	14.4%	12.1%
Workforce Education         60.1%         58.6%         53.3%         50.6%         50.6%           Workforce Education         1098         1126         1083         1259         1435           24.2%         23.7%         21.1%         22.6%         1435.0%           Baccalaureate Degree         406         448         547         638         654           8.9%         9.4%         10.7%         11.5%         11.4%           Undeclared         308         394         767         851         731           11.5%         12.8%         12.8%						
Workforce Education         1098         1126         1083         1259         1435           24.2%         23.7%         21.1%         22.6%         1435.0%           Baccalaureate Degree         406         448         547         638         654           Undeclared         308         394         767         851         731           11.5%         11.5%         11.5%         11.5%         11.5%           COLLEGE TOTAL         13884         13750         12898         13128         14042           A.A. Degree         13884         13750         12898         13128         14042           Workforce Education         7287         7689         7208         8564         10102           28.8%         29.4%         26.6%         28.7%         31.6%           Baccalaureate Degree         1831         2149         2827         3577         3799           Undeclared         2304         2577         4186         4600         3994	A.A. Degree					
Baccalaureate Degree         24.2%         23.7%         21.1%         22.6%         1435.0%           Baccalaureate Degree         406         448         547         638         654           8.9%         9.4%         10.7%         11.5%         11.4%           Undeclared         308         394         767         851         731           11.5%         11.5%         11.5%         11.5%         11.5%         11.5%           COLLEGE TOTAL         13884         13750         12898         13128         14042           A.A. Degree         13884         13750         12898         13128         14042           Workforce Education         7287         7689         7208         8564         10102           Baccalaureate Degree         1831         2149         2827         3577         3799           Total         72%         8.2%         10.4%         12.0%         11.9%           Undeclared         2304         2577         4186         4600         3994						
Baccalaureate Degree         406         448         547         638         654           Nome of the part of the p	Workforce Education	1098	1126	1083	1259	1435
Undeclared         8.9%         9.4%         10.7%         11.5%         11.4%           Undeclared         308         394         767         851         731           11.5%         11.5%         11.5%         11.5%         11.5%           COLLEGE TOTAL         8.2%         12898         13128         14042           A.A. Degree         13884         13750         12898         13128         14042           54.9%         52.6%         47.6%         44.0%         44.0%           Workforce Education         7287         7689         7208         8564         10102           28.8%         29.4%         26.6%         28.7%         31.6%           Baccalaureate Degree         1831         2149         2827         3577         3799           Undeclared         2304         2577         4186         4600         3994		24.2%	23.7%	21.1%	22.6%	1435.0%
Undeclared         308         394         767         851         731           L15%         11.5%         11.5%         11.5%         11.5%         11.5%         11.5%           COLLEGE TOTAL           A.A. Degree         13884         13750         12898         13128         14042           S4.9%         52.6%         47.6%         44.0%         44.0%           Workforce Education         7287         7689         7208         8564         10102           28.8%         29.4%         26.6%         28.7%         31.6%           Baccalaureate Degree         1831         2149         2827         3577         3799           Total Colored         7.2%         8.2%         10.4%         12.0%         11.9%           Undeclared         2304         2577         4186         4600         3994	Baccalaureate Degree	406	448	547	638	654
11.5%         14.042         28.2%         47.6%         44.0%         44.0%         44.0%         44.0%         44.0%         44.0%         44.0%         44.0%         44.0%         44.0%         46.0%         31.6%         31.6%         28.2%         10.4%         12.0%         11.9%         11.9%         11.5%         11.5%         11.5%         11.5%         11.5%         11.5%         11.5%         11.5%         11.5%         11.5%         11.5%         11.5%         11.5%         11.5%         11.5%         11.5%         11.5%         11.5%         11.5% <td></td> <td>8.9%</td> <td>9.4%</td> <td>10.7%</td> <td>11.5%</td> <td>11.4%</td>		8.9%	9.4%	10.7%	11.5%	11.4%
COLLEGE TOTAL         A.A. Degree       13884       13750       12898       13128       14042         S4.9%       52.6%       47.6%       44.0%       44.0%         Workforce Education       7287       7689       7208       8564       10102         28.8%       29.4%       26.6%       28.7%       31.6%         Baccalaureate Degree       1831       2149       2827       3577       3799         7.2%       8.2%       10.4%       12.0%       11.9%         Undeclared       2304       2577       4186       4600       3994	Undeclared			767	851	
A.A. Degree 13884 13750 12898 13128 14042 54.9% 52.6% 47.6% 44.0% 44.0% Workforce Education 7287 7689 7208 8564 10102 28.8% 29.4% 26.6% 28.7% 31.6% Baccalaureate Degree 1831 2149 2827 3577 3799 7.2% 8.2% 10.4% 12.0% 11.9% Undeclared 2304 2577 4186 4600 3994		11.5%	11.5%	11.5%	11.5%	11.5%
Workforce Education         54.9%         52.6%         47.6%         44.0%         44.0%           Workforce Education         7287         7689         7208         8564         10102           28.8%         29.4%         26.6%         28.7%         31.6%           Baccalaureate Degree         1831         2149         2827         3577         3799           7.2%         8.2%         10.4%         12.0%         11.9%           Undeclared         2304         2577         4186         4600         3994						
Workforce Education         7287         7689         7208         8564         10102           28.8%         29.4%         26.6%         28.7%         31.6%           Baccalaureate Degree         1831         2149         2827         3577         3799           7.2%         8.2%         10.4%         12.0%         11.9%           Undeclared         2304         2577         4186         4600         3994	A.A. Degree					
Baccalaureate Degree         28.8%         29.4%         26.6%         28.7%         31.6%           Baccalaureate Degree         1831         2149         2827         3577         3799           7.2%         8.2%         10.4%         12.0%         11.9%           Undeclared         2304         2577         4186         4600         3994						
Baccalaureate Degree         1831         2149         2827         3577         3799           7.2%         8.2%         10.4%         12.0%         11.9%           Undeclared         2304         2577         4186         4600         3994	Workforce Education					
7.2%         8.2%         10.4%         12.0%         11.9%           Undeclared         2304         2577         4186         4600         3994		28.8%	29.4%	26.6%	28.7%	31.6%
Undeclared 2304 2577 4186 4600 3994	Baccalaureate Degree	1831	2149	2827	3577	3799
Undeclared 2304 2577 4186 4600 3994		7.2%	8.2%	10.4%	12.0%	11.9%
	Undeclared					
		9.1%	9.8%	15.4%	15.4%	12.5%

<sup>\*</sup>Beginning December 2007, students who did not meet all admission requirements were placed in a Pending/Non-Degree program code. These students are included in Undeclared instead of their intended program.

Note: Students with an unknown home campus are excluded.

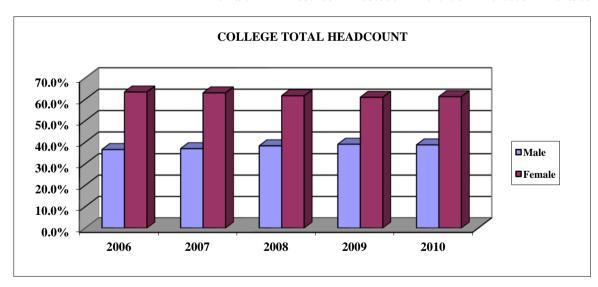
Department of Institutional Research and Effectiveness

Source: Student Database

Revised: 7/15/11

**TABLE 17** END OF FALL HEADCOUNT ENROLLMENT BY DIVISION AND GENDER\* CREDIT STUDENTS

		2006	2007	2008	2009	2010
LOWER DIVISION		%	%	%	%	%
Clearwater	Male	38.8%	39.0%	41.4%	42.0%	41.6%
	Female	61.2%	61.0%	58.6%	58.0%	58.4%
St. Petersburg/Gibbs	Male	35.6%	35.9%	36.9%	38.3%	37.8%
	Female	64.4%	64.1%	63.1%	61.7%	62.2%
Seminole	Male	38.8%	39.8%	42.7%	41.9%	41.9%
	Female	61.3%	60.2%	57.3%	58.1%	58.1%
Tarpon Springs	Male	36.8%	38.9%	39.8%	41.6%	41.9%
	Female	63.2%	61.1%	60.2%	58.4%	58.1%
TOTAL LOWER DIVISION	Male	37.1%	37.8%	39.5%	40.5%	40.2%
	Female	62.9%	62.2%	60.5%	59.5%	59.8%
UPPER DIVISION						
Clearwater	Male	34.2%	33.0%	32.0%	31.6%	32.3%
	Female	65.8%	67.0%	68.0%	68.4%	67.7%
St. Petersburg/Gibbs	Male	29.4%	25.4%	25.8%	27.1%	25.6%
	Female	70.6%	74.6%	74.2%	72.9%	74.4%
Seminole	Male	30.5%	28.8%	25.0%	29.4%	33.4%
	Female	69.5%	71.2%	75.0%	70.6%	66.6%
Tarpon Springs	Male	23.8%	23.8%	27.6%	26.8%	26.2%
	Female	76.3%	76.2%	72.4%	73.2%	73.8%
TOTAL UPPER DIVISION	Male	29.7%	27.6%	27.7%	28.6%	28.6%
	Female	70.3%	72.4%	72.3%	71.4%	71.4%
COLLEGE TOTAL	Male	36.6%	37.0%	38.3%	39.0%	38.7%
	Female	63.4%	63.0%	61.7%	61.0%	61.3%



Note: Students with an unknown home campus are excluded.

Department of Institutional Research and Effectiveness

Source: Student Database Revised: 7/15/11

<sup>\*</sup>Only students with known gender are included in the calculations.

TABLE 18 END OF FALL HEADCOUNT ENROLLMENT BY DEGREE PROGRAM CODE AND GENDER Fall 2006

Fall 2007

Fall 2008

Fall 2009

Fall 2010

Florida

CIP Code	BACCALAUREATE DEGREES (BAS, BS)		Female		Female		Female		Female		Female
1105208010		3	11	16	33	28	57	32	53	26	34
1102601011	8	*	*	*	*	*	*	*	*	42	88
	Business Administration	*	*	*	*	*	*	9	17	71	104
1101313030	Business Technology Education	2	1	1	5	1	5	1	4	1	4
	Dental Hygiene	5	104	1	140	4	157	3	140	3	118
	Educational Studies	*	*	*	*	25	107	21	127	24	161
	Elementary Education	22	254	20	276	21	245	30	235	34	227
	Exceptional Student Education	15	141	16	162	15	138	22	129	17	101
	Health Services Administration	*	*	*	*	18	104	30	232	58	341
	International Business	47 *	84	79 *	135	85	138	91	126	73	98
	Management & Organizational Leadership	*	*	*	*	74	122	161	283	176	302
	Middle Grades General Science Education 5-9	*	*	*	*	1	2	3	5	3	6
	Middle Grades Mathematics Education 5-9	40	264	50	346	1 63	2 384	3 66	3 449	5 89	5 544
1105116012	Orthotics & Prosthetics	26	18	23	19	22	19	31	16	35	20
	Paralegal Studies	5	44	14	79	17	88	21	104	29	122
	Public Policy and Administration	*	*	*	*	*	*	∠ 1 *	*	1	1
	Public Safety Administration	78	44	89	61	119	64	159	92	176	116
	Secondary Biology Teacher Education	6	14	9	15	6	10	7	4	7	7
	Secondary Mathematics Teacher Education	17	17	15	12	8	11	8	14	5	17
	Sustainability Management	*	*	*	*	*	*	22	24	59	61
	Technology Education	3	2	8	6	8	9	5	7	4	8
	Technology Management	239	136	247	145	134	220	216	96	229	92
	Veterinary Technology	1	89	4	84	4	117	5	125	3	112
	Educator Preparation Institute - Impact	61	18	6	38	14	36	17	40	25	76
	TOTAL BACCALAUREATE DEGREES	570	1241	598	1556	668	2035	963	2325	1195	2765
	PROFESSIONAL CERTIFICATES	Male	Female	Male	Female	Male	Female	Male	Female	Male	Female
5552203020	Paralegal Studies	*	*	*	*	*	*	*	*	8	32
	Veterinary Practice Management	*	*	*	*	*	*	*	*	1	4
	TOTAL PROFESSIONAL CERTIFICATES	0	0	0	0	0	0	0	0	9	36
1192401010	ASSOCIATE IN ARTS DEGREE (AA)	Male	Female	Male	Female	Male	Female	Male	Female	Male	Female
1172401010	ASSOCIATE IN TIKES BEGKEE (IIII)	5332	7857	5484	7584	5158	6734	5338	6588	5737	7001
	ASSOCIATE IN SCIENCE DEGREES (AAS/AS)		Female		Female		Female		Female		Female
1507010100											
	Accounting Technology	35	115	37	116	21	113	27	107	15	63
1615010100	Accounting Technology Architectural Design & Construction Technology	35 68	115 20	37 63	116 25	21 54	113 22	27 56	107 11	15 60	63 16
1615010100 1649010401	Accounting Technology Architectural Design & Construction Technology Aviation Maintenance Management	35 68 14	115 20 2	37 63 15	116 25 2	21 54 15	113 22 0	27 56 19	107 11 2	15 60 21	63 16 1
1615010100 1649010401 1207020100	Accounting Technology Architectural Design & Construction Technology Aviation Maintenance Management Banking	35 68 14 *	115 20 2 *	37 63 15 3	116 25 2 2	21 54 15 3	113 22 0 9	27 56 19 8	107 11 2 13	15 60 21 12	63 16 1 12
1615010100 1649010401 1207020100 1506040102	Accounting Technology Architectural Design & Construction Technology Aviation Maintenance Management Banking Business Administration & Management	35 68 14 * 209	115 20 2 * 279	37 63 15 3 222	116 25 2 2 2 275	21 54 15 3 179	113 22 0 9 202	27 56 19 8 172	107 11 2 13 192	15 60 21 12 193	63 16 1 12 294
1615010100 1649010401 1207020100 1506040102 1615040200	Accounting Technology Architectural Design & Construction Technology Aviation Maintenance Management Banking Business Administration & Management Computer Engineering Technology	35 68 14 * 209 22	115 20 2 * 279 8	37 63 15 3 222 33	116 25 2 2 2 275 4	21 54 15 3 179 42	113 22 0 9 202 7	27 56 19 8 172 72	107 11 2 13 192 13	15 60 21 12 193 120	63 16 1 12 294 18
1615010100 1649010401 1207020100 1506040102 1615040200 1507030600	Accounting Technology Architectural Design & Construction Technology Aviation Maintenance Management Banking Business Administration & Management Computer Engineering Technology Computer Information Administration	35 68 14 * 209 22 7	115 20 2 * 279 8 31	37 63 15 3 222 33 11	116 25 2 2 275 4 25	21 54 15 3 179 42	113 22 0 9 202 7 13	27 56 19 8 172 72 **	107 11 2 13 192 13 **	15 60 21 12 193 120 **	63 16 1 12 294 18 **
1615010100 1649010401 1207020100 1506040102 1615040200 1507030600 1507030500	Accounting Technology Architectural Design & Construction Technology Aviation Maintenance Management Banking Business Administration & Management Computer Engineering Technology Computer Information Administration Computer Programming and Analysis	35 68 14 * 209 22 7 0	115 20 2 * 279 8 31 0	37 63 15 3 222 33 11 29	116 25 2 2 275 4 25 17	21 54 15 3 179 42 1 68	113 22 0 9 202 7 13 14	27 56 19 8 172 72 ** 24	107 11 2 13 192 13 **	15 60 21 12 193 120 **	63 16 1 12 294 18 **
1615010100 1649010401 1207020100 1506040102 1615040200 1507030600 1507030500 1615049901	Accounting Technology Architectural Design & Construction Technology Aviation Maintenance Management Banking Business Administration & Management Computer Engineering Technology Computer Information Administration Computer Programming and Analysis Computer-Integrated Design	35 68 14 * 209 22 7 0 15	115 20 2 * 279 8 31 0 8	37 63 15 3 222 33 11 29 **	116 25 2 2 275 4 25 17 **	21 54 15 3 179 42 1 68 **	113 22 0 9 202 7 13 14 **	27 56 19 8 172 72 ** 24 **	107 11 2 13 192 13 ** 10 **	15 60 21 12 193 120 ** 72 **	63 16 1 12 294 18 **
1615010100 1649010401 1207020100 1506040102 1615040200 1507030600 1507030500 1615049901 1743010300	Accounting Technology Architectural Design & Construction Technology Aviation Maintenance Management Banking Business Administration & Management Computer Engineering Technology Computer Information Administration Computer Programming and Analysis Computer-Integrated Design Criminal Justice Technology	35 68 14 * 209 22 7 0 15 29	115 20 2 * 279 8 31 0 8 15	37 63 15 3 222 33 11 29 **	116 25 2 2 275 4 25 17 **	21 54 15 3 179 42 1 68 **	113 22 0 9 202 7 13 14 **	27 56 19 8 172 72 ** 24 **	107 11 2 13 192 13 ** 10 **	15 60 21 12 193 120 ** 72 ** 267	63 16 1 12 294 18 ** 18 **
1615010100 1649010401 1207020100 1506040102 1615040200 1507030500 1507030500 1615049901 1743010300 1743010600	Accounting Technology Architectural Design & Construction Technology Aviation Maintenance Management Banking Business Administration & Management Computer Engineering Technology Computer Information Administration Computer Programming and Analysis Computer-Integrated Design Criminal Justice Technology Crime Scene Technology	35 68 14 * 209 22 7 0 15 29 56	115 20 2 * 279 8 31 0 8 15	37 63 15 3 222 33 11 29 ** 88 35	116 25 2 2 275 4 25 17 ** 49 150	21 54 15 3 179 42 1 68 ** 125 30	113 22 0 9 202 7 13 14 ** 63 143	27 56 19 8 172 72 ** 24 ** 173 26	107 11 2 13 192 13 ** 10 ** 84 143	15 60 21 12 193 120 ** 72 ** 267 46	63 16 1 12 294 18 ** 18 ** 136 147
1615010100 1649010401 1207020100 1506040102 1615040200 1507030500 1615049901 1743010300 1507030601	Accounting Technology Architectural Design & Construction Technology Aviation Maintenance Management Banking Business Administration & Management Computer Engineering Technology Computer Information Administration Computer Programming and Analysis Computer-Integrated Design Criminal Justice Technology Crime Scene Technology Database Technology	35 68 14 209 22 7 0 15 29 56 **	115 20 2 * 279 8 31 0 8 15 188 **	37 63 15 3 222 33 11 29 ** 88 35	116 25 2 2 275 4 25 17 ** 49 150	21 54 15 3 179 42 1 68 ** 125 30 4	113 22 0 9 202 7 13 14 ** 63 143	27 56 19 8 172 72 ** 24 ** 173 26 **	107 11 2 13 192 13 ** 10 ** 84 143 **	15 60 21 12 193 120 ** 72 ** 267 46 **	63 16 1 12 294 18 ** 18 ** 136 147 **
1615010100 1649010401 1207020100 1506040102 1615040200 1507030600 1507030500 1615049901 1743010300 1743010600 1507030601 1317010200	Accounting Technology Architectural Design & Construction Technology Aviation Maintenance Management Banking Business Administration & Management Computer Engineering Technology Computer Information Administration Computer Programming and Analysis Computer-Integrated Design Criminal Justice Technology Crime Scene Technology Database Technology Dental Hygiene	35 68 14 209 22 7 0 15 29 56 **	115 20 2 * 279 8 31 0 8 15 188 **	37 63 15 3 222 33 11 29 ** 88 35 5	116 25 2 2 275 4 25 17 ** 49 150 1 87	21 54 15 3 179 42 1 68 ** 125 30 4	113 22 0 9 202 7 13 14 ** 63 143 1	27 56 19 8 172 72 ** 24 ** 173 26 **	107 11 2 13 192 13 ** 10 ** 84 143 **	15 60 21 12 193 120 ** 72 ** 267 46 **	63 16 1 12 294 18 ** 18 ** 136 147 **
1615010100 1649010401 1207020100 1506040102 1615040200 1507030600 1507030500 1615049901 1743010600 1507030601 1317010200 1610010202	Accounting Technology Architectural Design & Construction Technology Aviation Maintenance Management Banking Business Administration & Management Computer Engineering Technology Computer Information Administration Computer Programming and Analysis Computer-Integrated Design Criminal Justice Technology Crime Scene Technology Database Technology Dental Hygiene Digital Media/Multimedia Technology	35 68 14 * 209 22 7 0 15 29 56 ** 3	115 20 2 * 279 8 31 0 8 15 188 **	37 63 15 3 222 33 11 29 ** 88 35 5	116 25 2 2 275 4 25 17 ** 49 150 1 87 34	21 54 15 3 179 42 1 68 ** 125 30 4 4 88	113 22 0 9 202 7 13 14 ** 63 143 1 90 38	27 56 19 8 172 72 ** 24 ** 173 26 **	107 11 2 13 192 13 ** 10 ** 84 143 ** 78	15 60 21 12 193 120 ** 72 ** 267 46 ** 3	63 16 1 12 294 18 ** 18 ** 136 147 ** 75 47
1615010100 1649010401 1207020100 1506040102 1615040200 1507030500 1615049901 1743010300 1507030601 1317010200 1610010202 1615020200	Accounting Technology Architectural Design & Construction Technology Aviation Maintenance Management Banking Business Administration & Management Computer Engineering Technology Computer Information Administration Computer Programming and Analysis Computer-Integrated Design Criminal Justice Technology Crime Scene Technology Database Technology Dental Hygiene Digital Media/Multimedia Technology Drafting and Design Technology	35 68 14 * 209 22 7 0 15 29 56 ** 3 57	115 20 2 * 279 8 31 0 8 15 188 ** 79 24	37 63 15 3 222 33 11 29 ** 88 35 5 7	116 25 2 2 275 4 25 17 ** 49 150 1 87 34	21 54 15 3 179 42 1 68 ** 125 30 4 4 88 20	113 22 0 9 202 7 13 14 ** 63 143 1 90 38 8	27 56 19 8 172 72 ** 24 ** 173 26 ** 4 37 20	107 11 2 13 192 13 ** 10 ** 84 143 ** 78 17	15 60 21 12 193 120 ** 72 ** 267 46 ** 3 99	63 16 1 12 294 18 ** 18 ** 136 147 ** 75 47 8
1615010100 1649010401 1207020100 1506040102 1615040200 1507030600 1507030500 1615049901 1743010600 1507030601 1317010200 1610010202 1615020200 1420020203	Accounting Technology Architectural Design & Construction Technology Aviation Maintenance Management Banking Business Administration & Management Computer Engineering Technology Computer Information Administration Computer Programming and Analysis Computer-Integrated Design Criminal Justice Technology Crime Scene Technology Database Technology Dental Hygiene Digital Media/Multimedia Technology Drafting and Design Technology Early Childhood Education	35 68 14 * 209 22 7 0 15 29 56 ** 3 57 27	115 20 2 * 279 8 31 0 8 15 188 ** 79 24 7	37 63 15 3 222 33 11 29 ** 88 35 5 7 89 21	116 25 2 2 275 4 25 17 ** 49 150 1 87 34 9	21 54 15 3 179 42 1 68 ** 125 30 4 4 88 20 6	113 22 0 9 202 7 13 14 ** 63 143 1 90 38 8	27 56 19 8 172 72 ** 24 ** 173 26 ** 4 37 20 7	107 11 2 13 192 13 ** 10 ** 84 143 ** 78 17 5	15 60 21 12 193 120 ** 72 ** 267 46 ** 3 99 16	63 16 1 12 294 18 ** 18 ** 136 147 ** 75 47 8 209
1615010100 1649010401 1207020100 1506040102 1615040200 1507030600 1507030500 1615049901 1743010600 1507030601 1317010200 1610010202 1615020200 1420020203 1317020601	Accounting Technology Architectural Design & Construction Technology Aviation Maintenance Management Banking Business Administration & Management Computer Engineering Technology Computer Information Administration Computer Programming and Analysis Computer-Integrated Design Criminal Justice Technology Crime Scene Technology Database Technology Dental Hygiene Digital Media/Multimedia Technology Drafting and Design Technology Early Childhood Education Emergency Medical Services	35 68 14 * 209 22 7 0 15 29 56 ** 3 57 27 9 34	115 20 2 * 279 8 31 0 8 15 188 ** 79 24 7 161	37 63 15 3 222 33 11 29 ** 88 35 5 7 89 21 5	116 25 2 2 275 4 25 17 ** 49 150 1 87 34 9 150 15	21 54 15 3 179 42 1 68 ** 125 30 4 4 88 20 6 89	113 22 0 9 202 7 13 14 ** 63 143 1 90 38 8 163 14	27 56 19 8 172 72 ** 24 ** 173 26 ** 4 37 20 7	107 11 2 13 192 13 ** 10 ** 84 143 ** 78 17 5 174	15 60 21 12 193 120 ** 72 ** 267 46 ** 3 99 16 10 30	63 16 1 12 294 18 ** 18 ** 136 147 ** 75 47 8 209 3
1615010100 1649010401 1207020100 1506040102 1615040200 1507030600 1507030500 1615049901 1743010600 1507030601 1317010200 1610010202 1615020200 1420020203 1317020601 1615000001	Accounting Technology Architectural Design & Construction Technology Aviation Maintenance Management Banking Business Administration & Management Computer Engineering Technology Computer Information Administration Computer Programming and Analysis Computer-Integrated Design Criminal Justice Technology Crime Scene Technology Database Technology Dental Hygiene Digital Media/Multimedia Technology Drafting and Design Technology Early Childhood Education Emergency Medical Services Engineering Technology	35 68 14 * 209 22 7 0 15 29 56 ** 3 57 27 9 34	115 20 2 * 279 8 31 0 8 15 188 ** 79 24 7 161 11	37 63 15 3 222 33 11 29 ** 88 35 5 7 89 21 5	116 25 2 2 275 4 25 17 ** 49 150 1 87 34 9 150 15 15	21 54 15 3 179 42 1 68 ** 125 30 4 4 88 20 6 89 *	113 22 0 9 202 7 13 14 ** 63 143 1 90 38 8 163 14	27 56 19 8 172 72 ** 24 ** 173 26 ** 4 37 20 7	107 11 2 13 192 13 ** 10 ** 84 143 ** 78 17 5 174 8	15 60 21 12 193 120 ** 72 ** 267 46 ** 3 99 16 10 30 81	63 16 1 12 294 18 ** 18 ** 136 147 ** 75 47 8 209 3 14
1615010100 1649010401 1207020100 1506040102 1615040200 1507030600 1507030500 1615049901 1743010600 1507030601 1317010200 1610010202 1615020200 1420020203 1317020601 1615000001 1615030301	Accounting Technology Architectural Design & Construction Technology Aviation Maintenance Management Banking Business Administration & Management Computer Engineering Technology Computer Information Administration Computer Programming and Analysis Computer-Integrated Design Criminal Justice Technology Crime Scene Technology Database Technology Dental Hygiene Digital Media/Multimedia Technology Drafting and Design Technology Early Childhood Education Emergency Medical Services Engineering Technology Electronics Engineering Technology	35 68 14 * 209 22 7 0 15 29 56 ** 3 57 27 9 34 *	115 20 2 * 279 8 31 0 8 15 188 ** 79 24 7 161 11 *	37 63 15 3 222 33 11 29 ** 88 35 5 7 89 21 5 107 *	116 25 2 2 275 4 25 17 ** 49 150 1 87 34 9 150 15 **	21 54 15 3 179 42 1 68 ** 125 30 4 4 88 20 6 89 **	113 22 0 9 202 7 13 14 ** 63 143 1 90 38 8 163 14 **	27 56 19 8 172 72 ** 24 ** 173 26 ** 4 37 20 7 49 **	107 11 2 13 192 13 ** 10 ** 84 143 ** 78 17 5 174 8 *	15 60 21 12 193 120 ** 72 ** 267 46 ** 3 99 16 10 30 81 **	63 16 1 12 294 18 ** 18 ** 136 147 ** 75 47 8 209 3 14 **
1615010100 1649010401 1207020100 1506040102 1615040200 1507030600 1507030500 1615049901 1743010600 1507030601 1317010200 1610010202 1615020200 1420020203 1317020601 1615000001 1615030301 1744040102	Accounting Technology Architectural Design & Construction Technology Aviation Maintenance Management Banking Business Administration & Management Computer Engineering Technology Computer Information Administration Computer Programming and Analysis Computer-Integrated Design Criminal Justice Technology Crime Scene Technology Database Technology Dental Hygiene Digital Media/Multimedia Technology Drafting and Design Technology Early Childhood Education Emergency Medical Services Engineering Technology Electronics Engineering Technology Emergency Administration & Management	35 68 14 * 209 22 7 0 15 29 56 ** 3 57 27 9 34 *	115 20 2 * 279 8 31 0 8 15 188 ** 79 24 7 161 11 *	37 63 15 3 222 33 11 29 ** 88 35 5 7 89 21 5 107 * 59 15	116 25 2 2 275 4 25 17 ** 49 150 1 87 34 9 150 15 **	21 54 15 3 179 42 1 68 ** 125 30 4 4 88 20 6 89 **	113 22 0 9 202 7 13 14 ** 63 143 1 90 38 8 163 14 **	27 56 19 8 172 72 ** 24 ** 173 26 ** 4 37 20 7 49 **	107 11 2 13 192 13 ** 10 ** 84 143 ** 78 17 5 174 8 * 174	15 60 21 12 193 120 ** 72 ** 267 46 ** 3 99 16 10 30 81 **	63 16 1 12 294 18 ** 18 ** 136 147 ** 75 47 8 209 3 14 **
1615010100 1649010401 1207020100 1506040102 1615040200 1507030600 1507030500 1615049901 1743010600 1507030601 1317010200 1610010202 1615020200 1420020203 1317020601 1615030301 1744040102 1615030312	Accounting Technology Architectural Design & Construction Technology Aviation Maintenance Management Banking Business Administration & Management Computer Engineering Technology Computer Information Administration Computer Programming and Analysis Computer-Integrated Design Criminal Justice Technology Crime Scene Technology Database Technology Dental Hygiene Digital Media/Multimedia Technology Drafting and Design Technology Early Childhood Education Emergency Medical Services Engineering Technology Electronics Engineering Technology Emergency Administration & Management Engineering Technology	35 68 14 * 209 22 7 0 15 29 56 ** 3 57 27 9 34 *	115 20 2 * 279 8 31 0 8 15 188 ** 79 24 7 161 11 *	37 63 15 3 222 33 11 29 ** 88 35 5 7 89 21 5 107 *	116 25 2 2 275 4 25 17 ** 49 150 1 87 34 9 150 15 **	21 54 15 3 179 42 1 68 ** 125 30 4 4 88 20 6 89 **	113 22 0 9 202 7 13 14 ** 63 143 1 90 38 8 163 14 **	27 56 19 8 172 72 ** 24 ** 173 26 ** 4 37 20 7 49 **	107 11 2 13 192 13 ** 10 ** 84 143 ** 78 17 5 174 8 * ** 15 7	15 60 21 12 193 120 ** 72 ** 267 46 ** 3 99 16 10 30 81 **	63 16 1 12 294 18 ** 18 ** 136 147 ** 75 47 8 209 3 14 **
1615010100 1649010401 1207020100 1506040102 1615040200 1507030600 1507030500 1615049901 1743010600 1507030601 1317010200 1610010202 1615020200 1420020203 1317020601 1615030301 1744040102 1615030312 1715059901	Accounting Technology Architectural Design & Construction Technology Aviation Maintenance Management Banking Business Administration & Management Computer Engineering Technology Computer Information Administration Computer Programming and Analysis Computer-Integrated Design Criminal Justice Technology Crime Scene Technology Database Technology Dental Hygiene Digital Media/Multimedia Technology Drafting and Design Technology Early Childhood Education Emergency Medical Services Engineering Technology Electronics Engineering Technology Emergency Administration & Management Engineering Technology Environmental Science Technology	35 68 14 * 209 22 7 0 15 29 56 ** 3 57 27 9 34 * *	115 20 2 * 279 8 31 0 8 15 188 ** 79 24 7 161 11 *	37 63 15 3 222 33 11 29 ** 88 35 5 7 89 21 5 107 * *	116 25 2 2 275 4 25 17 ** 49 150 1 87 34 9 150 15 **	21 54 15 3 179 42 1 68 ** 125 30 4 4 88 20 6 89 ** 18 27 *	113 22 0 9 202 7 13 14 ** 63 143 1 90 38 8 163 14 **	27 56 19 8 172 72 ** 24 ** 173 26 ** 4 37 20 7 49 **	107 11 2 13 192 13 ** 10 ** 84 143 ** 78 17 5 174 8 * ** 15 7	15 60 21 12 193 120 ** 72 ** 267 46 ** 3 99 16 10 30 81 ** 42	63 16 1 12 294 18 ** 18 ** 136 147 ** 75 47 8 209 3 14 ** 17 **
1615010100 1649010401 1207020100 1506040102 1615040200 1507030600 1507030500 1615049901 1743010600 1507030601 1317010200 1610010202 1615020200 1420020203 1317020601 1615030301 1744040102 1615030312 1715059901 1743020100	Accounting Technology Architectural Design & Construction Technology Aviation Maintenance Management Banking Business Administration & Management Computer Engineering Technology Computer Information Administration Computer Programming and Analysis Computer-Integrated Design Criminal Justice Technology Crime Scene Technology Database Technology Database Technology Dental Hygiene Digital Media/Multimedia Technology Drafting and Design Technology Early Childhood Education Emergency Medical Services Engineering Technology Electronics Engineering Technology Emergency Administration & Management Engineering Technology Environmental Science Technology Fire Science Technology	35 68 14 * 209 22 7 0 15 29 56 ** 3 57 27 9 34 * *	115 20 2 * 279 8 31 0 8 15 188 ** 79 24 7 161 11 * 6 9 *	37 63 15 3 222 33 11 29 ** 88 35 5 7 89 21 5 107 * * * * * *	116 25 2 2 275 4 25 17 ** 49 150 1 87 34 9 150 15 ** 3 13 *	21 54 15 3 179 42 1 68 ** 125 30 4 4 88 20 6 89 ** 18 27 **	113 22 0 9 202 7 13 14 ** 63 143 1 90 38 8 163 14 **	27 56 19 8 172 72 ** 24 ** 173 26 ** 4 37 20 7 49 ** 11 57 11	107 11 2 13 192 13 ** 10 ** 84 143 ** 78 17 5 174 8 * ** 15 7 8 15	15 60 21 12 193 120 ** 72 ** 267 46 ** 3 99 16 10 30 81 ** 11 **	63 16 1 12 294 18 ** 18 ** 136 147 ** 75 47 8 209 3 14 ** 17 **
1615010100 1649010401 1207020100 1506040102 1615040200 1507030600 1507030500 1615049901 1743010600 1507030601 1317010200 1610010202 1615020200 1420020203 1317020601 1615030301 1744040102 1615030312 1715059901 1743020100 1312030100	Accounting Technology Architectural Design & Construction Technology Aviation Maintenance Management Banking Business Administration & Management Computer Engineering Technology Computer Information Administration Computer Programming and Analysis Computer-Integrated Design Criminal Justice Technology Crime Scene Technology Database Technology Database Technology Dental Hygiene Digital Media/Multimedia Technology Drafting and Design Technology Early Childhood Education Emergency Medical Services Engineering Technology Electronics Engineering Technology Emergency Administration & Management Engineering Technology Environmental Science Technology Fire Science Technology Funeral Services	35 68 14 * 209 22 7 0 15 29 56 ** 3 57 27 9 34 * * *	115 20 2 * 279 8 31 0 8 15 188 ** 79 24 7 161 11 * 6 9 * *	37 63 15 3 222 33 11 29 ** 88 35 5 7 89 21 5 107 * * * * * *	116 25 2 2 275 4 25 17 ** 49 150 1 87 34 9 150 15 * * 3 13 * *	21 54 15 3 179 42 1 68 ** 125 30 4 4 88 20 6 89 * * * * * * * * * * * * *	113 22 0 9 202 7 13 14 ** 63 143 1 90 38 8 163 14 ** 17 17 35	27 56 19 8 172 72 ** 24 ** 173 26 ** 4 37 20 7 49 ** 11 57 11 131 40	107 11 2 13 192 13 ** 10 ** 84 143 ** 78 17 5 174 8 * * 15 7 8 15 48	15 60 21 12 193 120 ** 72 ** 267 46 ** 3 99 16 10 30 81 ** 11 **	63 16 1 12 294 18 ** 18 ** 136 147 ** 75 47 8 209 3 14 ** 17 ** 28 10 53
1615010100 1649010401 1207020100 1506040102 1615040200 1507030500 1615049901 1743010300 1507030601 1317010200 1615020200 1420020203 1317020601 1615030301 1744040102 1615030312 1715059901 1743020100 1312030100 1317050600	Accounting Technology Architectural Design & Construction Technology Aviation Maintenance Management Banking Business Administration & Management Computer Engineering Technology Computer Information Administration Computer Programming and Analysis Computer-Integrated Design Criminal Justice Technology Crime Scene Technology Database Technology Dental Hygiene Digital Media/Multimedia Technology Drafting and Design Technology Early Childhood Education Emergency Medical Services Engineering Technology Electronics Engineering Technology Emergency Administration & Management Engineering Technology Environmental Science Technology Fire Science Technology Funeral Services Health Information Management	35 68 14 * 209 22 7 0 15 29 56 ** 3 57 27 9 34 * * * 110 16 4	115 20 2 * 279 8 31 0 8 15 188 ** 79 24 7 161 11 * 6 9 * *	37 63 15 3 222 33 11 29 ** 88 35 5 7 89 21 5 107 * * * * * * * * * * * * * * * * * * *	116 25 2 2 275 4 25 17 ** 49 150 1 87 34 9 150 15 * * 3 13 * *	21 54 15 3 179 42 1 68 *** 125 30 4 4 88 20 6 89 ** ** 18 27 ** ** 18 29 40 40 40 40 40 40 40 40 40 40	113 22 0 9 202 7 13 14 ** 63 143 1 90 38 8 163 14 ** 17 17 35 86	27 56 19 8 172 72 ** 24 ** 173 26 ** 4 37 20 7 49 ** 11 57 11 131 40	107 11 2 13 192 13 ** 10 ** 84 143 ** 78 17 5 174 8 * ** 15 7 8 15 48 103	15 60 21 12 193 120 ** 72 ** 267 46 ** 3 99 16 10 30 81 ** 11 **	63 16 1 12 294 18 ** 18 ** 136 147 ** 75 47 8 209 3 14 ** 17 ** 28 10 53 108
1615010100 1649010401 1207020100 1506040102 1615040200 1507030500 1615049901 1743010300 1507030601 1317010200 1615020200 1420020203 1317020601 1615030301 1744040102 1615030312 1715059901 1743020100 1312030100 1317050600 1206079900	Accounting Technology Architectural Design & Construction Technology Aviation Maintenance Management Banking Business Administration & Management Computer Engineering Technology Computer Information Administration Computer Programming and Analysis Computer-Integrated Design Criminal Justice Technology Crime Scene Technology Database Technology Dental Hygiene Digital Media/Multimedia Technology Drafting and Design Technology Early Childhood Education Emergency Medical Services Engineering Technology Electronics Engineering Technology Emergency Administration & Management Engineering Technology Environmental Science Technology Fire Science Technology Funeral Services Health Information Management Hospitality and Tourism Management	35 68 14 * 209 22 7 0 15 29 56 ** 3 57 27 9 34 * * * * * * * * * * * * * * * * * *	115 20 2 * 279 8 31 0 8 15 188 ** 79 24 7 161 11 * * * 20 27 53 82	37 63 15 3 222 33 11 29 ** 88 35 5 7 89 21 5 5 107 * * * * * * * * * * * * * * * * * * *	116 25 2 2 275 4 25 17 ** 49 150 1 87 34 9 150 15 * * * * * * * * * * * * * * * * * *	21 54 15 3 179 42 1 68 *** 125 30 4 4 88 20 6 89 ** ** ** 18 20 30 40 40 40 40 40 40 40 40 40 4	113 22 0 9 202 7 13 14 ** 63 143 1 90 38 8 163 14 ** 17 17 35 86 65	27 56 19 8 172 72 ** 24 ** 173 26 ** 4 37 20 7 49 ** ** 11 57 11 131 40 17 42	107 11 2 13 192 13 ** 10 ** 84 143 ** 78 17 5 174 8 * ** 15 7 8 15 48 103 70	15 60 21 12 193 120 ** 72 ** 267 46 ** 3 99 16 10 30 81 ** 42 149 43 10 50	63 16 1 12 294 18 ** 18 ** 136 147 ** 75 47 8 209 3 14 ** 17 ** 28 10 53 108 80
1615010100 1649010401 1207020100 1506040102 1615040200 1507030600 1507030500 1615049901 1743010600 1507030601 1317010200 1615020200 1420020203 1317020601 1615030301 1744040102 1615030312 1715059901 1743020100 1312030100 1317050600 1206079900 1317040600	Accounting Technology Architectural Design & Construction Technology Aviation Maintenance Management Banking Business Administration & Management Computer Engineering Technology Computer Information Administration Computer Programming and Analysis Computer-Integrated Design Criminal Justice Technology Crime Scene Technology Database Technology Dental Hygiene Digital Media/Multimedia Technology Drafting and Design Technology Early Childhood Education Emergency Medical Services Engineering Technology Electronics Engineering Technology Emergency Administration & Management Engineering Technology Environmental Science Technology Fire Science Technology Funeral Services Health Information Management Hospitality and Tourism Management Human Services	35 68 14 * 209 22 7 0 15 29 56 ** 3 57 27 9 34 * * * * * * * * * * * * * * * * * *	115 20 2 * 279 8 31 0 8 15 188 ** 79 24 7 161 11 * * * 20 27 53 82 98	37 63 15 3 222 33 11 29 ** 88 35 5 7 89 21 5 5 107 * * * * * * * * * * * * * * * * * * *	116 25 2 2 275 4 25 17 ** 49 150 1 87 34 9 150 15 * * * * * * * * * * * * * * * * * *	21 54 15 3 179 42 1 68 *** 125 30 4 4 88 20 6 89 ** ** ** 18 20 30 40 40 40 40 40 40 40 40 40 4	113 22 0 9 202 7 13 14 ** 63 143 1 90 38 8 163 14 ** 17 17 35 86 65 117	27 56 19 8 172 72 ** 24 ** 173 26 ** 4 37 20 7 49 ** ** 11 57 11 131 40 17 42 41	107 11 2 13 192 13 ** 10 ** 84 143 ** 78 17 5 174 8 * ** 15 7 8 15 48 103 70 147	15 60 21 12 193 120 ** 72 ** 267 46 ** 3 99 16 10 30 81 ** ** 42 149 43 10 50 72	63 16 1 12 294 18 ** 18 ** 136 147 ** 75 47 8 209 3 14 ** 17 ** 28 10 53 108 80 228
1615010100 1649010401 1207020100 1506040102 1615040200 1507030500 1615049901 1743010600 1507030601 1317010200 1615020200 1420020203 1317020601 1615030301 1744040102 1615030312 1715059901 1743020100 1312030100 1317050600 1206079900 1317040600 0606200101	Accounting Technology Architectural Design & Construction Technology Aviation Maintenance Management Banking Business Administration & Management Computer Engineering Technology Computer Information Administration Computer Programming and Analysis Computer-Integrated Design Criminal Justice Technology Crime Scene Technology Database Technology Dental Hygiene Digital Media/Multimedia Technology Darfting and Design Technology Early Childhood Education Emergency Medical Services Engineering Technology Electronics Engineering Technology Emergency Administration & Management Engineering Technology Environmental Science Technology Fire Science Technology Funeral Services Health Information Management Huspitality and Tourism Management Human Services Industrial Management Technology	35 68 14 * 209 22 7 0 15 29 56 ** 3 57 27 9 34 * * * * * * * * * * * * * * * * * *	115 20 2 * 279 8 31 0 8 15 188 ** 79 24 7 161 11 * * 20 27 53 82 98 6	37 63 15 3 222 33 11 29 ** 88 35 5 7 89 21 5 107 * * * * * * * * * * * * * * * * * * *	116 25 2 2 275 4 25 17 ** 49 150 1 87 34 9 150 15 * * * * * * * * * * * * * * * * * *	21 54 15 3 179 42 1 68 ** 125 30 4 4 88 20 6 89 * * * * * * * * * * * * *	113 22 0 9 202 7 13 14 ** 63 143 1 90 38 8 163 14 ** 17 1 17 35 86 65 117 0	27 56 19 8 172 72 ** 24 ** 173 26 ** 4 37 20 7 49 ** ** 111 57 111 131 40 17 42 41 8	107 11 2 13 192 13 ** 10 ** 84 143 ** 78 17 5 174 8 * ** 15 7 8 15 48 103 70 147 2	15 60 21 12 193 120 ** 72 ** 267 46 ** 3 99 16 10 30 81 ** ** 42 149 43 10 50 72 13	63 16 1 12 294 18 ** 18 ** 136 147 ** 75 47 8 209 3 14 ** 17 ** 28 10 53 108 80 228 6
1615010100 1649010401 1207020100 1506040102 1615040200 1507030600 1507030500 1615049901 1743010600 1507030601 1317010200 1615020200 1420020203 1317020601 1615030301 1744040102 1615030312 1715059901 1743020100 1312030100 1317050600 1206079900 1317040600 0606200101 1650040200	Accounting Technology Architectural Design & Construction Technology Aviation Maintenance Management Banking Business Administration & Management Computer Engineering Technology Computer Information Administration Computer Programming and Analysis Computer-Integrated Design Criminal Justice Technology Crime Scene Technology Database Technology Dental Hygiene Digital Media/Multimedia Technology Drafting and Design Technology Early Childhood Education Emergency Medical Services Engineering Technology Electronics Engineering Technology Emergency Administration & Management Engineering Technology Environmental Science Technology Fire Science Technology Fire Science Technology Funeral Services Health Information Management Husan Services Industrial Management Technology Graphic Design Technology Graphic Design Technology Graphic Design Technology	35 68 14 * 209 22 7 0 15 29 56 ** 3 57 27 9 34 * * * * * * * * * * * * * * * * * *	115 20 2 * 279 8 31 0 8 15 188 ** 79 24 7 161 11 * 20 27 53 82 98 6 59	37 63 15 3 222 33 11 29 ** 88 35 5 7 89 21 5 107 * * * * * * * * * * * * * * * * * * *	116 25 2 2 275 4 25 17 ** 49 150 1 87 34 9 150 15 * * * * * * * * * * * * * * * * * *	21 54 15 3 179 42 1 68 ** 125 30 4 4 88 20 6 89 * * * * * * * * * * * * *	113 22 0 9 202 7 13 14 ** 63 143 1 90 38 8 163 14 ** 17 17 35 86 65 117 0 **	27 56 19 8 172 72 ** 24 ** 173 26 ** 4 37 20 7 49 ** ** 111 57 111 131 40 17 42 41 8 **	107 11 2 13 192 13 ** 10 ** 84 143 ** 78 17 5 174 8 * ** 15 7 8 15 48 103 70 147 2 **	15 60 21 12 193 120 ** 72 ** 267 46 ** 3 99 16 10 30 81 ** ** 42 149 43 10 50 72 13 **	63 16 1 12 294 18 ** 18 ** 136 147 ** 75 47 8 209 3 14 ** 17 ** 28 10 53 108 80 228 6 **
1615010100 1649010401 1207020100 1506040102 1615040200 1507030600 1507030500 1615049901 1743010600 1507030601 1317010200 1615020200 1420020203 1317020601 1615030301 1744040102 1615030312 1715059901 174302100 1312030100 1317050600 1206079900 1317040600 0606200101 1650040200 1507039902	Accounting Technology Architectural Design & Construction Technology Aviation Maintenance Management Banking Business Administration & Management Computer Engineering Technology Computer Information Administration Computer Programming and Analysis Computer-Integrated Design Criminal Justice Technology Crime Scene Technology Database Technology Dental Hygiene Digital Media/Multimedia Technology Drafting and Design Technology Early Childhood Education Emergency Medical Services Engineering Technology Electronics Engineering Technology Emergency Administration & Management Engineering Technology Environmental Science Technology Fire Science Technology Funeral Services Health Information Management Human Services Industrial Management Technology Graphic Design Technology Internet Services Technology	35 68 14 * 209 22 7 0 15 29 56 ** 3 57 27 9 34 * * * * * * * * * * * * * * * * * *	115 20 2 * 279 8 31 0 8 15 188 ** 79 24 7 161 11 * 20 27 53 82 98 6 59 21	37 63 15 3 222 33 11 29 ** 88 35 5 7 89 21 5 107 * * * * * * * * * * * * * * * * * * *	116 25 2 275 4 25 17 ** 49 150 1 87 34 9 150 15 * * * * * * * * * * * * *	21 54 15 3 179 42 1 68 ** 125 30 4 4 88 20 6 89 * * * * * * * * * * * * *	113 22 0 9 202 7 13 14 ** 63 143 1 90 38 8 163 14 ** 17 17 35 86 65 117 0 ** 24	27 56 19 8 172 72 ** 24 ** 173 26 ** 4 37 20 7 49 ** ** 11 57 11 131 40 17 42 41 8 ** 13	107 11 2 13 192 13 ** 10 ** 84 143 ** 78 17 5 174 8 * ** 15 7 8 15 48 103 70 147 2 ** 6	15 60 21 12 193 120 ** 72 ** 267 46 ** 3 99 16 10 30 81 ** ** 42 149 43 10 50 72 13 **	63 16 1 12 294 18 ** 18 ** 136 147 ** 75 47 8 209 3 14 ** 17 ** 28 10 53 108 80 228 6 ** 13
1615010100 1649010401 1207020100 1506040102 1615040200 1507030600 1507030500 1615049901 1743010300 1507030601 1317010200 1615020200 1420020203 1317020601 1615030301 1744040102 1615030312 1715059901 1743020100 1312030100 1317050600 1206079900 1317040600 0606200101 1650040200 1507039902 1317030900	Accounting Technology Architectural Design & Construction Technology Aviation Maintenance Management Banking Business Administration & Management Computer Engineering Technology Computer Information Administration Computer Programming and Analysis Computer-Integrated Design Criminal Justice Technology Crime Scene Technology Database Technology Dental Hygiene Digital Media/Multimedia Technology Drafting and Design Technology Early Childhood Education Emergency Medical Services Engineering Technology Electronics Engineering Technology Emergency Administration & Management Engineering Technology Environmental Science Technology Fire Science Technology Funeral Services Health Information Management Hospitality and Tourism Management Human Services Industrial Management Technology Graphic Design Technology Internet Services Technology Medical Laboratory Technology	35 68 14 * 209 22 7 0 15 29 56 ** 3 57 27 9 34 * * * * * * * * * * * * * * * * * *	115 20 2 * 279 8 31 0 8 15 188 ** 79 24 7 161 11 * 20 27 53 82 98 6 59	37 63 15 3 222 33 11 29 ** 88 35 5 7 89 21 5 107 * * * * * * * * * * * * * * * * * * *	116 25 2 2 275 4 25 17 ** 49 150 1 87 34 9 150 15 * * * * * * * * * * * * * * * * * *	21 54 15 3 179 42 1 68 ** 125 30 4 4 88 20 6 89 ** ** 18 27 ** 18 29 9 38 30 40 40 40 40 40 40 40 40 40 4	113 22 0 9 202 7 13 14 ** 63 143 1 90 38 8 163 144 *  17 17 35 86 65 117 0 ** 24 38	27 56 19 8 172 72 *** 24 ** 4 37 20 7 49 ** ** 11 57 11 131 40 17 42 41 8 ** 13 10	107 11 2 13 192 13 ** 10 ** 84 143 ** 78 17 5 174 8 * ** 15 7 8 15 48 103 70 147 2 ** 6 37	15 60 21 12 193 120 ** 72 ** 267 46 ** 3 99 16 10 30 81 ** ** 42 149 43 10 50 72 13 **	63 16 1 12 294 18 ** 18 ** 136 147 ** 75 47 8 209 3 14 ** 17 ** 28 10 53 108 80 228 6 ** 13 29
1615010100 1649010401 1207020100 1506040102 1615040200 1507030600 1507030500 1615049901 1743010300 1507030601 1317010200 1615020200 1420020203 1317020601 1615030301 1744040102 1615030301 1744040102 1615030301 1744040102 1615030301 17450600 1312030100 1312030100 1317050600 1206079900 1317040600 0606200101 1650040200 1507039902 1317030900 1650099900	Accounting Technology Architectural Design & Construction Technology Aviation Maintenance Management Banking Business Administration & Management Computer Engineering Technology Computer Information Administration Computer Programming and Analysis Computer-Integrated Design Criminal Justice Technology Crime Scene Technology Database Technology Dental Hygiene Digital Media/Multimedia Technology Drafting and Design Technology Early Childhood Education Emergency Medical Services Engineering Technology Electronics Engineering Technology Emergency Administration & Management Engineering Technology Environmental Science Technology Fire Science Technology Funeral Services Health Information Management Human Services Industrial Management Technology Graphic Design Technology Internet Services Technology	35 68 14 * 209 22 7 0 15 29 56 ** 3 57 27 9 34 * * * * * * * * * * * * * * * * * *	115 20 2 * 279 8 31 0 8 15 188 ** 79 24 7 161 11 * 20 27 53 82 98 6 59 21 39	37 63 15 3 222 33 11 29 ** 88 35 5 7 89 21 5 107 * * * * * * * * * * * * * * * * * * *	116 25 2 275 4 25 17 ** 49 150 1 87 34 9 150 15 * * * * * * * * * * * * *	21 54 15 3 179 42 1 68 ** 125 30 4 4 88 20 6 89 * * * * * * * * * * * * *	113 22 0 9 202 7 13 14 ** 63 143 1 90 38 8 163 14 ** 17 17 35 86 65 117 0 ** 24	27 56 19 8 172 72 ** 24 ** 173 26 ** 4 37 20 7 49 ** ** 11 57 11 131 40 17 42 41 8 ** 13	107 11 2 13 192 13 ** 10 ** 84 143 ** 78 17 5 174 8 * ** 15 7 8 15 48 103 70 147 2 ** 6	15 60 21 12 193 120 ** 72 ** 267 46 ** 3 99 16 10 30 81 ** ** 42 149 43 10 50 72 13 **	63 16 1 12 294 18 ** 18 ** 136 147 ** 75 47 8 209 3 14 ** 17 ** 28 10 53 108 80 228 6 ** 13

Continued on Next Page

#### **TABLE 18 Continued**

		TABLE	18 Conti	nued							
Florida		F	'all 2006	F	all 2007	F	all 2008	F	all 2009	F	all 2010
CIP Code	ASSOCIATE IN SCIENCE DEGREES (AAS/AS)		Female	Male	Female		Female		Female		Female
	Nursing, R.N.	102	506	120	624	122	646	118	600	133	606
	Manufacturing Technology	9	6	2	2	**	**	**	**	**	**
	Paralegal Studies	27	141	38	168	28	149	22	164	30	207
	Parks & Leisure Service Technology	6	1	9	5	13	9	20	9	18	15
	Photographic Technology	*	*	*	*	*	*	5	14	6	30
1317081500	Physical Therapist Assistant	36	71	31	91	35	74	24	59	30	56
1317020900	Radiography	24	25	27	35	24	45	16	41	14	32
	Respiratory Care	11	12	16	28	16	32	13	31	14	26
	Sign Language Interpretation	8	75	8	78	7	61	5	86	13	96
	Technology Management	*	*			23		38			
				12	5	_	6		10	45	25
1317051200	Veterinary Technology	14	255	11	262	13	256	16	288	14	287
	Total Inactive Associate in Science Degrees	409	187	227	119	218	131	253	103	173	55
	TOTAL ASSOCIATE IN SCIENCE DEGREES	1601	2656	1770	2849	1652	2717	1752	2755	2278	3134
AD	VANCED TECHNICAL CERTIFICATES (ATC)	Molo	Female	Molo	Female	Molo	Female	Molo	Female	Molo	Female
	Critical Care	Male 1	6	0	2	0	0	0	2	Niaie 1	5
		1						-		1	
	Emergency Care	1	0	2	2	2	2	1	0	0	1
	Sepsis Awareness and Education	0	0	1	2	0	0	0	0	0	0
0317051266	Veterinary Hospital Management	0	3	**	**	**	**	**	**	**	**
	Total Inactive Advanced Technical Certificates	2	0	0	4	0	0	0	0	0	2
TOT	AL ADVANCED TECHNICAL CERTIFICATES	4	9	3	10	2	2	1	2	1	8
	TECHNICAL CERTIFICATES (PSVC)	Molo	Female	Molo	Female	Molo	Female	Molo	Female	Molo	Female
0507010103	Accounting Applications	4	10	2	20	1	19	6	17	5	8
	Addiction Studies	*	*	*	*	*	*	*	*	3	0
				**	**	**	**				
	AutoCAD Foundations Technology	14	7					0	0	0	0
0506180101	Business Administration	7	13	10	46	5	38	9	28	6	21
0615030304	Cable Installation	18	8	0	2	0	0	0	0	0	0
0615040201	Cisco Certified Network Associate	11	1	12	0	9	0	4	0	3	0
	Computer Programming Specialist	**	**	**	**	**	**	**	**	5	2
	Computer Specialist	*	*	*	*	*	*	20	5	26	5
		*	*								
	Computer-Aided Design and Drafting			4	1	0	0	0	0	0	0
	Crime Scene Technology	21	106	16	60	36	16	27	9	21	26
0650040204	Desktop Designer	2	3	4	4	**	**	**	**	**	**
0610010207	Digital Media/Multimedia Production	1	1	3	0	1	2	0	2	0	1
	Digital Media/Multimedia Video Production	1	1	6	1	5	1	2	1	5	0
	Drafting and Architectural Design Technology	27	6	25	12	23	4	17	5	15	2
		118	44	192	47		17	2	2	0	
0506120101						66					0
	E-Business Security	10	3	0	0	0	0	0	0	0	0
	Emergency Administration & Management	6	2	12	5	4	2	10	5	3	2
0615061304	Engineering Support Specialist	*	*	*	*	3	2	6	2	5	0
0743020202	Fire Company Management	*	*	*	*	*	*	36	5	33	2
	Fire Inspector II	0	0	3	0	0	0	**	**	**	**
	Fire Officer II	7	1	5	1	1	0	**	**	**	**
		10			1	1		1	4	4	2
	Food and Beverage Management	10	7	6	6	4	6	1	4	4	2
	Gang Investigations	*	*	*	*	0	0	0	0	1	0
0317050611	Healthcare Informatics	*	*	*	*	1	5	27	66	11	23
0744040104	Homeland Security	*	*	0	0	3	0	3	2	2	4
0506120104	Information Technology (IT) Security	6	2	11	1	2	0	0	0	**	**
	Information Technology Analyst	**	**	11	8	14	8	0	0	0	0
	Information Technology Management	*	*	9	1	9	0	**	**	**	**
	Information Technology Specialist	5	12	16	9	4	10	0	0	0	0
	Information Technology Technician	19	6	0	1	0	0	4	0	4	1
0650040203	Interactive Media Support	*	*	*	*	*	*	1	0	0	3
0615070203	Lean Six Sigma Green Belt	*	*	13	4	4	3	5	5	7	4
	Management / Leadership	*	*	*	*	*	*	*	*	2	0
	Medical Coder	12	73	7	81	4	67	8	68	8	81
	Medical Quality Systems	*	*	*	*	2	1	1	0	1	2
	Microsoft Certified Application Developer	2	1	0	0	0	0	0	0	0	0
	Microsoft Certified Database Administrator	2	1	**	**	**	**	**	**	**	**
	Microsoft Certified Office Specialist	1	9	1	9	2	4	0	0	0	0
0506120103	Microsoft Certified Solution Developer	5	3	0	0	0	0	0	0	0	0
	Multimedia Instructional Technology	20	12	53	10	12	3	1	0	1	0
	Network Communications (WAN)	7	0	**	**	**	**	**	**	**	**
	Oracle Certified Database Administrator	2	0	0		**	**	**	**	**	**
					1	**	**	**	**	**	**
	Oracle Certified Developer	4	1	1	1						
0317020600		21	5	87	15	85	12	98	11	78	14
	Plumbing Assistant	5	1	5	0	6	1	0	0	0	0
0000000000	Rooms Division Management	0	7	1	4	0	6	1	4	1	6
02060/9902	Rooms Division Management	U	,	-							

Continued on Next Page Fact Book 2011-12

#### **TABLE 18 Continued**

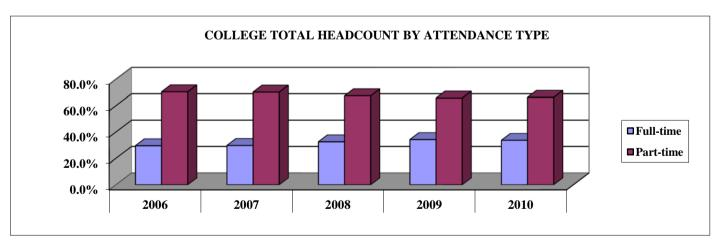
Florida	F	all 2006	F	all 2007	F	all 2008	F	all 2009	F	all 2010
CIP Code TECHNICAL CERTIFICATES (PSVC)		Female	Male	Female	Male	Female	Male	Female	Male	Female
0615070202 Six Sigma Black Belt	*	*	12	8	7	1	3	1	4	5
0317070104 Veterinary Hospital Management	0	24	**	**	**	**	**	**	**	**
0507039903 Web Development Specialist	*	*	7	3	10	5	7	2	14	19
Total Inactive Technical Certificates	164	120	147	103	110	49	72	43	82	34
TOTAL TECHNICAL CERTIFICATES	532	490	681	464	433	282	371	287	350	267
APPLIED TECHNOLOGY DIPLOMAS (ATD)	Male	Female								
0317040501 Associate Addiction Professional	11	14	6	4	6	9	5	13	**	**
0317020503 Emergency Medical Technician	46	14	78	29	59	11	55	14	53	17
0317040501 Maternal & Child Health	0	6	0	3	0	7	0	3	**	**
0317040501 Youth Development Professional	1	1	0	1	2	1	3	0	**	**
Total Inactive Applied Technical Diplomas	3	29	5	21	6	7	4	6	12	23
TOTAL APPLIED TECHNOLOGY DIPLOMAS	61	64	89	58	73	35	67	36	65	40
VOCATIONAL CERTIFICATES (PSAV)		Female		Female	Male	Female		Female	Male	Female
0743010200 Basic Correctional Officer	17	14	15	6	1	1	0	1	1	2
0743010702 Basic Crossover Law Corrections-Enforcement	0	0	0	0	0	0	5	2	24	10
0743010205 Basic Crossover Law Enforcement-Corrections	0	0	0	0	0	0	3	1	0	0
0743020300 Basic Firefighting I	0	1	0	0	2	0	0	0	31	1
0743020300 Basic Firefighting II	29	0	8	3	1	1	28	1	46	0
0743010700 Basic Law Enforcement Officer	27	5	32	4	45	7	64	11	100	19
Total Inactive Vocational Certificates	12	0	12	0	12	0	9	0	0	0
TOTAL VOCATIONAL CERTIFICATES	85	20	67	13	61	9	109	16	202	32
TECHNICAL PRE-LIMITED PROGRAMS		Female	Male	Female		Female		Female		Female
1317010200 Pre-Dental Hygiene	8	183	7	176	12	175	19	194	20	237
1317020601 Pre-Emergency Medical Services	85	40	98	41	74	33	126	36	160	50
0317020503 Pre-Emergency Medical Technician (ATD)	12	1	12	3	7	1	3	1	7	1
1312030100 Pre-Funeral Services	37	52	36	48	27	47	36	46	53	64
1317050600 Pre-Health Information Management	7	83	4	76	9	75	107	11	22	179
1317050600 Pre-Healthcare Informatics	*	*	*	*	2	3	8	47	12	50
0317050607 Pre-Medical Coder (Certificate)	4	26	1	25	1	19	3	35	6	54
1317030900 Pre-Medical Lab Technician	16	40	17	42	11	44	21	55	30	68
1318110100 Pre-Nursing	174	1021	165	1142	207	1208	287	1713	365	2128
1317081500 Pre-Physical Therapist Assistant	35	84	58	115	76	102	122	180	161	235
1317020900 Pre-Radiography	71	177	84	185	80	189	111	215	140	237
1317081800 Pre-Respiratory Care	15	21	12	22	14	29	24	40	21	45
1317051200 Pre-Veterinary Technology	25	192	29	185	21	155	17	171	24	206
TOTAL TECHNICAL PRE-LIMITED PROGRAMS	489	1920	523	2060	541	2080	884	2744	1021	3554

Department of Institutional Research and Effectiveness Source: Student Database, AA-1A Report Revised: 12/2/11

<sup>\*</sup>Program Did Not Exist
\*\*Program deletion occurred. Enrollment now shown with inactive programs for the next five years

TABLE 19
END OF FALL HEADCOUNT ENROLLMENT BY TYPE OF ATTENDANCE
CREDIT STUDENTS

		20	06	20	07	20	08	20	09	20	10
LOWER DIVISION		#	%	#	%	#	%	#	%	#	%
Clearwater	Full-time	1858	28.8%	1924	29.4%	2107	32.2%	2287	33.3%	2379	34.0%
	Part-time	4588	71.2%	4623	70.6%	4436	67.8%	4571	66.7%	4627	66.0%
St. Petersburg/Gibbs	Full-time	2669	27.0%	2688	27.3%	2866	30.3%	3192	31.5%	3420	31.0%
	Part-time	7210	73.0%	7163	<b>72.7%</b>	6582	69.7%	6936	68.5%	7595	69.0%
Seminole	Full-time	899	29.8%	1017	30.7%	1240	33.3%	1615	36.8%	1688	34.6%
	Part-time	2120	70.2%	2294	69.3%	2479	66.7%	2768	63.2%	3194	65.4%
Tarpon Springs	Full-time	1353	32.8%	1413	32.8%	1708	37.3%	1954	39.7%	1929	38.4%
1 1 0	Part-time	2778	67.2%	2894	67.2%	2874	<b>62.7%</b>	2969	60.3%	3092	61.6%
TOTAL LOWER DIVISION	Full-time	6779	28.9%	7042	29.3%	7921	32.6%	9048	34.4%	9416	33.7%
	Part-time	16696	71.1%	16974	<b>70.7%</b>	16371	67.4%	17244	65.6%	18508	66.3%
UPPER DIVISION											
Clearwater	Full-time	210	39.1%	223	35.5%	246	32.1%	320	33.3%	353	34.4%
Clearwater	Part-time	327	60.9%	406	64.5%	520	67.9%	642	66.7%	674	65.6%
Ct. Determinance/Cilche											
St. Petersburg/Gibbs	Full-time Part-time	244 513	32.2% 67.8%	265 635	29.4% 70.6%	347 870	28.5% 71.5%	419 1079	28.0% 72.0%	496 1188	29.5% 70.5%
Seminole	Full-time	47	35.9%		31.4%	91	30.6%	172	35.9%	216	
	Part-time	84	64.1%	118	68.6%	206	69.4%	307	64.1%	393	64.5%
Tarpon Springs	Full-time	197	48.5%	199	44.4%	218	39.9%	269	42.2%	270	39.0%
	Part-time	209	51.5%	249	55.6%	329	60.1%	369	57.8%	423	61.0%
TOTAL UPPER DIVISION	Full-time	698	38.1%	741	34.5%	902	31.9%	1180	33.0%	1335	33.3%
	Part-time	1133	61.9%	1408	65.5%	1925	68.1%	2397	67.0%	2678	66.7%
COLLEGE TOTAL	Full-time	7477	29.5%	7783	29.7%	8823	32.5%	10228	34.2%	10751	33.7%
	Part-time	17829	70.5%	18382	70.3%	18296	67.5%	19641	65.8%	21186	66.3%



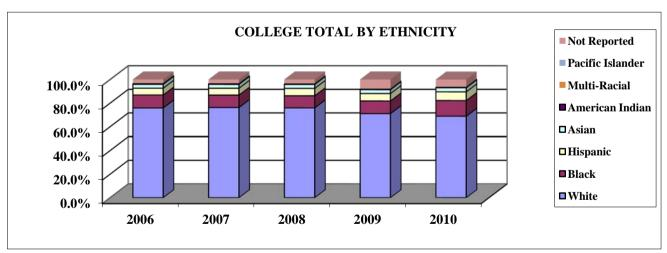
Note: Students with an unknown home campus are excluded.

Department of Institutional Research and Effectiveness

Source: Student Database Revised: 7/15/11

TABLE 20
END OF FALL HEADCOUNT ENROLLMENT BY DIVISION AND ETHNICITY
CREDIT STUDENTS

	20	06	200	07	200	08	200	09	201	0*
LOWER DIVISION	#	%	#	%	#	%	#	%	#	%
White	17728	<b>75.5%</b>	18270	76.1%	18386	<b>75.7%</b>	18521	<b>70.4%</b>	19009	68.1%
Black	2624	11.2%	2553	10.6%	2519	10.4%	2813	10.7%	3774	13.5%
Hispanic	1364	5.8%	1377	<b>5.7%</b>	1508	6.2%	1675	6.4%	2115	7.6%
Asian	792	3.4%	800	3.3%	848	3.5%	891	3.4%	979	3.5%
American Indian	107	0.5%	112	0.5%	92	0.4%	111	0.4%	124	0.4%
Multi-Racial									17	0.1%
Pacific Islander									93	0.3%
Not Reported	860	3.7%	904	3.8%	939	3.9%	2281	8.7%	1813	6.5%
TOTAL LOWER DIVISION	23475		24016		24292		26292		27924	
UPPER DIVISION										
White	1482	80.9%	1692	<b>78.7%</b>	2213	<b>78.3%</b>	2719	<b>76.0%</b>	2998	<b>74.7%</b>
Black	162	8.8%	203	9.4%	270	9.6%	387	10.8%	459	11.4%
Hispanic	86	4.7%	137	6.4%	186	6.6%	207	5.8%	250	6.2%
Asian	43	2.3%	63	2.9%	63	2.2%	90	2.5%	113	2.8%
American Indian	16	0.9%	9	0.4%	16	0.6%	12	0.3%	8	0.2%
Multi-Racial									0	0.0%
Pacific Islander									1	0.0%
Not Reported	42	2.3%	45	2.1%	79	2.8%	162	4.5%	184	4.6%
TOTAL UPPER DIVISION	1831		2149		2827		3577		4013	
COLLEGE TOTAL	25306		26165		27119		29869		31937	



Note: Students with an unknown home campus are excluded.

Department of Institutional Research and Effectiveness

Source: Student Database

Revised: 7/15/11

<sup>\*</sup>Additional race categories were added in 2010.

TABLE 21
END OF FALL HEADCOUNT BY DEGREE PROGRAM CODE AND ETHNICITY

END OF FALL HEADCOUNT BY													
Florida		_	Fall		_	m		_		ll 2010		_	
CIP Code BACCALAUREATE DEGREES (BAS, BS)	<b>W</b> 52	16	H	<u>A</u>	<u> 0</u>	Total 85	38	<b>B</b>	<b>H</b> 5	A 7	<u>M</u>	0	Total 60
T105208010 Banking 1102060101 Biology	32	*	6 *	*	*	0	105	11	5	3	0	6	130
1105202010 Business Administration	20	3	2	0	1	26	136	16	12	6	ő	5	175
1101313030 Business Technology Education	3	0	1	1	0	5	4	0	1	0	0	0	5
1105106020 Dental Hygiene	111	9	9	3	11	143	76	11	17	5	0	12	121
1101399990 Educational Studies	112	25	8	2	1	148	133	35	12	2	0	3	185
1101312020 Elementary Education	230	10	13	3	9	265	230	6	15	4	0	6	261
1101310010 Exceptional Student Education	131	7	6	0	7	151	102	4	5	1	0	6	118
1105122111 Health Services Administration	168	62	20	2	10	262	265	85	25	11	0	13	399
1105211010 International Business 1105202990 Management and Organizational Leadership	150 342	20 52	23 29	11	13 15	217 444	116 358	13 63	17 32	13 10	0	12 15	171 478
1101313112 Middle Grades Mathematics Education 5-9	542	0	1	0	0	6	10	0	0	0	0	0	10
1101313165 Middle Grades General Science Education 5-9	8	0	0	0	0	8	8	0	0	0	ő	1	9
1105138012 Nursing - Registered Nursing	370	69	31	25	20	515	448	94	36	28	0	27	633
1105123070 Orthotics & Prosthetics	42	2	2	0	1	47	44	2	2	5	0	2	55
1102203022 Paralegal Studies	96	15	9	1	4	125	114	23	9	1	0	4	151
1104404010 Public Policy & Administration	*	*	*	*	*	0	2	0	0	0	0	0	2
1104399990 Public Safety Administration	193	33	10	4	11	251	215	42	13	3	0	19	292
1101313220 Secondary Biology Teacher Education	10	0	0	0	1	11	13	0	0	0	0	1	14 22
1101313111 Secondary Mathematics Teacher Education 1100302990 Sustainability Management	18 39	2	2 2	0	2	22 46	18 99	2 3	1 7	1	0	11	120
1101313090 Technology Education	7	1	2	0	2	12	8	1	1	0	0	2	120
1101110990 Technology Management	227	38	16	17	14	312	236	37	21	12	0	15	321
1105108080 Veterinary Technology	121	1	3	2	3	130	109	0	2	0	0	4	115
555139990 Educator Preparation Institute - Impact	52	0	0	2	3	57	82	0	4	1	1	13	101
TOTAL BACCALAUREATE DEGREES	2507	368	195	86	132	3288	2969	457	242	113	1	178	3960
PROFESSIONAL CERTIFICATES	W	В	Н	A	O	Total	$\mathbf{W}$	В	Н	A	M	O	Total
5552203020 Paralegal Studies	*	*	*	*	*	0	29	2	3	0	0	6	40
5555108080 Veterinary Practice Management	*	*	*	*	*	0	4	0	1	0	0	0	5
TOTAL PROFESSIONAL CERTIFICATES	0	0	0	0	0	0	33	2	4	0	0	39	45
1192401010 ASSOCIATE IN ARTS DEGREE (AA)	W	В	H	A	0	Total	W	В	H	A	M	0	Total
	8488	1315	789	404	930	11926	8780	1681	981	428	58	810	12738
ASSOCIATE IN SCIENCE DEGREES (AAS/AS)	W	В	H	A	0	Total	W	В	Н	A	M	0	Total
1507010100 Accounting Technology	90	13	15	4	12	134	53	10	10	3	0	2	78 76
1615010100 Architectural Design & Construction	53	8	4	1	1	67	54	11	6	2	0	3	76 22
1649010401 Aviation Maintenance Management	15 229	1 70	4 31	0 7	1 27	21 364	18 293	0 111	1 39	0 13	0	3 31	22 487
1506040102 Business Administration & Management 1615040200 Computer Engineering Technology	61	8	6	4	6	85	101	12	10	6	0	9	138
1507030500 Computer Programming	27	4	0	0	3	34	65	10	4	4	0	7	90
1743010600 Crime Scene Technology	125	23	10	3	8	169	137	36	10	1	ŏ	9	193
1743010300 Criminal Justice Technology	196	24	20	1	16	257	292	52	39	4	0	16	403
1507030601 Database Technology	0	0	0	0	0	0	0	0	0	0	0	0	0
1317010200 Dental Hygiene	64	_	2				U						
1610010202 Digital Madia/Multimadia Tachnology		6	3	3	6	82	60	7		2	0	7	78
1610010202 Digital Media/Multimedia Technology	34	7	1	3	9	82 54	60 105	19	2 7	2 3	0	10	78 146
1615020200 Drafting and Design Technology	34 17	7 2	1 4	3 1	9 1	82 54 25	60 105 16	19 2	2 7 3	2 3 0	0 2 0	10 3	78 146 24
1615020200 Drafting and Design Technology 1420020203 Early Childhood Education	34 17 113	7 2 44	1 4 10	3 1 3	9 1 11	82 54 25 181	60 105 16 136	19 2 54	2 7 3 12	2 3 0 2	0 2 0 0	10 3 15	78 146 24 219
1615020200 Drafting and Design Technology 1420020203 Early Childhood Education 1744040102 Emergency Administration & Management	34 17 113 21	7 2 44 3	1 4 10 0	3 1 3 0	9 1 11 2	82 54 25 181 26	60 105 16 136 21	19 2 54 2	2 7 3 12 3	2 3 0 2 1	0 2 0 0 0	10 3 15 1	78 146 24 219 28
1615020200 Drafting and Design Technology 1420020203 Early Childhood Education 1744040102 Emergency Administration & Management 1317020601 Emergency Medical Services	34 17 113 21 48	7 2 44 3 2	1 4 10 0 4	3 1 3 0 1	9 1 11 2 2	82 54 25 181 26 57	60 105 16 136 21 23	19 2 54 2 1	2 7 3 12 3 4	2 3 0 2 1 1	0 2 0 0	10 3 15 1 4	78 146 24 219 28 33
1615020200 Drafting and Design Technology 1420020203 Early Childhood Education 1744040102 Emergency Administration & Management	34 17 113 21	7 2 44 3	1 4 10 0	3 1 3 0	9 1 11 2	82 54 25 181 26	60 105 16 136 21	19 2 54 2	2 7 3 12 3	2 3 0 2 1	0 2 0 0 0 0	10 3 15 1	78 146 24 219 28
1615020200 Drafting and Design Technology 1420020203 Early Childhood Education 1744040102 Emergency Administration & Management 1317020601 Emergency Medical Services 1615030312 Engineering Technology 1615000001 Engineering Technology 1715059901 Environmental Science Technology	34 17 113 21 48 48	7 2 44 3 2 5 *	1 4 10 0 4 3 *	3 1 3 0 1 6 *	9 1 11 2 2 2 * 0	82 54 25 181 26 57 64 0	60 105 16 136 21 23 0	19 2 54 2 1 0 14 0	2 7 3 12 3 4 0 5 6	2 3 0 2 1 1 0 5 1	0 2 0 0 0 0 0 0	10 3 15 1 4 0 5 7	78 146 24 219 28 33 0 95 70
1615020200 Drafting and Design Technology 1420020203 Early Childhood Education 1744040102 Emergency Administration & Management 1317020601 Emergency Medical Services 1615030312 Engineering Technology 1615000001 Engineering Technology 1715059901 Environmental Science Technology 1207020100 Financial Services - Banking	34 17 113 21 48 48 * 18	7 2 44 3 2 5 * 0 1	1 4 10 0 4 3 * 1	3 1 3 0 1 6 *	9 1 11 2 2 2 2 * 0 2	82 54 25 181 26 57 64 0 19 21	60 105 16 136 21 23 0 66 56	19 2 54 2 1 0 14 0 2	2 7 3 12 3 4 0 5 6 3	2 3 0 2 1 1 0 5 1 2	0 2 0 0 0 0 0 0 0	10 3 15 1 4 0 5 7 2	78 146 24 219 28 33 0 95 70 24
1615020200 Drafting and Design Technology 1420020203 Early Childhood Education 1744040102 Emergency Administration & Management 1317020601 Emergency Medical Services 1615030312 Engineering Technology 1615000001 Engineering Technology 1715059901 Environmental Science Technology 1207020100 Financial Services - Banking 1743020100 Fire Science Technology	34 17 113 21 48 48 * 18 17 119	7 2 44 3 2 5 * 0 1 8	1 4 10 0 4 3 * 1 1 5	3 1 3 0 1 6 * 0 0 1	9 1 11 2 2 2 * 0 2 13	82 54 25 181 26 57 64 0 19 21	60 105 16 136 21 23 0 66 56 15	19 2 54 2 1 0 14 0 2 13	2 7 3 12 3 4 0 5 6 3 10	2 3 0 2 1 1 0 5 1 2 0	0 2 0 0 0 0 0 0 0 0	10 3 15 1 4 0 5 7 2 14	78 146 24 219 28 33 0 95 70 24 159
1615020200 Drafting and Design Technology 1420020203 Early Childhood Education 1744040102 Emergency Administration & Management 1317020601 Emergency Medical Services 1615030312 Engineering Technology 1615000001 Engineering Technology 1715059901 Environmental Science Technology 1207020100 Financial Services - Banking 1743020100 Fire Science Technology 1312030100 Funeral Services	34 17 113 21 48 48 * 18 17 119 58	7 2 44 3 2 5 * 0 1 8 24	1 4 10 0 4 3 * 1 1 5	3 1 3 0 1 6 * 0 0 1 0	9 1 11 2 2 2 2 * 0 2 13 5	82 54 25 181 26 57 64 0 19 21 146 88	60 105 16 136 21 23 0 66 56 15 122 56	19 2 54 2 1 0 14 0 2 13 30	2 7 3 12 3 4 0 5 6 3 10 3	2 3 0 2 1 1 0 5 1 2 0 0	0 2 0 0 0 0 0 0 0 0 0 0	10 3 15 1 4 0 5 7 2 14 7	78 146 24 219 28 33 0 95 70 24 159 96
1615020200 Drafting and Design Technology 1420020203 Early Childhood Education 1744040102 Emergency Administration & Management 1317020601 Emergency Medical Services 1615030312 Engineering Technology 1615000001 Engineering Technology 1715059901 Environmental Science Technology 1207020100 Financial Services - Banking 1743020100 Fire Science Technology 1312030100 Funeral Services 1317050600 Health Information Management	34 17 113 21 48 48 * 18 17 119 58	7 2 44 3 2 5 * 0 1 8 24 15	1 4 10 0 4 3 * 1 1 5 1 7	3 1 3 0 1 6 * 0 0 1 0 1 0 3 3	9 1 11 2 2 2 * 0 2 13 5	82 54 25 181 26 57 64 0 19 21 146 88 120	60 105 16 136 21 23 0 66 56 15 122 56 83	19 2 54 2 1 0 14 0 2 13 30 19	2 7 3 12 3 4 0 5 6 3 10 3 6	2 3 0 2 1 1 0 5 1 2 0 0 4	0 2 0 0 0 0 0 0 0 0 0 0 0	10 3 15 1 4 0 5 7 2 14 7 6	78 146 24 219 28 33 0 95 70 24 159 96 118
1615020200 Drafting and Design Technology 1420020203 Early Childhood Education 1744040102 Emergency Administration & Management 1317020601 Emergency Medical Services 1615030312 Engineering Technology 1615000001 Engineering Technology 1715059901 Environmental Science Technology 1207020100 Financial Services - Banking 1743020100 Fire Science Technology 1312030100 Funeral Services 1317050600 Health Information Management 1206079900 Hospitality and Tourism Management	34 17 113 21 48 48 * 18 17 119 58 89 74	7 2 44 3 2 5 * 0 1 8 24 15 19	1 4 10 0 4 3 * 1 1 5 1 7	3 1 3 0 1 6 * 0 0 1 0 3 2	9 1 11 2 2 2 * 0 2 13 5 6	82 54 25 181 26 57 64 0 19 21 146 88 120 112	60 105 16 136 21 23 0 66 56 56 15 122 56 83 83	19 2 54 2 1 0 14 0 2 13 30 19 20	2 7 3 12 3 4 0 5 6 3 10 3 6 14	2 3 0 2 1 1 0 5 1 2 0 0 4 4	0 2 0 0 0 0 0 0 0 0 0 0 0 0 0 0 0 0 0 0	10 3 15 1 4 0 5 7 2 14 7 6 8	78 146 24 219 28 33 0 95 70 24 159 96 118 130
1615020200 Drafting and Design Technology 1420020203 Early Childhood Education 1744040102 Emergency Administration & Management 1317020601 Emergency Medical Services 1615030312 Engineering Technology 1615000001 Engineering Technology 1715059901 Environmental Science Technology 1207020100 Financial Services - Banking 1743020100 Fire Science Technology 1312030100 Funeral Services 1317050600 Health Information Management 1206079900 Hospitality and Tourism Management 1317040600 Human Services	34 17 113 21 48 48 * 18 17 119 58 89 74 108	7 2 44 3 2 5 * 0 1 8 24 15 19 58	1 4 10 0 4 3 * 1 1 5 1 7 7	3 1 3 0 1 6 * 0 0 1 0 1 0 3 2 0 0	9 1 11 2 2 2 * 0 2 13 5 6 10 15	82 54 25 181 26 57 64 0 19 21 146 88 120 112	60 105 16 136 21 23 0 66 56 55 15 122 56 83 83 175	19 2 54 2 1 0 14 0 2 13 30 19 20 95	2 7 3 12 3 4 0 5 6 3 10 3 6 14 10	2 3 0 2 1 1 0 5 1 2 0 0 4 4 4	0 2 0 0 0 0 0 0 0 0 0 0 0 0 0 0 0 0 0 0	10 3 15 1 4 0 5 7 2 14 7 6 8 19	78 146 24 219 28 33 0 95 70 24 159 96 118 130
1615020200 Drafting and Design Technology 1420020203 Early Childhood Education 1744040102 Emergency Administration & Management 1317020601 Emergency Medical Services 1615030312 Engineering Technology 1615000001 Engineering Technology 1715059901 Environmental Science Technology 1207020100 Financial Services - Banking 1743020100 Fire Science Technology 1312030100 Funeral Services 1317050600 Health Information Management 1206079900 Hospitality and Tourism Management 1317040600 Human Services 0606200101 Industrial Management Technology	34 17 113 21 48 48 * 18 17 119 58 89 74	7 2 44 3 2 5 * 0 1 8 24 15 19	1 4 10 0 4 3 * 1 1 5 1 7	3 1 3 0 1 6 * 0 0 1 0 3 2	9 1 11 2 2 2 * 0 2 13 5 6	82 54 25 181 26 57 64 0 19 21 146 88 120 112	60 105 16 136 21 23 0 66 56 15 122 56 83 83 175	19 2 54 2 1 0 14 0 2 13 30 19 20	2 7 3 12 3 4 0 5 6 3 10 3 6 14	2 3 0 2 1 1 0 5 1 2 0 0 4 4	0 2 0 0 0 0 0 0 0 0 0 0 0 0 0 0 0 0 0 0	10 3 15 1 4 0 5 7 2 14 7 6 8	78 146 24 219 28 33 0 95 70 24 159 96 118 130
1615020200 Drafting and Design Technology 1420020203 Early Childhood Education 1744040102 Emergency Administration & Management 1317020601 Emergency Medical Services 1615030312 Engineering Technology 1615000001 Engineering Technology 1715059901 Environmental Science Technology 1207020100 Financial Services - Banking 1743020100 Fire Science Technology 1312030100 Funeral Services 1317050600 Health Information Management 1206079900 Hospitality and Tourism Management 1317040600 Human Services	34 17 113 21 48 48 * 18 17 119 58 89 74 108 5	7 2 44 3 2 5 * 0 1 8 24 15 19 58	1 4 10 0 4 3 * 1 1 5 1 7 7 7 7 7	3 1 3 0 1 6 * 0 0 1 0 3 2 0 1	9 1 11 2 2 2 * 0 2 13 5 6 10 15 1	82 54 25 181 26 57 64 0 19 21 146 88 120 112 188 10	60 105 16 136 21 23 0 66 56 55 15 122 56 83 83 175	19 2 54 2 1 0 14 0 2 13 30 19 20 95 7	2 7 3 12 3 4 0 5 6 3 10 3 6 14 10 1	2 3 0 2 1 1 0 5 1 2 0 0 4 4 4 0	0 2 0 0 0 0 0 0 0 0 0 0 0 0 0 0 0 0 0 0	10 3 15 1 4 0 5 7 2 14 7 6 8 19 1	78 146 24 219 28 33 0 95 70 24 159 96 118 130 300 19
1615020200 Drafting and Design Technology 1420020203 Early Childhood Education 1744040102 Emergency Administration & Management 1317020601 Emergency Medical Services 1615030312 Engineering Technology 1615000001 Engineering Technology 1715059901 Environmental Science Technology 1207020100 Financial Services - Banking 1743020100 Fire Science Technology 1312030100 Funeral Services 1317050600 Health Information Management 1206079900 Hospitality and Tourism Management 1317040600 Human Services 0606200101 Industrial Management Technology 1507039902 Internet Services Technology	34 17 113 21 48 48 * * * * * * * * * * * * * * * * *	7 2 44 3 2 5 * 0 1 8 24 15 19 58 1 2 4 9	1 4 10 0 4 3 * 1 1 5 1 7 7 7	3 1 3 0 1 6 * 0 0 1 0 3 2 0 1 0 0 1 0 0 0 0 0 0 0 0 0 0 0 0 0 0	9 1 11 2 2 2 * 0 2 13 5 6 10 15 1 2 4 10	82 54 25 181 26 57 64 0 19 21 146 88 120 112 188 10	60 105 16 136 21 23 0 66 56 15 122 56 83 83 175 9	19 2 54 2 1 0 14 0 2 13 30 19 20 95 7 4 5	2 7 3 12 3 4 0 5 6 3 10 3 6 14 10 1 0 4 15	2 3 0 2 1 1 0 5 1 2 0 0 4 4 4 0 1 0 4 2	0 2 0 0 0 0 0 0 0 0 0 0 0 0 0 0 0 0 0 0	10 3 15 1 4 0 5 7 2 14 7 6 8 19 1 2 2 2	78 146 24 219 28 33 0 95 70 24 159 96 118 130 300 19 41
1615020200 Drafting and Design Technology 1420020203 Early Childhood Education 1744040102 Emergency Administration & Management 1317020601 Emergency Medical Services 1615030312 Engineering Technology 1615000001 Engineering Technology 1715059901 Environmental Science Technology 1207020100 Financial Services - Banking 1743020100 Fire Science Technology 1312030100 Funeral Services 1317050600 Health Information Management 1206079900 Hospitality and Tourism Management 1317040600 Human Services 0606200101 Industrial Management Technology 1507039902 Internet Services Technology 1317030900 Medical Laboratory Technology 1650099900 Music Production Technology 1507030401 Networking Administrator	34 17 113 21 48 48 * * * * * * * * * * * * * * * * *	7 2 44 3 2 5 * 0 1 8 24 15 19 58 1 2 4 9	1 4 10 0 4 3 * 1 5 1 7 7 7 7 2 0 5 4 4 14	3 1 3 0 1 6 ** 0 0 1 1 0 3 3 2 2 0 1 1 0 6 6 0 3 3	9 1 11 2 2 2 * 0 2 13 5 6 10 15 1 2 4 10 5	82 54 25 181 26 57 64 0 19 21 146 88 120 112 188 10 19	60 105 16 136 21 23 0 66 56 15 122 56 83 83 175 9 35 27 127	19 2 54 2 1 0 14 0 2 13 30 19 20 95 7 4 5 40 32	2 7 3 12 3 4 0 5 6 3 10 3 6 14 10 1 0 4 15 15 15 15 15 15 15 15 15 15 15 15 15	2 3 0 2 1 1 0 5 1 2 0 0 4 4 4 0 1 0 4 2 5	0 2 0 0 0 0 0 0 0 0 0 0 0 0 0 0 0 0 0 0	10 3 15 1 4 0 5 7 2 14 7 6 8 19 1 2 2 24 10	78 146 24 219 28 33 0 95 70 24 159 96 118 130 300 19 41 42 211
1615020200 Drafting and Design Technology 1420020203 Early Childhood Education 1744040102 Emergency Administration & Management 1317020601 Emergency Medical Services 1615030312 Engineering Technology 1615000001 Engineering Technology 1715059901 Environmental Science Technology 1207020100 Financial Services - Banking 1743020100 Fire Science Technology 1312030100 Funeral Services 1317050600 Health Information Management 1206079900 Hospitality and Tourism Management 1317040600 Human Services 0606200101 Industrial Management Technology 1507039902 Internet Services Technology 150703900 Medical Laboratory Technology 1650099900 Music Production Technology 1507030401 Networking Administrator 1318110100 Nursing (R.N.)	34 17 113 21 48 48 * * * * * * * * * * * * * * * * *	7 2 44 3 2 5 * 0 1 8 24 15 19 58 1 2 4 9 13 76	1 4 10 0 0 4 4 3 3 ** 1 1 5 5 1 7 7 7 7 2 2 0 0 5 5 4 4 14 35 5	3 1 3 0 0 1 6 6 0 0 1 1 0 0 6 6 0 3 3 43	9 1 11 2 2 2 * 0 2 13 5 6 10 15 1 2 4 10 5 31	82 54 25 181 26 57 64 0 19 21 146 88 120 112 188 10 19 47 69 113 718	60 105 16 136 21 23 0 66 56 15 122 56 83 83 175 9 35 27 127 105 532	19 2 54 2 1 0 14 0 2 13 30 19 20 95 7 4 5 40 32 87	2 7 3 12 3 4 0 5 6 3 10 10 1 1 0 4 15 15 15 15 15 15 15 15 15 15 15 15 15	2 3 0 2 1 1 0 5 1 2 0 0 4 4 0 1 0 4 4 0 1 0 4 0 1 0 1 0 0 4 0 1 0 0 1 0 0 1 0 1	0 2 0 0 0 0 0 0 0 0 0 0 0 0 0 0 0 0 0 0	10 3 15 1 4 0 5 7 2 14 7 6 8 19 1 2 2 2 2 4 10 35	78 146 24 219 28 33 0 95 70 24 159 96 118 130 300 19 41 42 211 167 739
1615020200 Drafting and Design Technology 1420020203 Early Childhood Education 1744040102 Emergency Administration & Management 1317020601 Emergency Medical Services 1615030312 Engineering Technology 1615000001 Engineering Technology 1715059901 Environmental Science Technology 1207020100 Financial Services - Banking 1743020100 Fire Science Technology 1312030100 Funeral Services 1317050600 Health Information Management 1206079900 Hospitality and Tourism Management 1317040600 Human Services 0606200101 Industrial Management Technology 1507039902 Internet Services Technology 1317030900 Medical Laboratory Technology 1650099900 Music Production Technology 1507030401 Networking Administrator 1318110100 Nursing (R.N.) 1722010300 Paralegal Studies	34 17 113 21 48 48 * * * * * * * * * * * * * * * * *	7 2 444 3 2 5 5 * * 0 1 8 24 15 19 58 8 1 2 4 4 9 9 13 7 6 6 9 13 7 6 9 13 7 6 9 13 7 6 9 14 7 8 9 15 8 16 8 17 17 18 17 18 18 18 18 18 18 18 18 18 18 18 18 18	1 4 4 10 0 0 4 4 3 3 ** 1 1 5 5 1 7 7 7 7 2 2 0 0 5 5 4 4 14 35 12	3 1 3 0 0 1 6 6 ** 0 0 0 1 0 3 2 2 0 0 6 6 0 3 3 43 5 5	9 1 11 2 2 2 * 0 2 13 5 6 10 15 1 2 4 10 5 31	82 54 25 181 26 57 64 0 19 21 146 88 120 112 188 10 19 47 69 113 718	60 105 16 136 21 23 0 66 56 15 122 56 83 83 175 9 35 27 127 105 532 159	19 2 54 2 1 0 14 0 2 13 30 19 20 95 7 4 5 40 32 87 48	2 7 3 12 3 4 0 5 6 6 3 10 1 1 0 1 1 0 4 1 1 1 1 5 1 5 1 5 1 5 1 5 1 5 1 5 1 5	2 3 0 2 1 1 0 5 1 2 0 0 4 4 0 1 0 4 2 5 4 3 3 3 3 3 3 3 4 3 3 3 3 3 3 3 3 3 3	0 2 0 0 0 0 0 0 0 0 0 0 0 0 0 0 0 0 0 0	10 3 15 1 4 0 5 7 2 14 7 6 8 19 1 2 2 2 24 10 35 10	78 146 24 219 28 33 0 95 70 24 159 96 118 130 300 19 41 42 211 167 739 237
1615020200 Drafting and Design Technology 1420020203 Early Childhood Education 1744040102 Emergency Administration & Management 1317020601 Emergency Medical Services 1615030312 Engineering Technology 1615000001 Engineering Technology 1715059901 Environmental Science Technology 1207020100 Financial Services - Banking 1743020100 Fire Science Technology 1312030100 Funeral Services 1317050600 Health Information Management 1206079900 Hospitality and Tourism Management 1317040600 Human Services 0606200101 Industrial Management Technology 1507039902 Internet Services Technology 1317030900 Medical Laboratory Technology 1650099900 Music Production Technology 1507030401 Networking Administrator 1318110100 Nursing (R.N.) 1722010300 Paralegal Studies 1731010100 Parks & Leisure Services Technology	34 17 113 21 48 48 * 18 17 119 58 89 74 108 5 15 28 46 78 533 117	7 2 444 3 2 2 5 5 * * * 0 1 1 8 8 2 4 1 1 5 1 9 5 8 8 1 1 2 2 4 4 9 9 1 3 1 7 6 4 2 3 3	1 4 4 10 0 0 4 4 3 3 ** 1 1 1 5 5 1 7 7 7 7 7 2 2 0 0 5 5 4 4 14 3 5 12 3 3	3 1 3 0 0 1 6 8 8 9 0 0 1 0 0 6 6 0 0 3 3 43 5 1	9 1 11 2 2 2 * 0 2 13 5 6 10 15 1 2 4 10 5 3 11 3 11 11 11 11 11 11 11 11 11 11 11	82 54 25 181 26 57 64 0 19 21 146 88 120 112 188 10 19 47 69 113 718 186 29	60 105 16 136 21 23 0 66 56 15 122 56 83 175 9 35 27 127 105 532 159 24	19 2 54 2 1 0 14 0 2 13 30 19 20 95 7 4 5 40 32 87 48 4	2 7 3 12 3 4 0 5 6 3 10 3 6 14 11 0 1 0 4 4 15 15 15 15 15 15 15 15 15 15 15 15 15	2 3 0 2 1 1 0 5 1 2 0 0 4 4 4 0 1 0 4 2 5 4 3 3 0 0 4 0 0 0 0 0 0 0 0 0 0 0 0 0 0	0 2 0 0 0 0 0 0 0 0 0 0 0 0 0 0 0 0 0 0	10 3 15 1 4 0 5 7 2 14 7 6 8 19 1 2 2 2 24 10 35 10 2	78 146 24 219 28 33 0 95 70 24 159 96 118 130 300 19 41 42 211 167 739 237
1615020200 Drafting and Design Technology 1420020203 Early Childhood Education 1744040102 Emergency Administration & Management 1317020601 Emergency Medical Services 1615030312 Engineering Technology 1615000001 Engineering Technology 1715059901 Environmental Science Technology 1207020100 Financial Services - Banking 1743020100 Fire Science Technology 1312030100 Funeral Services 1317050600 Health Information Management 1206079900 Hospitality and Tourism Management 1317040600 Human Services 0606200101 Industrial Management Technology 1507039902 Internet Services Technology 1317030900 Medical Laboratory Technology 1507030401 Networking Administrator 1318110100 Nursing (R.N.) 1722010300 Paralegal Studies 1731010100 Parks & Leisure Services Technology 1610010300 Photographic Technology	34 17 113 21 48 48 * 18 17 119 58 89 74 108 5 15 28 46 78 533 117 19 15	7 2 444 3 2 5 5 * * * 0 1 1 8 8 2 4 4 1 5 5 1 9 9 1 3 7 6 6 4 2 2 3 3 1	1 4 4 10 0 0 4 4 3 3 ** 1 1 1 5 5 1 7 7 7 7 2 2 0 0 5 5 4 4 14 3 3 5 1 1 2 2 3 3 1 1	3 1 3 3 0 0 1 1 6 6 0 0 3 3 4 3 3 5 5 1 0 0	9 1 11 2 2 2 * 0 2 13 5 6 10 15 1 2 4 10 5 3 11 10 3 11 10 10 10 10 10 10 10 10 10 10 10 10	82 54 25 181 26 57 64 0 19 21 146 88 120 112 188 10 19 47 69 113 718 629 19	60 105 16 136 21 23 0 66 56 15 122 56 83 83 175 9 35 27 127 105 532 159 24 30	19 2 54 2 1 0 14 0 2 13 30 19 20 95 7 4 5 40 32 87 48 4	2 7 3 12 3 4 0 0 5 6 3 3 10 1 1 1 0 4 1 1 1 1 1 1 1 1 1 1 1 1 1	2 3 0 2 1 1 0 5 1 2 0 0 4 4 4 0 1 0 4 2 5 4 3 0 0 0 0 0 0 0 0 0 0 0 0 0 0 0	0 2 0 0 0 0 0 0 0 0 0 0 0 0 0 0 0 0 0 0	10 3 15 1 4 0 5 7 2 14 7 6 8 19 1 2 2 2 4 10 35 10 10 10 10 10 10 10 10 10 10 10 10 10	78 146 24 219 28 33 0 95 70 24 159 96 118 130 300 19 41 42 211 167 739 237 33 36
1615020200 Drafting and Design Technology 1420020203 Early Childhood Education 1744040102 Emergency Administration & Management 1317020601 Emergency Medical Services 1615030312 Engineering Technology 1615000001 Engineering Technology 1715059901 Environmental Science Technology 1207020100 Financial Services - Banking 1743020100 Fire Science Technology 1312030100 Funeral Services 1317050600 Health Information Management 1206079900 Hospitality and Tourism Management 1317040600 Human Services 0606200101 Industrial Management Technology 1507039902 Internet Services Technology 1317030900 Medical Laboratory Technology 1650099900 Music Production Technology 1507030401 Networking Administrator 1318110100 Nursing (R.N.) 1722010300 Paralegal Studies 1731010100 Parks & Leisure Services Technology 1610010300 Photographic Technology 1317081500 Physical Therapist Assistant	34 17 113 21 48 48 * 18 17 119 58 89 74 108 5 15 28 46 78 533 117 19 15 56	7 2 444 3 2 5 5 8 24 15 19 5 8 8 24 4 9 13 7 6 4 2 3 3 1 4 4 9 1 3 1 1 1 1 3 1 1 3 1 3 1 1 3 1 3 1 3	1 4 10 0 0 4 4 3 3 ** 1 1 1 5 5 1 7 7 7 7 7 7 7 7 7 7 7 7 2 2 0 0 5 5 4 4 14 3 5 5 12 2 3 3 1 8	3 1 3 3 0 0 1 1 6 6 ** 0 0 0 1 1 0 0 6 6 0 0 3 3 4 3 5 5 1 1 0 0 1 1	9 1 11 2 2 2 * 0 2 13 5 6 10 15 1 2 4 10 5 31 10 3 2 7	82 54 25 181 26 57 64 0 19 21 146 88 120 112 188 10 19 47 69 113 718 186 29 19 83	60 105 16 136 21 23 0 66 56 15 122 56 83 83 175 9 35 27 127 105 532 159 24 30 62	19 2 54 2 1 0 14 0 2 13 30 19 20 95 7 4 5 40 32 87 48 4	2 7 3 12 3 4 0 0 5 6 3 3 10 10 1 1 1 1 1 1 1 1 1 1 1 1 1 1 1	2 3 0 2 1 1 0 5 1 2 0 0 4 4 4 0 1 0 4 2 5 4 3 3 0 0 0 2 5 4 3 0 0 0 0 0 0 0 0 0 0 0 0 0 0 0 0 0 0	0 2 0 0 0 0 0 0 0 0 0 0 0 0 0 0 0 0 0 0	10 3 15 1 4 0 5 7 2 14 7 6 8 8 19 1 2 2 2 24 10 35 10 4 10 2 4 10 4 10 4 10 4 10 4 10 4 10	78 146 24 219 28 33 0 95 70 24 159 96 118 130 300 19 41 42 211 167 739 237 33 36 86
1615020200 Drafting and Design Technology 1420020203 Early Childhood Education 1744040102 Emergency Administration & Management 1317020601 Emergency Medical Services 1615030312 Engineering Technology 1615000001 Engineering Technology 1715059901 Environmental Science Technology 1207020100 Financial Services - Banking 1743020100 Fire Science Technology 1312030100 Funeral Services 1317050600 Health Information Management 1206079900 Hospitality and Tourism Management 1317040600 Human Services 0606200101 Industrial Management Technology 1507039902 Internet Services Technology 1317030900 Medical Laboratory Technology 1507030401 Networking Administrator 1318110100 Nursing (R.N.) 1722010300 Paralegal Studies 1731010100 Parks & Leisure Services Technology 1317081500 Physical Therapist Assistant 1317020900 Radiography	34 17 113 21 48 48 * 18 17 119 58 89 74 108 5 15 28 46 78 533 117 19 15	7 2 444 3 2 5 5 * * * 0 1 1 8 8 2 4 4 1 5 5 1 9 9 1 3 7 6 6 4 2 2 3 3 1	1 4 4 10 0 0 4 4 3 3 ** 1 1 1 5 5 1 7 7 7 7 2 2 0 0 5 5 4 4 14 3 3 5 1 1 2 2 3 3 1 1	3 1 3 3 0 0 1 1 6 6 0 0 3 3 4 3 3 5 5 1 0 0	9 1 11 2 2 2 * 0 2 13 5 6 10 15 1 2 4 10 5 3 11 10 3 11 10 10 10 10 10 10 10 10 10 10 10 10	82 54 25 181 26 57 64 0 19 21 146 88 120 112 188 10 19 47 69 113 718 629 19	60 105 16 136 21 23 0 66 56 15 122 56 83 83 175 9 35 27 127 105 532 159 24 30	19 2 54 2 1 0 14 0 2 13 30 19 20 95 7 4 5 40 32 87 48 4	2 7 3 12 3 4 0 0 5 6 3 3 10 1 1 1 0 4 1 1 1 1 1 1 1 1 1 1 1 1 1	2 3 0 2 1 1 0 5 1 2 0 0 4 4 4 0 1 0 4 2 5 4 3 0 0 0 0 0 0 0 0 0 0 0 0 0 0 0	0 2 0 0 0 0 0 0 0 0 0 0 0 0 0 0 0 0 0 0	10 3 15 1 4 0 5 7 2 14 7 6 8 19 1 2 2 2 4 10 35 10 10 10 10 10 10 10 10 10 10 10 10 10	78 146 24 219 28 33 0 95 70 24 159 96 118 130 300 19 41 42 211 167 739 237 33 36
1615020200 Drafting and Design Technology 1420020203 Early Childhood Education 1744040102 Emergency Administration & Management 1317020601 Emergency Medical Services 1615030312 Engineering Technology 1615000001 Engineering Technology 1715059901 Environmental Science Technology 1207020100 Financial Services - Banking 1743020100 Fire Science Technology 1312030100 Funeral Services 1317050600 Health Information Management 1206079900 Hospitality and Tourism Management 1317040600 Human Services 0606200101 Industrial Management Technology 1507039902 Internet Services Technology 1317030900 Medical Laboratory Technology 1650099900 Music Production Technology 1507030401 Networking Administrator 1318110100 Nursing (R.N.) 1722010300 Paralegal Studies 1731010100 Parks & Leisure Services Technology 1317081500 Physical Therapist Assistant 1317020900 Radiography 1317081800 Respiratory Care 1713100301 Sign Language Interpretation	34 17 113 21 48 48 * * * * * * * * * * * * * * * * *	7 2 444 3 2 5 5 * * 0 1 1 8 2 2 4 1 5 5 1 9 9 1 3 7 6 4 2 4 4 2 4 3 7 6 4 2 4 4 4 4 3 7 6 4 4 4 4 4 4 5 4 4 4 4 4 4 4 5 4 4 4 4	1 4 4 10 0 0 4 4 3 3 * * * * * 1 1 5 5 1 7 7 7 7 2 0 0 5 4 4 14 35 5 12 2 3 3 1 1 8 8 3 3 2 2 2	3 1 3 3 0 0 1 1 6 6 ** 0 0 0 1 1 0 0 6 0 0 3 3 4 3 5 5 1 1 0 1 4 4	9 1 11 2 2 2 * 0 2 13 5 6 10 15 1 2 4 10 5 31 10 3 2 7 5 5 5 5 6 7 5 7 5 7 5 7 5 7 5 7 5 7 5	82 54 25 181 26 57 64 0 19 21 146 88 120 112 188 10 19 47 69 113 718 186 29 19 19 47 69 19 19 19 19 10 10 10 10 10 10 10 10 10 10	60 105 16 136 21 23 0 66 56 15 122 56 83 83 175 9 35 27 127 105 532 159 24 30 62 33	19 2 54 2 1 0 14 0 2 13 30 19 20 95 7 4 5 40 32 87 48 4 4 9	2 7 3 12 3 4 0 5 6 3 10 10 1 15 15 42 17 3 2 9 9 4 1 1 1 1 1 1 1 2 1 1 1 1 1 1 1 1 1 1 1	2 3 0 2 1 1 0 5 1 2 0 0 4 4 0 1 0 4 2 5 4 3 0 0 0 0 0 0 0 0 0 0 0 0 0 0 0 0 0 0	0 0 0 0 0 0 0 0 0 0 0 0 0 0 0 0 0 0 0	10 3 15 1 4 0 5 7 2 14 7 6 8 19 1 2 2 2 4 10 35 10 2 0 4 10 10 10 10 10 10 10 10 10 10	78 146 24 219 28 33 0 95 70 24 159 96 118 130 300 19 41 42 211 167 739 237 33 36 86 46
1615020200 Drafting and Design Technology 1420020203 Early Childhood Education 1744040102 Emergency Administration & Management 1317020601 Emergency Medical Services 1615030312 Engineering Technology 1615000001 Engineering Technology 1715059901 Environmental Science Technology 1207020100 Financial Services - Banking 1743020100 Fire Science Technology 1312030100 Funeral Services 1317050600 Health Information Management 1206079900 Hospitality and Tourism Management 1317040600 Human Services 0606200101 Industrial Management Technology 1507039902 Internet Services Technology 1317030900 Medical Laboratory Technology 1650099900 Music Production Technology 1507030401 Networking Administrator 1318110100 Nursing (R.N.) 1722010300 Paralegal Studies 1731010100 Parks & Leisure Services Technology 1317081500 Physical Therapist Assistant 1317020900 Radiography 1317081800 Respiratory Care 1713100301 Sign Language Interpretation 1506120107 Technology Management	34 17 113 21 48 48 * * * * * * * * * * * * * * * * *	7 2 444 3 2 2 5 5 * * * * 0 1 1 8 8 2 4 4 1 5 5 1 9 9 1 3 7 6 6 4 2 2 3 3 1 1 1 1 1 6 6 9 9 1 1 4	1 4 10 0 0 4 4 3 3 * * * 1 1 5 5 1 7 7 7 7 2 2 0 0 5 5 4 4 14 35 12 3 3 1 1 8 8 3 3 2 2 2 2 2	3 1 3 3 0 0 1 6 6 ** 0 0 1 0 3 3 2 2 0 0 1 1 0 6 6 0 3 3 4 3 5 5 1 1 0 1 4 4 4 1 1 0 0	9 1 11 2 2 2 * 0 2 13 5 6 10 15 1 2 4 10 5 31 10 3 2 7 5 5 3 1 1 1 1 2 2 7 5 3 7 5 3 7 5 3 7 5 3 7 5 3 7 5 3 5 3	82 54 25 181 26 57 64 0 19 21 146 88 120 112 188 10 19 47 69 113 718 186 29 19 83 57 44 91 48	60 105 16 136 21 23 0 66 56 15 122 56 83 83 175 9 35 27 127 105 532 159 24 30 62 33 30 63 53 54 55 55 55 56 56 57 57 57 57 57 57 57 57 57 57 57 57 57	19 2 54 2 1 0 14 0 2 13 30 19 20 95 7 4 5 40 32 87 48 4 4 9 9 4 6 6 19 19 19 19 19 19 19 19 19 19 19 19 19	2 7 3 12 3 4 4 0 5 6 3 3 10 1 1 1 0 4 1 1 5 1 5 1 5 1 7 3 2 9 9 9 9 9 9 9 9 9 9 9 9 9 9 9 9 9 9	2 3 0 2 1 1 0 5 1 2 0 0 4 4 4 0 1 0 4 2 5 4 3 0 0 0 0 0 0 0 0 0 0 0 0 0 0 0 0 0 0	0 0 0 0 0 0 0 0 0 0 0 0 0 0 0 0 0 0 0	10 3 15 1 4 0 5 7 2 14 7 6 8 19 1 2 2 2 4 10 35 10 2 0 4 10 10 10 10 10 10 10 10 10 10	78 146 24 219 28 33 0 95 70 24 159 96 118 130 300 19 41 42 211 167 739 237 33 36 86 46 40 109 70
1615020200 Drafting and Design Technology 1420020203 Early Childhood Education 1744040102 Emergency Administration & Management 1317020601 Emergency Medical Services 1615030312 Engineering Technology 1615000001 Engineering Technology 1715059901 Environmental Science Technology 1207020100 Financial Services - Banking 1743020100 Fire Science Technology 1312030100 Funeral Services 1317050600 Health Information Management 1206079900 Hospitality and Tourism Management 1317040600 Human Services 0606200101 Industrial Management Technology 1507039902 Internet Services Technology 1507039900 Medical Laboratory Technology 1650099900 Music Production Technology 1507030401 Networking Administrator 1318110100 Nursing (R.N.) 1722010300 Paralegal Studies 1731010100 Parks & Leisure Services Technology 1610010300 Photographic Technology 1317081500 Physical Therapist Assistant 1317020900 Radiography 1317081800 Respiratory Care 1713100301 Sign Language Interpretation 1506120107 Technology Management 1317051200 Veterinary Technology	34 17 113 21 48 48 * * * * * * * * * * * * * * * * *	7 2 444 3 2 2 5 5 * * * 0 1 8 8 2 4 1 5 1 9 9 13 7 6 4 2 2 3 3 1 1 1 1 6 9 9 1 1 4 6 6	1 4 4 10 0 0 4 3 3 ** 1 1 1 5 5 1 7 7 7 7 2 2 0 0 5 5 4 4 1 1 4 3 5 5 1 1 2 3 3 1 8 8 3 3 2 2 2 2 2 2 2 0	3 1 3 3 0 0 1 1 6 6 8 8 0 0 0 1 1 0 0 0 3 3 2 2 0 0 1 1 0 0 6 6 0 0 3 3 4 3 4 3 5 5 1 0 0 1 1 4 4 4 1 1 0 0 3 3	9 1 11 2 2 2 * 0 2 13 5 6 10 15 1 2 4 10 5 31 10 3 2 7 5 5 3 1 1 5 2 2 5 3 3 1 5 3 3 2 5 5 3 3 3 5 5 5 5 5 5 5 5 5 5 5	82 54 25 181 26 57 64 0 19 21 146 88 120 112 188 10 19 47 69 113 718 186 29 19 83 57 44 41 48 48 48 48 48 48 49 40 40 40 40 40 40 40 40 40 40	60 105 16 136 21 23 0 66 56 15 122 56 83 175 9 35 27 127 105 532 159 24 30 62 33 30 62 37 78	19 2 54 2 1 0 14 0 2 13 30 19 20 95 7 4 4 5 40 32 87 48 4 4 6 9 4 6 19 19 19 19 19 19 19 19 19 19 19 19 19	2 7 3 12 3 4 4 0 5 6 3 3 10 1 1 0 4 1 1 5 1 5 1 5 1 7 3 2 9 9 9 9 9 9 4 1 7 1 7 1 7 1 7 1 7 1 7 1 7 1 7 1 7 1	2 3 0 2 1 1 0 5 1 2 0 0 4 4 0 1 0 4 2 5 4 3 0 0 2 5 4 3 0 0 0 2 3 3 1 1 1 1 3 3 1 1 1 3 3 1 1 3 3 1 1 1 3 3 3 1 1 1 3 3 1 1 3 3 3 1 1 3 3 3 3 1 1 3 3 3 3 1 1 3	0 2 0 0 0 0 0 0 0 0 0 0 0 0 0 0 0 0 0 0	10 3 15 1 4 0 5 7 2 14 7 6 8 19 1 2 2 24 10 35 10 2 0 4 2 0 4 10 10 10 10 10 10 10 10 10 10	78 146 24 219 28 33 0 95 70 24 159 96 118 130 300 19 41 42 211 167 739 237 33 36 86 40 109 70 301
1615020200 Drafting and Design Technology 1420020203 Early Childhood Education 1744040102 Emergency Administration & Management 1317020601 Emergency Medical Services 1615030312 Engineering Technology 1615000001 Engineering Technology 1715059901 Environmental Science Technology 1207020100 Financial Services - Banking 1743020100 Fire Science Technology 1312030100 Funeral Services 1317050600 Health Information Management 1206079900 Hospitality and Tourism Management 1317040600 Human Services 0606200101 Industrial Management Technology 1507039902 Internet Services Technology 1317030900 Medical Laboratory Technology 1650099900 Music Production Technology 1507030401 Networking Administrator 1318110100 Nursing (R.N.) 1722010300 Paralegal Studies 1731010100 Parks & Leisure Services Technology 1317081500 Physical Therapist Assistant 1317020900 Radiography 1317081800 Respiratory Care 1713100301 Sign Language Interpretation 1506120107 Technology Management	34 17 113 21 48 48 * * * * * * * * * * * * * * * * *	7 2 444 3 2 2 5 5 * * * * 0 1 1 8 8 2 4 4 1 5 5 1 9 9 1 3 7 6 6 4 2 2 3 3 1 1 1 1 1 6 6 9 9 1 1 4	1 4 10 0 0 4 4 3 3 * * * 1 1 5 5 1 7 7 7 7 2 2 0 0 5 5 4 4 14 35 12 3 3 1 1 8 8 3 3 2 2 2 2 2	3 1 3 3 0 0 1 6 6 ** 0 0 1 0 3 3 2 2 0 0 1 1 0 6 6 0 3 3 4 3 5 5 1 1 0 1 4 4 4 1 1 0 0	9 1 11 2 2 2 * 0 2 13 5 6 10 15 1 2 4 10 5 31 10 3 2 7 5 5 3 1 1 1 1 2 2 7 5 3 7 5 3 7 5 3 7 5 3 7 5 3 7 5 3 5 3	82 54 25 181 26 57 64 0 19 21 146 88 120 112 188 10 19 47 69 113 718 186 29 19 83 57 44 91 48	60 105 16 136 21 23 0 66 56 15 122 56 83 83 175 9 35 27 127 105 532 159 24 30 62 33 30 63 53 54 55 55 55 56 56 57 57 57 57 57 57 57 57 57 57 57 57 57	19 2 54 2 1 0 14 0 2 13 30 19 20 95 7 4 5 40 32 87 48 4 4 9 9 4 6 6 19 19 19 19 19 19 19 19 19 19 19 19 19	2 7 3 12 3 4 4 0 5 6 3 3 10 1 1 1 0 4 1 1 5 1 5 1 5 1 7 3 2 9 9 9 9 9 9 9 9 9 9 9 9 9 9 9 9 9 9	2 3 0 2 1 1 0 5 1 2 0 0 4 4 4 0 1 0 4 2 5 4 3 0 0 0 0 0 0 0 0 0 0 0 0 0 0 0 0 0 0	0 0 0 0 0 0 0 0 0 0 0 0 0 0 0 0 0 0 0	10 3 15 1 4 0 5 7 2 14 7 6 8 19 1 2 2 2 4 10 35 10 2 0 4 10 10 10 10 10 10 10 10 10 10	78 146 24 219 28 33 0 95 70 24 159 96 118 130 300 19 41 42 211 167 739 237 33 36 86 46 40 109 70

**TABLE 21 Continued** 

	DDE 21	Conti		2000					Ec	ll 201	Λ		
Florida CIP Code ADVANCED TECHNICAL CERTIFICATES (ATC)	W	В	Fall 2	2009 A	o	Total	W	В	га Н	111 201 A	M	O	Total
0318110166 Critical Care	1	0	0	0	1	2	6	0	0	0	0	0	6
0318110166 Emergency Care	1	0	0	0	0	1	0	0	0	1	Õ	Õ	ĺ
0318070166 Sepsis Awareness & Education	0	0	0	0	0	0	0	0	0	1	0	1	2
Total Inactive Advanced Technical Certificates	0	0	0	0	0	0	0	0	0	0	0	0	0
TOTAL ADVANCED TECHNICAL CERTIFICATES	2	0	0	0	1	3	6	0	0	2	0	1	9
TECHNICAL CERTIFICATES (PSVC)	$\mathbf{W}$	В	H	A	0	Total	$\mathbf{W}$	В	Н	A	M	O	Total
0507010103 Accounting Applications	20	0	1	1	1	23	11	0	1	0	0	1	13
0317040602 Addiction Studies	*	*	*	*	*	0	1	1	0	0	1	0	3
0506180101 Business Management	26	7	1	0	3	37	17	5	3	0	0	2	27
0615040201 Cisco Certified Network Associate 0615061304 Computer -Aided Design and Drafting	2 8	0	2	0	0	4 8	3 4	0	0	0 1	0	0	3 5
0507030503 Computer Programming Specialist	*	*	*	*	*	0	5	1	1	0	0	0	7
0615040203 Computer Support Specialist	18	4	1	1	1	25	20	4	2	1	ő	4	31
0743010601 Crime Scene Technology	31	3	1	0	1	36	33	6	3	1	0	4	47
0610010207 Digital Media/Multimedia Production	2	0	0	0	0	2	1	0	0	0	0	0	1
0610010210 Digital Media/Video Production	2	1	0	0	0	3	5	0	0	0	0	0	5
0615010101 Drafting and Architectural Design Technology	16	2	0	1	3	22	12	4	1	0	0	0	17
0506120101 E-Business	3	0	0	0	1	4	0	0	0	0	0	0	0
0744040103 Emergency Administration & Management 0743020202 Fire Company Management	12 35	2	0	0	1 2	15 41	4 27	0 2	0 2	0	0	1 4	5 35
0206079901 Food and Beverage Management	1	4	0	0	0	5	4	1	0	0	0	1	6
0744040105 Gang Investigations	*	*	*	*	*	0	0	1	0	0	0	0	1
0317050611 Healthcare Informatics	67	11	6	0	9	93	23	3	1	3	ő	4	34
0744040104 Homeland Security	4	0	1	0	0	5	4	0	1	0	Õ	1	6
0507030403 Information Technology Technician	4	0	0	0	0	4	5	0	0	0	0	0	5
0650040203 Interactive Media Support	1	0	0	0	0	1	3	0	0	0	0	0	3
0615070203 Lean-Six Sigma Green Belt	7	0	1	1	1	10	9	0	2	0	0	0	11
0506040103 Management / Leadership	*	*	*	*	*	0	2	0	0	0	0	0	2
0317050607 Medical Coder	60	6	5	2	3	76 1	67 2	7 0	7 0	2	0	6	89 3
0615030310 Medical Quality Systems 0610010211 Multimedia Instructional Technology	1	0	0	0	0	1	1	0	0	0	0	0	1
0317020600 Paramedic	93	4	3	1	8	109	80	5	2	1	0	4	92
0206079902 Rooms Division Management	3	1	1	0	0	5	1	2	1	0	ŏ	3	7
0615070202 Six Sigma Black Belt	4	0	0	0	0	4	5	1	1	1	0	1	9
0507039903 Web Development Specialist	6	1	0	0	2	9	23	5	3	1	0	1	33
Total Inactive Associate in Science Certificates	91	8	9	4	3	115	91	7	9	3	0	6	116
TOTAL TECHNICAL CERTIFICATES	518	55	35	11	39	658	463	55	40	15	1	43	617
APPLIED TECHNOLOGY DIPLOMAS (ATD)	W	В	H	A	0	Total	W	В	H	A	M	0	Total
0317040501 Associate Addiction Professional	11	4	1	0	2	18	18	3	0	0	0	2	23
0317020503 Emergency Medical Technician 0317040501 Maternal & Child Health	51	7 1	5	1	5 0	69	58	1	4	1	0	6	70
0317040501 Waternal & Child Health 0317040501 Youth Development Professional	2 2	1	0	0	0	3	1 3	2 2	0	0	0	1 0	4 5
TOTAL APPLIED TECHNOLOGY DIPLOMAS	74	13	8	1	7	103	82	8	5	1	0	9	105
VOCATIONAL CERTIFICATES (PSAV)	W				Ó	Total	W					ó	
0743010200 Basic Correctional Officer		<b>B</b>	<u>H</u>	A 0	0	10tai	3	<b>B</b>	<u>H</u>	<b>A</b>	<u>M</u>	0	Total 3
0743010200 Basic Concettonal Officer 0743010205 Basic Crossover Law Enforcement-Corrections	4	0	0	0	0	4	31	0	0	2	0	1	34
0743020300 Basic Firefighting I	0	0	0	0	0	0	25	3	2	0	Õ	2	32
0743020300 Basic Firefighting II	24	2	1	0	2	29	39	3	2	0	0	2	46
0743010700 Basic Law Enforcement Officer	41	3	3	5	23	75	94	8	11	2	4	0	119
0743010702 Basic Crossover Law Corrections-Enforcement	7	0	0	0	0	7	0	0	0	0	0	0	0
Total Inactive Applied Technical Diplomas	7	1	1	0	0	9	0	0	0	0	0	0	0
TOTAL VOCATIONAL CERTIFICATES	84	6	5	5	25	125	192	14	15	4	4	5	234
TECHNICAL PRE-LIMITED PROGRAMS	W	<u>B</u>	H	A	0	Total	W	B	H	A	M	0	Total
1317010200 Pre-Dental Hygiene	135 109	30 23	16 13	9 4	23 13	213 162	146 140	50 32	19 17	16 7	2	24 12	257 210
1317020601 Pre-Emergency Medical Services 0317020503 Pre-Emergency Medical Technician (ATD)	2	0	0	0	2	4	6	0	1	ó	2	1	8
1312030100 Pre-Funeral Services	51	19	5	0	7	82	67	30	9	0	ő	11	117
1317050600 Pre-Health Information Management	64	35	13	1	5	118	112	60	10	6	1	12	201
1317050600 Pre-Healthcare Informatics	38	11	2	1	3	55	37	15	3	2	0	5	62
0317050607 Pre-Medical Coder (Certificate)	29	5	2	0	2	38	34	19	5	1	0	1	60
1317030900 Pre-Medical Laboratory Technology	53	12	3	3	5	76	53	24	13	3	0	5	98
1318110100 Pre-Nursing	1253	393	141	96	117	2000	1447	580	213	110	3	140	2493
1317081500 Pre-Physical Therapist Assistant 1317020900 Pre-Radiography	206 222	40 42	11 25	25 13	20 24	302 326	251 253	85 55	26 39	14 14	1	19 16	396 377
1317020900 Fre-Radiography 1317081800 Pre-Respiratory Care	44	9	4	2	5	64	43	14	39	14	0	5	66
1317051200 Pre-Veterinary Technology	152	7	11	3	15	188	187	14	15	3	0	11	230
TOTAL TECHNICAL PRE-LIMITED PROGRAMS	2358	626		157		3628	2776	978	373		ğ	262	4575

Department of Institutional Research and Effectiveness

Source: Student Database, AA-1A Report

Revised: 12/2/11

W=White B=Black H=Hispanic A=Asian M=Multi-Racial O=Other

<sup>\*</sup>Program Did Not Exist
\*\*Program deletion occurred. Enrollment now shown with inactive programs for the next five years

**TABLE 22** END OF FALL HEADCOUNT ENROLLMENT BY AGE

CREDIT STUDENTS

	200	06	200	07	200	08	200	09	20	10
LOWER DIVISION	#	%	#	%	#	%	#	%	#	%
19 & Under	4021	17.1%	4425	18.4%	4748	19.5%	4649	17.7%	4556	16.3%
20 - 24	8424	35.9%	8472	35.3%	8654	35.6%	9257	35.2%	10005	35.8%
25 - 29	3734	15.9%	3722	15.5%	3862	15.9%	4419	16.8%	4685	16.8%
30 - 39	3837	16.3%	3796	15.8%	3754	15.5%	4269	16.2%	4745	17.0%
40 - 49	2151	9.2%	2180	9.1%	2156	8.9%	2399	9.1%	2586	9.3%
50 - 59	907	3.9%	880	3.7%	926	3.8%	1083	4.1%	1165	4.2%
60 & Over	163	0.7%	188	0.8%	186	0.8%	213	0.8%	179	0.6%
Not Known	238	1.0%	353	1.5%	6	0.0%	3	0.0%	3	0.0%
TOTAL LOWER DIVISION	23475		24016		24292		26292		27924	
UPPER DIVISION										
19 & Under	0	0.0%	3	0.1%	5	0.2%	6	0.2%	5	0.1%
20-24	260	14.2%	327	15.2%	403	14.3%	539	15.1%	624	15.5%
25-29	392	21.4%	483	22.5%	667	23.6%	820	22.9%	947	23.6%
30-39	599	32.7%	670	31.2%	873	30.9%	1113	31.1%	1205	30.0%
40-49	407	22.2%	469	21.8%	617	21.8%	740	20.7%	851	21.2%
50-59	165	9.0%	187	8.7%	247	8.7%	336	9.4%	348	8.7%
60 & Over	5	0.3%	7	0.3%	13	0.5%	22	0.6%	32	0.8%
Not Known	3	0.2%	3	0.1%	2	0.1%	1	0.0%	1	0.0%
TOTAL UPPER DIVISION	1831		2149		2827		3577		4013	
COLLEGE TOTAL	25306		26165		27119		29869		31937	

Note: Students with an unknown home campus are excluded.

Department of Institutional Research and Effectiveness Source: Student Database Revised: 7/15/11

TABLE 23
ANNUAL STUDENT SEMESTER HOURS (SSH) / EQUATED SEMESTER HOURS (ESH)
AND FULL-TIME EQUIVALENT (FTE) ENROLLMENT BY COURSE CLASSIFICATION

Lower Division (Funded)*	2006-07	2007-08	2008-09	2009-10	2010-11
Advanced & Professional					
SSH	283,359.0	298,842.0	320,637.0	356,265.0	386,220.0
FTE	9,445.3	9,961.4	10,687.9	11,875.5	12,874.0
Postsecondary Vocational					
SSH	116,316.0	122,241.0	128,148.0	139,821.0	149,799.0
FTE	3,877.2	4,074.7	4,271.6	4,660.7	4,993.3
College Preparatory					
SSH	47,142.0	47,268.0	46,875.0	52,938.0	60,744.0
FTE	1,571.4	1,575.6	1,562.5	1,764.6	2,024.8
PSAV					
SSH	5,196.0	4,317.0	3,483.0	3,495.0	3,579.0
FTE	173.2	143.9	116.1	116.5	119.3
Continuing Workforce***					
SSH	10,050.0	9,921.0	9,861.0	8,700.0	0.0
FTE	335.0	330.7	328.7	290.0	0.0
Total Lower Division (Funded)*					
SSH	462,063.0	482,589.0	509,004.0	561,219.0	600,342.0
FTE	15,402.1	16,086.3	16,966.8	18,707.3	20,011.4
Upper Division**					
Advanced & Professional					
SSH	35,541.0	42,447.0	50,301.0	61,650.0	71,874.0
FTE	1,184.7	1,414.9	1,676.7	2,055.0	2,395.8
Collegewide					
Lower Division Funded SSH*	462,063.0	482,589.0	509,004.0	561,219.0	600,342.0
Upper Division SSH**	35,541.0	42,447.0	50,301.0	61,650.0	71,874.0
Collegewide SSH	497,604.0	525,036.0	559,305.0	622,869.0	672,216.0
Lower Division Funded FTE*	15,402.1	16,086.3	16,966.8	18,707.3	20,011.4
Upper Division FTE**	1,184.7	1,414.9	1,676.7	2,055.0	2,395.8
Collegewide FTE	16,586.8	17,501.2	18,643.5	20,762.3	22,407.2

<sup>\*</sup>Funded FTE excludes: 1) Recreation and Leisure courses, 2) Lifelong Learning courses, 3) Courses for which the direct instructional costs have been fully funded by an external agency, 4) Students enrolled in the same College Preparatory or College Credit course more than two times, 5) Students designated as an inmate or adult with a disability that did not pay fees, and 6) Students who received an Unauthorized Fee Wavier.

Department of Institutional Research and Effectiveness

Source: Student Database (FTE-3 Reports)

Revised: 7/5/11

<sup>\*\*</sup>Base FTE as reported in the FTE-3 Reports.

<sup>\*\*\*</sup>Continuing Workforce Education no longer funded.

TABLE 24 ANNUAL FULL-TIME EQUIVALENT (FTE) BY DIVISION TYPE AND SEMESTER 2010-11

Total Lower Division FTE*	End Summer	End Fall	End Spring	Total Year
Advanced & Professional	1,987.1	5,508.9	5,378.0	12,874.0
Postsecondary Vocational	854.4	2,016.7	2,122.2	4,993.3
College Preparatory	284.7	947.8	792.3	2,024.8
Postsecondary Adult Vocational	31.5	32.0	55.8	119.3
Total FTE	3,157.7	8,505.4	8,348.3	20,011.4
% of Collegewide Total	89.0%	89.8%	88.9%	89.3%
Lower Division FTE by Lower Division Students*				
Advanced & Professional	1,902.4	5,351.3	5,215.2	12,468.8
Postsecondary Vocational	798.8	1,876.6	1,975.2	4,650.7
College Preparatory	284.7	947.8	792.3	2,024.8
Postsecondary Adult Vocational	19.7	18.6	73.6	111.9
Total FTE	3,005.6	8,194.3	8,056.3	19,256.2
% of Collegewide Total	84.7%	86.5%	85.8%	85.9%
Lower Division FTE by Upper Division Students*				
Advanced & Professional	84.7	157.6	162.8	405.2
Postsecondary Vocational	55.6	140.1	147.0	342.6
College Preparatory	0.0	0.0	0.0	0.0
Postsecondary Adult Vocational	0.5	0.4	1.2	2.1
Total FTE	140.8	298.1	311.0	749.8
% of Collegewide Total	4.0%	3.1%	3.3%	3.3%
Upper Division FTE by Upper Division Students**				
Advanced & Professional	392.0	966.1	1,037.7	2,395.8
Total FTE	392.0	966.1	1,037.7	2,395.8
% of Collegewide Total	11.0%	10.2%	11.1%	10.7%
	100.0%	100.0%	100.0%	100.0%
Collegewide FTE				
Lower Division Advanced & Professional*	1,987.1	5,508.9	5,378.0	12,874.0
Upper Division Advanced & Professional**	392.0	966.1	1,037.7	2,395.8
Postsecondary Vocational	854.4	2,016.7	2,122.2	4,993.3
College Preparatory	284.7	947.8	792.3	2,024.8
Postsecondary Adult Vocational	31.5	32.0	55.8	119.3
Total FTE	3,549.7	9,471.5	9,386.0	22,407.2

<sup>\*</sup>Funded FTE **excludes:** 1) Recreation and Leisure courses. 2) Lifelong Learning courses. 3) Courses for which the direct instructional costs have been fully funded by an external agency, 4) Students enrolled in the same College Preparatory or College Credit course more than two times, 5) Students designated as an inmate or adult with a disability that did not pay fees, and 6) Students who received an Unauthorized Fee Wavier.

Department of Institutional Research and Effectiveness

Source: Student Database (FTE-3 Reports)

Revised: 7/5/11

<sup>\*\*</sup>Base FTE as reported in the FTE-3 Reports.

TABLE 25
ANNUAL FULL-TIME EQUIVALENT (FTE) BY SEMESTER AND SITE (TAUGHT)

		2009	9-10			2010-	11***	
	END	END	END	TOTAL	END	END	END	TOTAL
	<u>SUMMER</u>	<u>FALL</u>	<u>SPRING</u>	<u>YEAR</u>	<u>SUMMER</u>	<u>FALL</u>	<u>SPRING</u>	<u>YEAR</u>
EpiCenter								
Lower Division Advanced & Professional*	5.2	73.6	71.7	150.5	4.5	71.8	76.5	152.8
Upper Division Advanced & Professional**		47.8	77.7	138.8	17.4	65.1	87.9	170.4
Postsecondary Vocational	17.1	59.2	73.7	150.0	25.8	74.9	110.6	211.3
College Preparatory	0.0	0.0	0.0	0.0	0.0	0.0	0.0	0.0
Continuing Workforce	10.0 0.0	17.9 0.0	26.9 8.7	54.8 8.7	0.0 5.7	0.0 0.3	0.0	0.0 6.0
Postsecondary Adult Vocational Total FTE	45.6	198.5	258.7	502.8	53.4	212.1	275.0	540.5
% of Collegewide Total	1.5%	2.3%	2.9%	2.4%	1.5%	2.2%	2.9%	2.4%
	1.570	2.370	2.770	2.470	1.570	2.270	2.770	2.470
Clearwater Lower Division Advanced & Professional*	375.0	1,193.4	1,140.6	2,709.0	407.7	1 242 4	1 165 2	2,816.3
Upper Division Advanced & Professional**		60.1	67.9	167.5	52.3	1,243.4 77.9	1,165.2 79.6	2,810.3
Postsecondary Vocational	109.4	271.8	289.4	670.6	111.0	306.8	319.1	736.9
College Preparatory	50.3	195.6	171.7	417.6	69.3	208.0	167.7	445.0
Continuing Workforce	0.0	3.4	0.0	3.4	0.0	0.0	0.0	0.0
Total FTE	574.2	1,724.3	1,669.6	3,968.1	640.3	1,836.1	1,731.6	4,208.0
% of Collegewide Total	18.3%	19.8%	18.8%	19.1%	18.0%	19.4%	18.4%	18.8%
_						-,,,,		
St. Petersburg/Gibbs Lower Division Advanced & Professional*	436.1	1,253.3	1 272 0	2,962.4	102 5	1 242 1	1 200 5	2 124 1
Upper Division Advanced & Professional**		50.8	1,273.0 50.6	103.6	482.5 9.4	1,343.1 55.0	1,298.5 53.5	3,124.1 117.9
Postsecondary Vocational	96.5	228.8	223.5	548.8	104.2	221.4	222.5	548.1
College Preparatory	49.0	242.3	209.7	501.0	59.2	251.3	237.8	548.3
Continuing Workforce	0.0	0.0	0.0	0.0	0.0	0.0	0.0	0.0
Total FTE	583.8	1,775.2	1,756.8	4,115.8	655.3	1,870.8	1,812.3	4,338.4
% of Collegewide Total	18.6%	20.3%	19.7%	19.8%	18.5%	19.8%	19.3%	19.4%
Seminole Lower Division Advanced & Professional*	608.5	1,424.0	1,485.0	3,517.5	725.1	1,559.1	1,626.6	3,910.8
Upper Division Advanced & Professional**		275.8	261.0	673.6	165.5	267.7	245.3	678.5
Postsecondary Vocational	206.6	411.2	401.4	1,019.2	222.2	433.4	480.7	1,136.3
College Preparatory	63.2	170.4	161.1	394.7	78.4	206.2	151.7	436.3
Continuing Workforce	0.0	1.8	0.0	1.8	0.0	0.0	0.0	0.0
Total FTE	1,015.1	2,283.2	2,308.5	5,606.8	1,191.2	2,466.4	2,504.3	6,161.9
% of Collegewide Total	32.4%	26.2%	25.9%	27.0%	33.6%	26.0%	26.7%	27.5%
Tarpon Springs								
Lower Division Advanced & Professional*	244.9	870.2	861.4	1,976.5	274.8	950.0	874.9	2,099.7
Upper Division Advanced & Professional**		102.3	109.6	225.8	5.8	154.5	159.1	319.4
Postsecondary Vocational	39.2	145.7	158.7	343.6	55.4	145.7	145.4	346.5
College Preparatory	28.7	139.9	111.4	280.0	31.4	149.8	118.4	299.6
Continuing Workforce	0.0	0.1	0.0	0.1	0.0	0.0	0.0	0.0
Total FTE	326.7	1,258.2	1,241.1	2,826.0	367.4	1,400.0	1,297.8	3,065.2
% of Collegewide Total	10.4%	14.4%	13.9%	13.6%	10.4%	14.8%	13.8%	13.7%
Health Education								
Lower Division Advanced & Professional*	0.0	0.0	5.5	5.5	1.5	11.8	8.7	22.0
Upper Division Advanced & Professional**		221.3	270.6	593.4	121.0	268.5	323.2	712.7
Postsecondary Vocational	223.4	598.7	612.8	1,434.9	226.9	613.9	624.6	1,465.4
College Preparatory	0.0	0.0	0.0	0.0	0.0	0.0	0.0	0.0
Continuing Workforce	19.9	42.3	49.0	111.2	0.0	0.0	0.0	0.0
Total FTE	344.8	862.3	937.9	2,145.0		894.2	956.5	2,200.1
% of Collegewide Total	11.0%	9.9%	10.5%	10.3%		9.4%	10.2%	9.8%
					•			

Continued on Next Page

#### **TABLE 25 continued**

\_\_\_\_

\_\_\_\_\_

		2009	9-10			2010	)-11	
	END	END	END	TOTAL	END	END	END	TOTAL
	SUMMER	FALL	<b>SPRING</b>	YEAR	SUMMER	FALL	<b>SPRING</b>	YEAR
Allstate Center		·				·		
Lower Division Advanced & Professional*	0.0	0.0	0.0	0.0	0.0	3.0	1.1	4.1
Upper Division Advanced & Professional**	19.0	60.2	73.1	152.3	20.6	77.4	88.7	186.7
Postsecondary Vocational	87.9	160.3	179.7	427.9	97.6	184.6	176.5	458.7
College Preparatory	0.0	0.0	0.0	0.0	0.0	0.0	0.0	0.0
Continuing Workforce	22.2	49.1	46.9	118.2	0.0	0.0	0.0	0.0
Postsecondary Adult Vocational	20.3	20.7	66.8	107.8	25.8	31.7	55.8	113.3
Total FTE	149.4	290.3	366.5	806.2		296.7	322.1	762.8
% of Collegewide Total	4.8%	3.3%	4.1%	3.9%	4.1%	3.1%	3.4%	3.4%
<b>Downtown Center</b>								
Lower Division Advanced & Professional*	56.6	231.6	230.3	518.5	82.6	293.1	301.6	677.3
Upper Division Advanced & Professional**	0.0	0.0	0.0	0.0	0.0	0.0	0.4	0.4
Postsecondary Vocational	9.6	28.4	25.7	63.7	10.6	35.3	39.9	85.8
College Preparatory	8.5	48.9	71.1	128.5	30.0	91.6	82.9	204.5
Continuing Workforce	0.0	0.5	0.0	0.5	0.0	0.0	0.0	0.0
Total FTE	74.7	309.4	327.1	711.2	123.2	420.0	424.8	968.0
% of Collegewide Total	2.4%	3.5%	3.7%	3.4%	3.5%	4.4%	4.5%	4.3%
Midtown Center***								
Lower Division Advanced & Professional*	9.5	12.9	13.2	35.6	8.4	33.6	24.9	66.9
Upper Division Advanced & Professional**	0.0	0.0	0.0	0.0	0.0	0.0	0.0	0.0
Postsecondary Vocational	0.5	0.7	0.8	2.0	0.7	0.7	2.9	4.3
College Preparatory	6.3	13.7	22.8	42.8	16.4	40.9	33.8	91.1
Continuing Workforce	0.0	0.0	0.0	0.0	0.0	0.0	0.0	0.0
Total FTE	16.3	27.3	36.8	80.4		75.2	61.6	162.3
% of Collegewide Total	0.5%	0.3%	0.4%	0.4%	0.7%	0.8%	0.7%	0.7%
Collegewide								
Lower Division Advanced & Professional*	1,735.8	5,059.0	5,080.7	11,875.5	1,987.1	5,508.9	5,378.0	12,874.0
Upper Division Advanced & Professional**	326.2	818.3	910.5	2,055.0		966.1	1,037.7	2,395.8
Postsecondary Vocational	790.2	1,904.8	1,965.7	4,660.7		2,016.7	2,122.2	4,993.3
College Preparatory	206.0	810.8	747.8	1,764.6	284.7	947.8	792.3	2,024.8
Continuing Workforce	52.1	115.1	122.8	290.0		0.0	0.0	0.0
Postsecondary Adult Vocational	20.3	20.7	75.5	116.5		32.0	55.8	119.3
Total FTE	3,130.6	8,728.7	8,903.0	20,762.3	3,549.7	9,471.5	9,386.0	22,407.2

<sup>\*</sup>Funded FTE excludes: 1) Recreation and Leisure courses, 2) Lifelong Learning courses, 3) Courses for which the direct instructional costs have been fully funded by an external agency, 4) Students enrolled in the same College Preparatory or College Credit course more than two times, 5) Students designated as an inmate or adult with a disability that did not pay fees, and 6) Students who received an Unauthorized Fee Wavier.

Department of Institutional Research and Effectiveness

Source: Student Database (FTE-3 Reports)

Revised: 7/5/11

<sup>\*\*</sup>Base FTE as reported in the FTE-3 Reports.

<sup>\*\*\*</sup>Continuing Workforce Education no longer funded.

TABLE 26
ANNUAL FULL-TIME EQUIVALENT (FTE) BY SITE (TAUGHT)

			,	- ,	
	2006-07	2007-08	$2008-09^4$	2009-10	2010-11 <sup>5</sup>
EpiCenter					
Lower Division FTE <sup>1</sup>	114.9	111.0	326.4	364.0	370.1
Life Long Learning	0.1	0.0	0.0	1.2	4.5
Upper Division FTE <sup>2</sup>	52.9	55.5	90.1	138.8	170.4
Total FTE	167.9	166.5	416.5	504.0	545.0
Clearwater					
Lower Division FTE <sup>1</sup>	2,924.1	3,130.7	3,416.3	3,800.6	3,998.2
Life Long Learning	1.9	2.9	0.0	4.6	2.3
Upper Division FTE <sup>2</sup>	90.9	102.3	139.3	167.5	209.8
Total FTE	3,016.9	3,235.9	3,555.6	3,972.7	4,210.3
TotalFIE	3,010.9	3,233.9	3,333.0	3,912.1	4,210.3
St. Petersburg/Gibbs					
Lower Division FTE <sup>1</sup>	3,464.5	3,460.4	3,739.7	4,012.2	4,220.5
Life Long Learning	2.7	4.8	0.0	5.1	5.2
Upper Division FTE <sup>2</sup>	130.8	137.1	84.0	103.6	117.9
Total FTE	3,598.0	3,602.3	3,823.7	4,120.9	4,343.6
Seminole					
Lower Division FTE <sup>1</sup>	852.6	1,178.0	4,447.1	4,933.2	5,483.4
Life Long Learning	0.5	0.6	0.0	4.3	5.6
Upper Division FTE <sup>2</sup>	0.0	0.0	486.0	673.6	678.5
Total FTE	853.1	1,178.6	4,933.1	5,611.1	6,167.5
	327.2	2,27000	1,20012	2,02202	0,20.10
Tarpon Springs					
Lower Division FTE <sup>1</sup>	1,900.4	1,985.7	2,312.5	2,600.2	2,745.8
Life Long Learning	1.1	1.3	0.0	4.0	3.4
Upper Division FTE <sup>2</sup>	235.9	197.7	278.6	225.8	319.4
Total FTE	2,137.4	2,184.7	2,591.1	2,830.0	3,068.6
Health Education					
Lower Division FTE <sup>1</sup>	898.9	1,123.1	1,432.3	1,551.6	1,487.4
Life Long Learning	1.2	1.2	0.0	2.0	0.8
Upper Division FTE <sup>2</sup>	100.3	246.6	493.7	593.4	712.7
Total FTE	1,000.4	1,370.9	1,926.0	2,147.0	2,200.9
	1,000.	1,0.00	1,220.0	2,1110	2,200.5
Allstate					
Lower Division FTE <sup>1</sup>	352.0	391.9	693.4	653.9	576.1
Life Long Learning	0.0	0.1	0.0	0.0	0.0
Upper Division FTE <sup>2</sup>	9.7	31.7	105.0	152.3	186.7
Total FTE	361.7	423.7	798.4	806.2	762.8
<b>Downtown Center</b>					
Lower Division FTE <sup>1</sup>	521.4	513.5	552.4	711.2	967.6
Life Long Learning	0.6	0.7	0.0	0.3	3.0
Upper Division FTE <sup>2</sup>	0.0	0.0	0.0	0.0	0.4
Total FTE	522.0	514.2	552.4	711.5	971.0
Midtown Center <sup>3</sup>					
Lower Division FTE <sup>1</sup>	84.7	109.3	46.7	80.4	162.3
Life Long Learning	0.0	0.2	0.0	0.2	0.3
Upper Division FTE <sup>2</sup>	0.0	0.0	0.0	0.0	0.5
Total FTE	<b>84.7</b>	109.5	46.7	80.6	162.6
I Otal F 1 L	07./	107.5	70.7		nued on Nevt Page

Continued on Next Page

#### **TABLE 26 Continued**

	2006-07	2007-08	2008-09	2009-10	2010-11
Not Requiring Permanent Facilities	S				
Lower Division FTE <sup>1</sup>	4,288.6	4,082.7	0.0	0.0	0.0
Life Long Learning	2.7	3.2	0.0	0.0	0.0
Upper Division FTE <sup>2</sup>	564.2	644.0	0.0	0.0	0.0
Total FTE	4,855.5	4,729.9	0.0	0.0	0.0
Collegewide					
Lower Division FTE <sup>1</sup>	15,402.1	16,086.3	16,966.8	18,707.3	20,011.4
Life Long Learning	10.8	15.0	0.0	21.7	25.1
Upper Division FTE <sup>2</sup>	1,184.7	1,414.9	1,676.7	2,055.0	2,395.8
Total FTE	16,597.6	17,516.2	18,643.5	20,784.0	22,432.3

<sup>&</sup>lt;sup>1</sup>Funded FTE <u>excludes:</u> 1) Recreation and Leisure courses, 2) Lifelong Learning courses, 3) Courses for which the direct instructional costs have been fully funded by an external agency, 4) Students enrolled in the same College Preparatory or College Credit course more than two times, 5) Students designated as an inmate or adult with a disability that did not pay fees, and 6) Students who received an Unauthorized Fee Wavier.

Department of Institutional Research and Effectiveness

Source: Student Database (FTE-3 Reports)

Revised: 7/6/11

<sup>&</sup>lt;sup>2</sup>Base FTE as reported in the FTE-3 Reports.

<sup>&</sup>lt;sup>5</sup>New Facility in 2006-2007

<sup>&</sup>lt;sup>4</sup>Beginning 2008-09, all distance learning courses (not requiring a permanent facility) are assigned to a site.

<sup>&</sup>lt;sup>5</sup>Continuing Workforce Education no longer funded.

**TABLE 27** ANNUAL FULL-TIME-EQUIVALENT (FTE) ENROLLMENT BY DISCIPLINE

Lower Division*	2006-07	2007-08	2008-09	2009-10	2010-11
Advanced & Professional					
Total Nat/Phys Sciences	1,192.1	1,216.9	1,303.5	1,428.8	1,578.4
Biological Science	499.9	515.6	546.9	607.7	682.2
Physical Sciences	692.2	701.3	756.6	821.1	896.2
Total Letters/Languages	4,143.4	4,358.7	4,710.4	5,388.9	5,781.2
Fine and Applied Arts	1,335.6	1,380.9	1,484.9	1,770.1	2,063.2
Foreign Languages	275.9	279.8	313.1	341.3	355.0
Letters	2,531.9	2,698.0	2,912.4	3,277.5	3,363.0
Education	304.7	316.9	300.0	304.0	316.2
Mathematics	1,936.6	1,999.9	2,088.5	2,229.3	2,444.7
Total Social Sciences	1,793.4	1,991.6	2,201.0	2,428.6	2,660.9
Psychology	109.8	127.5	140.4	142.0	162.6
Social Sciences	1,683.6	1,864.1	2,060.6	2,286.6	2,498.3
Communications	67.1	72.2	80.9	91.6	86.1
Interdisciplinary	5.1	2.3	1.7	1.5	2.1
Library Science	2.9	2.9	1.9	2.8	4.4
Total Advanced and Professional	9,445.3	9,961.4	10,687.9	11,875.5	12,874.0
Postsecondary Vocational					
Distributive	43.0	36.0	42.7	50.1	62.4
Health	1,698.1	1,805.1	1,887.0	2,145.5	2,240.2
Home Economics	20.1	27.7	21.2	27.8	32.9
Office	1,402.5	1,439.9	1,474.3	1,572.8	1,558.2
Trade and Industrial	202.2	222.2	208.1	212.8	234.0
Public Service	511.3	543.8	638.3	651.7	865.6
<b>Total Postsecondary Vocational</b>	3,877.2	4,074.7	4,271.6	4,660.7	4,993.3
Postsecondary Adult Vocational					
Public Service	173.2	143.9	116.1	116.5	119.3
<b>Total Postsecondary Adult Vocational</b>	173.2	143.9	116.1	116.5	119.3
Continuing Workforce					
Distributive	24.1	4.2	4.0	1.9	0.0
Health	96.2	133.8	134.9	111.7	0.0
Office	41.7	57.5	39.1	54.3	0.0
Public Service	173.0	135.2	150.7	122.1	0.0
Total Continuing Workforce	335.0	330.7	328.7	290.0	0.0
Adult General Education					
College Preparatory	1,571.4	1,575.6	1,562.5	1,764.6	2,024.8
Lifelong Learning	1,371.4	1,375.0	0.0	21.7	2,024.8
Total Adult General Education	1,582.2	<b>1,590.6</b>	1,562.5	1,786.3	<b>2,049.9</b>
	ŕ	ŕ	*		,
<b>Total Lower Division FTE</b>	15,412.9	16,101.3	16,966.8	18,729.0	20,036.5
Total Lower Division FTE (Funded)* (Excluding Lifelong Learning)	15,402.1	16,086.3	16,966.8	18,707.3	20,011.4
Upper Division**	2006-07	2007-08	2008-09	2009-10	2010-11
Advanced & Professional	16.2	0.0	0.0	0.0	26.2
Biological Science	16.3	0.0	0.0	0.0	36.3
Health Professions	347.9	437.6	495.6	592.6	710.0
Letters	0.0	0.0	0.0	0.0	2.5
Education	505.6	568.3	575.9	599.7	599.7
Business Management	232.4	299.7	453.7	152.3	685.8
Computer Information Science	0.0	0.0	0.0	0.0	37.2
Mathematics	21.8	0.0	0.0	0.0	0.0
Social Sciences	60.7	78.1	105.0	651.3	186.7
Communications	0.0	0.0	0.0	0.0	24.6
Law	0.0	31.2	46.5	59.1	111.3
Public Affairs Total Advanced and Professional	0.0	0.0	0.0	0.0	1.7
Total Advanced and Professional	1,184.7	1,414.9	1,676.7	2,055.0	2,395.8
Collegewide	2006-07	2007-08	2008-09	2009-10	2009-10
Total Lower Division FTE*	15,412.9	16,101.3	16,966.8	18,729.0	20,036.5
Total Upper Division FTE**	1,184.7	1,414.9	1,676.7	2,055.0	2,395.8
Total Collegewide FTE	16,597.6	17,516.2	18,643.5	20,784.0	22,432.3

<sup>\*</sup>Funded FTE **excludes:** 1) Recreation and Leisure courses, 2) Lifelong Learning courses, 3) Courses for which the direct instructional costs have been fully funded by an external agency, 4) Students enrolled in the same College Preparatory or College Credit course more than two times, 5) Students designated as an inmate or adult with a disability that did not pay fees, and 6) Students who received an Unauthorized Fee Wavier.

Department of Institutional Research and Effectiveness

Source: Student Database (FTE-3 Reports) Revised: 7/6/11

<sup>\*\*</sup>Base FTE as reported in the FTE-3 Reports.

<sup>\*\*\*</sup>Continuing Workforce Education no longer funded.

# **Section IV:**

Academics



St. Petersburg College offers well-designed academic programs that contribute to educational advancement, individual accomplishment, and workforce development.

# Fact Book 2011-12

TABLE 28
ANNUAL UNDUPLICATED HEADCOUNT ENROLLMENT

#### CREDIT AND NON-CREDIT STUDENTS

Reporting	Cre	edit	Non-	Credit		Reporting	Cr	edit	Non-C	Credit	
Year	Number	Percent	Number	Percent	Total	Year	Number	Percent	Number	Percent	Total
1969-70	12448	88.1%	1678	11.9%	14126	1990-91	34862	65.9%	18050*	34.1%	52912
1970-71	13459	66.7%	6734	33.3%	20193	1991-92	35134	61.1%	22392*	38.9%	57526
1971-72	13617	58.4%	9717	41.6%	23334	1992-93	36024	61.1%	22909*	38.9%	58933
1972-73	13071	55.1%	10670	44.9%	23741	1993-94	37135	56.7%	28351*	43.3%	65486
1973-74	14475	56.5%	11160	43.5%	25635	1994-95	34748	53.2%	30586*	46.8%	65334
1974-75	16104	56.6%	12371	43.4%	28475	1995-96	32877	54.1%	27925*	45.9%	60802
1975-76	18175	56.6%	13916	43.4%	32091	1996-97	32327	56.8%	24623*	43.2%	56950
1976-77	18595	56.2%	14507	43.8%	33102	1997-98	31445	56.2%	24480*	43.8%	55925
1977-78	19772	52.0%	18252	48.0%	38024	1998-99	31118	55.2%	25252*	44.8%	56370
1978-79	22494	55.6%	17955	44.4%	40449	1999-00	31080	53.4%	27125*	46.6%	58207
1979-80	23085	55.3%	18681	44.7%	41766	2000-01	31079	51.2%	29622*	48.8%	60701
1980-81	24192	55.6%	19353	44.4%	43545	2001-02	31928	51.1%	30537*	48.9%	62465
1981-82	25704	51.8%	23965	48.2%	49669	2002-03	34249	51.3%	32562*	48.7%	66811
1982-83	25450	60.5%	16603	39.5%	42053	2003-04	35310	52.2%	32283*	47.8%	67593
1983-84	26251	60.8%	16957	39.2%	43208	2004-05	35497	56.4%	27424*	43.6%	62921
1984-85	26569	62.9%	15680	37.1%	42249	2005-06	35400	60.9%	22773*	39.1%	58173
1985-86	27371	64.7%	14910	35.3%	42281	2006-07	36133	58.3%	25797*	41.7%	61930
1986-87	29947	62.2%	18200	37.8%	48147	2007-08	36985	59.5%	25215*	40.5%	62200
1987-88	30067	57.0%	22695	43.0%	52762	2008-09	37273	60.7%	24141*	39.3%	61414
1988-89	32251	57.6%	23780	42.4%	56031	2009-10	42280	68.6%	19312*	31.4%	61592
1989-90	28838	51.6%	26998	48.4%	55836	2010-11	45333	70.7%	18761*	29.3%	64094

<sup>\*</sup>There are several types of course categories within the credit and non-credit system; prior to 1990-91, the headcount number for non-credit students represented an unduplicated count within each of the various non-credit course categories. Beginning 1990-91, the unduplicated headcount number represents an unduplicated count between all non-credit course categories. However there is still potential duplication between credit and non-credit, i.e., a student who takes both credit and non-credit courses is counted twice. Beginning Fall 2002 the total includes upper division students.

Department of Institutional Research and Effectiveness

Source: 1969-70 to 1976-77, "Report for Florida Community Colleges"

Source: Student Database (AA-1 Report Series)

Revised: 7/25/11

TABLE 29
ANNUAL UNDUPLICATED HEADCOUNT
COMPARISON OF ENROLLMENT TO COMPLETERS BY GENDER AND ETHNICITY BASED ON DEGREE PROGRAM CODES

Reporting	<u> </u>		Whi	te	Bla	ck	Hisp		Asi		Am. I	ndian	Not Re	ported		Totals	
Year	Program		Female	Male	Female	Male	Female	Male	Female	Male	Female	Male	Female	Male	Female	Male	All
2007-08	Baccalaureate	Е	1576	599	213	62	115	51	48	24	12	6	108	59	2072	801	2873
		C	296	107	35	8	13	6	7	5	1	1	22	11	374	138	512
	Education Preparation	Е	74	15	2	1	1	1	1	0	1	0	20	4	99	21	120
		$\mathbf{C}$	47	9	1	0	1	0	1	0	1	0	14	3	65	12	77
	AA Degree	Е	7159	5506	1263	596	544	425	286	229	36	34	637	501	9925	7291	17216
		$\mathbf{C}$	996	591	123	33	46	34	27	31	8	2	87	61	1287	752	2039
	AAS/AS Degree	Е	2728	1818	555	238	192	133	93	66	21	8	225	140	3814	2403	6217
	_	$\mathbf{C}$	450	163	59	14	35	16	15	3	4	0	27	10	590	206	796
	Advanced Technical	Е	11	5	3	0	0	0	1	0	0	0	2	0	17	5	22
	Certificate	C	11	3	3	1	0	0	2	0	0	0	1	0	17	4	21
	PSV Certificate	Е	460	756	97	58	43	69	12	13	9	8	57	78	678	982	1660
		C	124	106	18	11	10	12	3	5	1	0	14	10	170	144	314
	Applied Technical	Е	59	121	13	10	4	4	1	1	0	1	6	10	83	147	230
	Diploma	C	26	70		4	1	0	1	0	1	1	3	7	35	82	117
	PSAV Certificate	E	25	101	1	10	0	10	1	1	0	1	1	3	28	126	154
		C	29	112	5	4	0	12	0	3	0	1	1	2	35	134	169
	Vocational Pre-Degree	Е	1725	495	512	75	160	48	75	43	11	5	19	3	2502	669	3171
	Undeclared	E	2718	1926	175	92	98	106	76	53	12	9	33	24	3112	2210	5322
	Total	Е	16535	11342	2834	1142	1157	847	594	430	102	72	1108	822	22330	14655	36985
	10001	C	1979	1161	247	75	106	80	56	47	16	5	169	104	2573	1472	4045
2008-09	Baccalaureate	Е	1916	791	293	84	161	67	56	21	13	4		79	2582	1046	3628
		C	405	123		9	24	8		4	3	1	32	17	510	162	672
	Education Preparation	E	57	18		0	1	1	1	0	0	0	11	2	70	21	91
	2 data de la reparación	C	25	5	0	0	0	0	0	0	0	0	6	1	31	6	37
	AA Degree	Е	6179	5178	1117	596	514	377	267	207	42	22	590	473	8709	6853	15562
	THI DOGICE	C	1010	625	117	43	77	43	40	32	3	5	102	72	1349	820	2169
	AAS/AS Degree	Е	2523	1725	515	214	189	134	86	63	13	15	222	140	3548	2291	5839
	1115/115 2 05:00	C	439	177	56	15	30	7	22	7	0	1	49	20	596	227	823
	Advanced Technical	Е	3	3		0	0	1	1	0	0	0		0	6	4	10
	Certificate	C	9	3		0	0	0	0	0	0	0	1	0	11	3	14
	PSV Certificate	E	376	572	62	44	32	44	6	10	6	4	36	48	518	722	1240
	15 v Certificate	C	108	128		12	13	20	2	8	2	0	13	16	149	184	333
	Applied Technical	E	42	96		8	2	6	0	0	0	0		8	57	118	175
	Diploma	C	23	68		2	2	2	1	1	0	0	1	3	37	76	113
	PSAV Certificate	E	16	100	10	10	0	5	1	2	0	0	2	4	20	121	141
	1 SAV Certificate	C	22	91	2	10	0	1	0	1	0	0	2	5	26	108	134
	Vocational Pre-Degree	E	1817	520	578	85	171	72	87	44	11	4		6	2678	731	3409
	Undeclared	E	3365	2833	218	150	145	183	93	72	11	14	53	41	3885	3293	7178
	Total	Е	16294	11836	2795	1191	1215	890	598	419	96	63	1075	801	22073	15200	37273
	1 Utal	C			2793	91	1213 <b>146</b>	890 81	398 <b>76</b>	53	96 <b>8</b>	03 7			22073 2709		4295
	P P # .	C	2041	1220	232	91	140	81	/0	53	ð	7	206	134	2709	1586	4295

E = Enrollments

C = Completers

#### **TABLE 29 CONTINUED**

Reporting	5		Wh	ite	Bla	ıck	Hisp	anic	As	ian	Pacific 1	Islander	Am. l	Indian	Two or	r More	Not Re	ported		Totals	
Year	Program		Female	Male	Female	Male	Female	Male	Female	Male	Female	Male	Female	Male	Female	Male	Female	Male	Female	Male	All
2009-10	Baccalaureate	Е	2287	1015	382	103	189	71	73	29	0	0	12	3	0	0		97	3128	1318	4446
		C	399	141	46	10		18		0		0	5			0		15		185	701
	<b>Education Preparation</b>	E	63	21	0	0	2	1	2	1	0	0	0	0	0	0	11	3	78	26	104
		C	27	8		0		1	1	0		0	0			0	4	1		10	43
	AA Degree	Е	6088	5194		645		421	276	237		0	41	33		0		796	9200	7326	16526
		C	1148	750		37		45		28			2			0		71	1548	935	2483
	AAS/AS Degree	E	2672	1865		268		177		71		0	13			0		230	3958	2625	6583
		C	468	180		18		10		11		0	3			0		15	624	237	861
	Advanced Technical	E	5	1	0	0		0		0		0	0			0		0		1	10
	Certificate	C	2	2		0		0		0		0	0			0		0		2	4
	PSV Certificate	Е	374	444		33		32		12	-	0	4	-		0		45		569	1082
		C	169	124		17		10				0	0			0		14		169	400
	Applied Technical	Е	30	88		5		7		0		0	0			0		13		113	161
	Diploma	C	12	60		3		3				0	0			0		6		74	92
	PSAV Certificate	E	27	180		13		10		4	•	0	0	-		0		40		247	287
	**	C	6	106		7		8		2		0	0			0				156	169
	Vocational Pre-Degree	Е	2357	698		142		94		55		0	13	8		0		6		1003	4507
	Undeclared	E	3605	3609		214		251	143	92			20			0		54		4246	8574
	Total	E	17508	13115		1423		1064		501	0	0	103	87		0		1284	24806	17474	42280
		C	2231	1371	276	92	171	95		46		0	10			0	203	155	2985	1768	4753
2010-11	Baccalaureate	E	2644	1224		130	253	84	98	47	1	2	9	4	3	0		115	3741	1606	5347
		C	535	218	58	13		10	14	7	0	0	2	2		0		31	699	281	980
	Professional Certificate	E	42	11	4	3	5	1	0	1	0	0	0	0	0	0	7	2	58	18	76
		C	8	3		0		0	0	0	0	0	0			0		1		4	16
	<b>Education Preparation</b>	E	94	27		0		1	1	1	1	0	0		-	0		4		33	148
		C	35	8		0		1	0	1		0	0			0		1		11	53
	AA Degree	Е	6227	5317		873		574		269		4	36			35		734	9630	7843	17473
		C	1203	766		61	98	56		27			3			1		100		1012	2674
	AAS/AS Degree	E	2910	2307	733	429		250		86		5	17			11	381	278	4405	3387	7792
		C	515	192		15		18		8		0	3			0		21	695	255	950
	Advanced Technical	E	8	2		0		0		0		0	0	-	-	0	-	0		2	18
	Certificate	C	11	2		0		0		0		0	0			0		0		2	15
	PSV Certificate	Е	345	416		46		38		17		2	4			1	35	41	465	567	1032
		C	130	120		9		16		4		0	1			0		8		159	327
	Applied Technical	E	38	91	8	2		4		2		0	0			0		11	55	110	165
	Diploma	C	18	57		0		8		2		0	0			0		6		73	96
	PSAV Certificate	Е	33	235		17		16		4	-	0	0	-	-	0		44	51	316	367
	· · · · · · · · · · · · · · · · · · ·	<u>C</u>	10	101	3	7		8		2		0	0			0			17	143	160
	Vocational Pre-Degree	Е	2693	853		191	346	128		54			5			9		15	4291	1258	5549
	Undeclared	E	2945	3006		216		255		66			18			13		74		3648	7366
	Total	E	17979	13489	4154	1907	1885	1351	709	547		18	89			69	1654	1318	26545	18788	45333
		C	2465	1467	316	105	184	117	88	51	0	0	9	6	0	1	269	193	3331	1940	5271

E = Enrollments C = Completers

Department of Institutional Research and Effectiveness Source: Student Database (AA-1 Report Series) Revised: 7/15/11

### TABLE 30 ANNUAL UNDUPLICATED HEADCOUNT ENROLLMENT BY PROGRAM CODE

Active program specializations are listed under each CIP code. Only programs that were active in the most recent year are shown. The specializations are indented and italicized for readability.

		_
H'	aria	lo.

Florida						
CIP Code	BACCALAUREATE DEGREES (BAS, BS)	2006-07	2007-08	2008-09	2009-10	2010-11
1105208010	Banking	28	66	97	103	79
1102601011	Biology	*	*	*	30	199
	Business Administration	*	*	*	85	276
1105202011						
1101313030	Business Technology Education	4	7	8	5	8
1105106020	Dental Hygiene	161	191	213	178	180
1101399990	Educational Studies	*	38	145	224	258
1101312020	Elementary Education	365	374	327	343	323
1101310010	Exceptional Student Education	201	212	216	187	152
1105122111	Health Services Administration	*	37	204	366	562
1105211010	International Business	196	264	276	264	208
1105202990	Management & Organizational Leadership	*	48	348	578	633
1101313165	Middle Grades General Science Education 5-9	*	1	5	10	12
1101313112	Middle Grades Mathematics Education 5-9	*	2	4	7	10
1105138012	Nursing	460	555	670	789	986
	Orthotics and Prosthetics	45	47	42	51	57
1105123070						
1102203022	Paralegal Studies	81	113	146	184	212
1104404010	Public Policy & Administration	*	*	*	*	24
1104399990	Public Safety Administration	158	211	263	332	394
1101313220	Secondary Biology Teacher Education	28	29	18	18	16
1101313111	Secondary Mathematics Teacher Education	41	36	28	26	25
		*	*	*	79	
1100302990	Sustainability Management					147
1101313090	Technology Education	8	16	18	13	15
1101110990	Technology Management	519	500	449	405	422
1105108080	Veterinary Technology	127	126	151	169	149
5551399990	Educator Preparation Institute - Impact	116	120	91	104	148
	TOTAL BACCALAUREATE DEGREES	2538	2993	3719	4550	5495
	PROFESSIONAL CERTIFICATES	2006-07	2007-08	2008-09	2009-10	2010-11
5552203020	Paralegal Studies	*	*	*	*	66
5554399990	Gangs Enforcement Management	*	*	*	*	3
5555108080	Veterinary Practice Management	*	*	*	*	7
3333100000	TOTAL PROFESSIONAL CERTIFICATES	0	0	0	0	76
		U	U		U	70
1192401010	ASSOCIATE IN ARTS DEGREE (AA)	2006-07	2007-08	2008-09	2009-10	2010-11
		17805	17216	15562	16526	17473
				15562		
	ASSOCIATE IN SCIENCE DEGREES (AS)	2006-07	2007-08	15562 2008-09	2009-10	2010-11
1507010100	ASSOCIATE IN SCIENCE DEGREES (AS) Accounting Technology	<b>2006-07</b> 243	<b>2007-08</b> 219	15562 2008-09 188	<b>2009-10</b> 187	<b>2010-11</b>
1507010100 1615010100	ASSOCIATE IN SCIENCE DEGREES (AS) Accounting Technology Architectural Design & Construction Technology	2006-07 243 127	2007-08 219 117	15562 2008-09 188 104	2009-10 187 105	2010-11 103 112
1507010100	ASSOCIATE IN SCIENCE DEGREES (AS) Accounting Technology	<b>2006-07</b> 243	<b>2007-08</b> 219	15562 2008-09 188	<b>2009-10</b> 187	<b>2010-11</b>
1507010100 1615010100	ASSOCIATE IN SCIENCE DEGREES (AS)  Accounting Technology Architectural Design & Construction Technology Aviation Maintenance Management	2006-07 243 127	2007-08 219 117	15562 2008-09 188 104 20	2009-10 187 105	2010-11 103 112 33
1507010100 1615010100 1649010401 1506040102	ASSOCIATE IN SCIENCE DEGREES (AS)  Accounting Technology Architectural Design & Construction Technology Aviation Maintenance Management Business Administration & Management	2006-07 243 127 25 575	2007-08 219 117 23 579	15562 2008-09 188 104 20 388	187 105 40 453	2010-11 103 112 33 682
1507010100 1615010100 1649010401 1506040102 1506040102	ASSOCIATE IN SCIENCE DEGREES (AS)  Accounting Technology Architectural Design & Construction Technology Aviation Maintenance Management Business Administration & Management Business Administration & Management	2006-07 243 127 25 575 575	2007-08 219 117 23 579 579	15562 2008-09 188 104 20 388 388	2009-10 187 105 40 453 451	2010-11 103 112 33 682 677
1507010100 1615010100 1649010401 1506040102 1506040102 1506040102	ASSOCIATE IN SCIENCE DEGREES (AS)  Accounting Technology Architectural Design & Construction Technology Aviation Maintenance Management Business Administration & Management Business Administration & Management Insurance Services	2006-07 243 127 25 575 575 *	2007-08 219 117 23 579 579 *	15562 2008-09 188 104 20 388 388 *	2009-10 187 105 40 453 451 2	2010-11 103 112 33 682 677 5
1507010100 1615010100 1649010401 1506040102 1506040102 1506040102 1615040200	ASSOCIATE IN SCIENCE DEGREES (AS)  Accounting Technology Architectural Design & Construction Technology Aviation Maintenance Management Business Administration & Management Business Administration & Management Insurance Services Computer Engineering Technology	2006-07 243 127 25 575 575 * 42	2007-08 219 117 23 579 579 * 52	15562 2008-09 188 104 20 388 388 * 68	2009-10 187 105 40 453 451 2 129	2010-11 103 112 33 682 677 5 153
1507010100 1615010100 1649010401 1506040102 1506040102 1506040102	ASSOCIATE IN SCIENCE DEGREES (AS)  Accounting Technology Architectural Design & Construction Technology Aviation Maintenance Management Business Administration & Management Business Administration & Management Insurance Services	2006-07 243 127 25 575 575 * 42 42	2007-08 219 117 23 579 579 * 52 52	15562 2008-09 188 104 20 388 388 * 68 68	2009-10 187 105 40 453 451 2 129 129	2010-11 103 112 33 682 677 5
1507010100 1615010100 1649010401 1506040102 1506040102 1506040102 1615040200	ASSOCIATE IN SCIENCE DEGREES (AS)  Accounting Technology Architectural Design & Construction Technology Aviation Maintenance Management Business Administration & Management Business Administration & Management Insurance Services Computer Engineering Technology	2006-07 243 127 25 575 575 * 42	2007-08 219 117 23 579 579 * 52	15562 2008-09 188 104 20 388 388 * 68	2009-10 187 105 40 453 451 2 129	2010-11 103 112 33 682 677 5 153
1507010100 1615010100 1649010401 1506040102 1506040102 1506040102 1615040200 1615040200 1506120106	ASSOCIATE IN SCIENCE DEGREES (AS)  Accounting Technology Architectural Design & Construction Technology Aviation Maintenance Management Business Administration & Management Business Administration & Management Insurance Services Computer Engineering Technology Information Tech (IT) Security Information Tech (IT) Security	2006-07 243 127 25 575 575 * 42 42 *	2007-08 219 117 23 579 579 * 52 52 *	15562 2008-09 188 104 20 388 388 * 68 68 68	2009-10 187 105 40 453 451 2 129 129 *	2010-11 103 112 33 682 677 5 153 153 138
1507010100 1615010100 1649010401 1506040102 1506040102 1506040102 1615040200 1615040200 1506120106 1507030600	ASSOCIATE IN SCIENCE DEGREES (AS)  Accounting Technology Architectural Design & Construction Technology Aviation Maintenance Management Business Administration & Management Business Administration & Management Insurance Services Computer Engineering Technology Information Tech (IT) Security Information Tech (IT) Security Computer Information Administration	2006-07 243 127 25 575 575 * 42 42 * 55	2007-08 219 117 23 579 579 * 52 52 * 45	15562 2008-09 188 104 20 388 388 * 68 68 68 42	2009-10 187 105 40 453 451 2 129 129 *	2010-11 103 112 33 682 677 5 153 153 138 0
1507010100 1615010100 1649010401 1506040102 1506040102 1506040102 1615040200 1506120106 1507030600 1507030500	ASSOCIATE IN SCIENCE DEGREES (AS)  Accounting Technology Architectural Design & Construction Technology Aviation Maintenance Management Business Administration & Management Business Administration & Management Insurance Services Computer Engineering Technology Information Tech (IT) Security Information Tech (IT) Security Computer Information Administration Computer Programming and Analysis	2006-07 243 127 25 575 575 * 42 42 * 55 12	2007-08 219 117 23 579 579 * 52 52 52 * 45 72	15562 2008-09 188 104 20 388 388 * 68 68 42 129	2009-10  187 105 40 453 451 2 129 129 8 0 62	2010-11 103 112 33 682 677 5 153 153 138 0 127
1507010100 1615010100 1649010401 1506040102 1506040102 1506040102 1615040200 1506120106 1507030600 1507030500	ASSOCIATE IN SCIENCE DEGREES (AS)  Accounting Technology Architectural Design & Construction Technology Aviation Maintenance Management Business Administration & Management Business Administration & Management Insurance Services Computer Engineering Technology Information Tech (IT) Security Information Tech (IT) Security Computer Information Administration Computer Programming and Analysis Computer/Web Programming and Analysis	2006-07 243 127 25 575 575 * 42 42 * 55 12 *	2007-08 219 117 23 579 * 52 52 * 45 72 *	15562 2008-09 188 104 20 388 388 * 68 68 42 129 *	2009-10  187 105 40 453 451 2 129 129 8 0 62 62	2010-11 103 112 33 682 677 5 153 153 138 0 127 127
1507010100 1615010100 1649010401 1506040102 1506040102 1506040102 1615040200 1506120106 1507030600 1507030500 1507030500 1743010600	ASSOCIATE IN SCIENCE DEGREES (AS)  Accounting Technology Architectural Design & Construction Technology Aviation Maintenance Management Business Administration & Management Business Administration & Management Insurance Services Computer Engineering Technology Information Tech (IT) Security Information Tech (IT) Security Computer Information Administration Computer Programming and Analysis Computer/Web Programming and Analysis Crime Scene Technology	2006-07 243 127 25 575 575 * 42 42 * 55 12 * 320	2007-08 219 117 23 579 * 52 52 52 * 45 72 * 239	15562 2008-09 188 104 20 388 388 * 68 68 42 129 *	2009-10  187 105 40 453 451 2 129 129 8 0 62 62 258	2010-11 103 112 33 682 677 5 153 153 138 0 127 127 296
1507010100 1615010100 1649010401 1506040102 1506040102 1506040102 1615040200 1506120106 1507030600 1507030500	ASSOCIATE IN SCIENCE DEGREES (AS)  Accounting Technology Architectural Design & Construction Technology Aviation Maintenance Management Business Administration & Management Business Administration & Management Insurance Services Computer Engineering Technology Information Tech (IT) Security Information Tech (IT) Security Computer Information Administration Computer Programming and Analysis Computer/Web Programming and Analysis Crime Scene Technology Criminal Justice Technology	2006-07 243 127 25 575 575 * 42 42 * 55 12 * 320 89	2007-08 219 117 23 579 579 * 52 52 45 72 * 239 205	15562 2008-09 188 104 20 388 388 * 68 68 42 129 * 228 271	2009-10 187 105 40 453 451 2 129 129 129 62 62 258 374	2010-11 103 112 33 682 677 5 153 153 138 0 127 127
1507010100 1615010100 1649010401 1506040102 1506040102 1506040102 1615040200 1506120106 1507030600 1507030500 1507030500 1743010600	ASSOCIATE IN SCIENCE DEGREES (AS)  Accounting Technology Architectural Design & Construction Technology Aviation Maintenance Management Business Administration & Management Business Administration & Management Insurance Services Computer Engineering Technology Information Tech (IT) Security Information Tech (IT) Security Computer Information Administration Computer Programming and Analysis Computer/Web Programming and Analysis Crime Scene Technology	2006-07 243 127 25 575 575 * 42 42 * 55 12 * 320	2007-08 219 117 23 579 * 52 52 52 * 45 72 * 239	15562 2008-09 188 104 20 388 388 * 68 68 42 129 *	2009-10  187 105 40 453 451 2 129 129 8 0 62 62 258	2010-11 103 112 33 682 677 5 153 153 138 0 127 127 296
1507010100 1615010100 1649010401 1506040102 1506040102 1506040102 1615040200 1506120106 1507030600 1507030500 1743010600 1743010300 1743010300	ASSOCIATE IN SCIENCE DEGREES (AS)  Accounting Technology Architectural Design & Construction Technology Aviation Maintenance Management Business Administration & Management Business Administration & Management Insurance Services Computer Engineering Technology Information Tech (IT) Security Information Tech (IT) Security Computer Information Administration Computer Programming and Analysis Computer/Web Programming and Analysis Crime Scene Technology Criminal Justice Technology Public Safety	2006-07 243 127 25 575 575 * 42 42 * 55 12 * 320 89	2007-08 219 117 23 579 579 * 52 52 45 72 239 205 205	15562 2008-09 188 104 20 388 388 * 68 68 42 129 * 228 271	2009-10 187 105 40 453 451 2 129 129 129 62 62 258 374	2010-11 103 112 33 682 677 5 153 153 127 127 296 581 581
1507010100 1615010100 1649010401 1506040102 1506040102 1506040102 1615040200 1506120106 1507030600 1507030500 1743010300 1743010300 1743010300 1507030601	ASSOCIATE IN SCIENCE DEGREES (AS)  Accounting Technology Architectural Design & Construction Technology Aviation Maintenance Management Business Administration & Management Business Administration & Management Insurance Services Computer Engineering Technology Information Tech (IT) Security Information Tech (IT) Security Computer Information Administration Computer Programming and Analysis Computer/Web Programming and Analysis Crime Scene Technology Criminal Justice Technology Public Safety Database Technology	2006-07 243 127 25 575 575 * 42 42 * 55 12 * 320 89 89 1	2007-08 219 117 23 579 579 * 52 52 45 72 239 205 205 6	15562 2008-09 188 104 20 388 388 * 68 68 42 129 * 228 271 271 0	2009-10 187 105 40 453 451 2 129 129 2 62 62 258 374 374 0	2010-11 103 112 33 682 677 5 153 153 127 127 127 127 296 581 581
1507010100 1615010100 1649010401 1506040102 1506040102 1506040102 1615040200 1506120106 1507030600 1507030500 1743010600 1743010300 1743010300 1743010300 1743010300 1743010300 1743010300	ASSOCIATE IN SCIENCE DEGREES (AS)  Accounting Technology Architectural Design & Construction Technology Aviation Maintenance Management Business Administration & Management Business Administration & Management Insurance Services Computer Engineering Technology Information Tech (IT) Security Information Tech (IT) Security Computer Information Administration Computer Programming and Analysis Computer/Web Programming and Analysis Crime Scene Technology Criminal Justice Technology Public Safety Database Technology Dental Hygiene	2006-07 243 127 25 575 575 * 42 42 * 55 12 * 320 89 89 1 89	2007-08 219 117 23 579 579 * 52 52 45 72 239 205 205 6 101	15562 2008-09 188 104 20 388 388 * 68 68 42 129 * 228 271 271 0 103	2009-10 187 105 40 453 451 2 129 129 8 0 62 62 258 374 374 0 94	2010-11 103 112 33 682 677 5 153 153 127 127 296 581 581 0 87
1507010100 1615010100 1649010401 1506040102 1506040102 1506040102 1615040200 1615040200 1507030600 1507030500 1743010600 1743010300 1743010300 1507030601 1317010200 1610010202	ASSOCIATE IN SCIENCE DEGREES (AS)  Accounting Technology Architectural Design & Construction Technology Aviation Maintenance Management Business Administration & Management Business Administration & Management Insurance Services Computer Engineering Technology Information Tech (IT) Security Information Tech (IT) Security Computer Information Administration Computer Programming and Analysis Computer/Web Programming and Analysis Crime Scene Technology Criminal Justice Technology Public Safety Database Technology Dental Hygiene Digital Media/Multimedia Technology	2006-07 243 127 25 575 575 * 42 42 * 555 12 320 89 89 11 89 110	2007-08 219 117 23 579 579 * 52 52 45 72 239 205 205 6 101 145	15562 2008-09 188 104 20 388 388 * 68 68 * 42 129 * 228 271 271 0 103 183	2009-10  187 105 40 453 451 2 129 129 62 62 258 374 374 0 94 88	2010-11 103 112 33 682 677 5 153 153 138 0 127 296 581 581 0 87 206
1507010100 1615010100 1649010401 1506040102 1506040102 1506040102 1615040200 1615040200 1506120106 1507030600 1507030500 1743010600 1743010300 1743010300 1507030500 1743010300 1743010300 1507030601 1317010200 1610010202	ASSOCIATE IN SCIENCE DEGREES (AS)  Accounting Technology Architectural Design & Construction Technology Aviation Maintenance Management Business Administration & Management Business Administration & Management Insurance Services Computer Engineering Technology Information Tech (IT) Security Information Tech (IT) Security Computer Information Administration Computer Programming and Analysis Computer/Web Programming and Analysis Crime Scene Technology Criminal Justice Technology Public Safety Database Technology Dental Hygiene Digital Media/Multimedia Technology Digital Arts, Media, and Interactive Web	2006-07 243 127 25 575 575 * 42 42 * 555 12 89 89 89 11 89 110 *	2007-08 219 117 23 579 579 * 52 52 45 72 239 205 205 6 101 145 *	15562 2008-09 188 104 20 388 388 * 68 68 * 42 129 * 228 271 271 0 103 183 *	2009-10  187 105 40 453 451 2 129 129 62 62 258 374 374 0 94 88 88	2010-11 103 112 33 682 677 5 153 153 138 0 127 296 581 581 0 87 206 206
1507010100 1615010100 1649010401 1506040102 1506040102 1506040102 1615040200 1615040200 1507030600 1507030500 1743010600 1743010300 1743010300 1507030601 1317010200 1610010202	ASSOCIATE IN SCIENCE DEGREES (AS)  Accounting Technology Architectural Design & Construction Technology Aviation Maintenance Management Business Administration & Management Business Administration & Management Insurance Services Computer Engineering Technology Information Tech (IT) Security Information Tech (IT) Security Computer Information Administration Computer Programming and Analysis Computer Programming and Analysis Crime Scene Technology Criminal Justice Technology Public Safety Database Technology Dental Hygiene Digital Media/Multimedia Technology Digital Arts, Media, and Interactive Web Drafting and Design Technology	2006-07 243 127 25 575 575 * 42 42 * 555 12 320 89 89 11 89 110	2007-08 219 117 23 579 579 * 52 52 45 72 239 205 205 6 101 145	15562 2008-09 188 104 20 388 388 * 68 68 * 42 129 * 228 271 271 0 103 183	2009-10  187 105 40 453 451 2 129 129 62 62 258 374 374 0 94 88	2010-11 103 112 33 682 677 5 153 153 138 0 127 296 581 581 0 87 206
1507010100 1615010100 1649010401 1506040102 1506040102 1506040102 1615040200 1615040200 1506120106 1507030600 1507030500 1743010600 1743010300 1743010300 1507030500 1743010300 1743010300 1507030601 1317010200 1610010202	ASSOCIATE IN SCIENCE DEGREES (AS)  Accounting Technology Architectural Design & Construction Technology Aviation Maintenance Management Business Administration & Management Business Administration & Management Insurance Services Computer Engineering Technology Information Tech (IT) Security Information Tech (IT) Security Computer Information Administration Computer Programming and Analysis Computer/Web Programming and Analysis Crime Scene Technology Criminal Justice Technology Public Safety Database Technology Dental Hygiene Digital Media/Multimedia Technology Digital Arts, Media, and Interactive Web	2006-07 243 127 25 575 575 * 42 42 * 555 12 89 89 89 11 89 110 *	2007-08 219 117 23 579 579 * 52 52 45 72 239 205 205 6 101 145 *	15562 2008-09 188 104 20 388 388 * 68 68 * 42 129 * 228 271 271 0 103 183 *	2009-10  187 105 40 453 451 2 129 129 62 62 258 374 374 0 94 88 88	2010-11 103 112 33 682 677 5 153 153 138 0 127 296 581 581 0 87 206 206
1507010100 1615010100 1649010401 1506040102 1506040102 1506040102 1615040200 1615040200 1506120106 1507030600 1507030500 1743010600 1743010300 1743010300 1507030500 1743010300 1743010300 1507030601 1317010200 1610010202 1610010202	ASSOCIATE IN SCIENCE DEGREES (AS)  Accounting Technology Architectural Design & Construction Technology Aviation Maintenance Management Business Administration & Management Business Administration & Management Insurance Services Computer Engineering Technology Information Tech (IT) Security Information Tech (IT) Security Computer Information Administration Computer Programming and Analysis Computer/Web Programming and Analysis Crime Scene Technology Criminal Justice Technology Public Safety Database Technology Dental Hygiene Digital Media/Multimedia Technology Digital Arts, Media, and Interactive Web Drafting and Design Technology Early Childhood Education	2006-07  243 127 25 575 575 * 42 42 * 555 12 * 320 89 89 110 * 43 237	2007-08 219 117 23 579 579 * 52 52 45 72 239 205 205 6 101 145 * 33 214	15562 2008-09 188 104 20 388 388 * 68 68 42 129 * 228 271 271 0 103 183 * 37 227	2009-10  187 105 40 453 451 2 129 129 62 62 258 374 374 0 94 88 88 31 261	2010-11 103 112 33 682 677 5 153 153 138 0 127 127 296 581 581 0 87 206 206 40 322
1507010100 1615010100 1649010401 1506040102 1506040102 1506040102 1615040200 1615040200 1506120106 1507030600 1507030500 1743010300 1743010300 1743010300 1507030501 1317010202 1610010202 1615020200 1420020203 1744040102	ASSOCIATE IN SCIENCE DEGREES (AS)  Accounting Technology Architectural Design & Construction Technology Aviation Maintenance Management Business Administration & Management Business Administration & Management Insurance Services Computer Engineering Technology Information Tech (IT) Security Information Tech (IT) Security Computer Information Administration Computer Programming and Analysis Computer/Web Programming and Analysis Crime Scene Technology Criminal Justice Technology Public Safety Database Technology Dental Hygiene Digital Media/Multimedia Technology Digital Arts, Media, and Interactive Web Drafting and Design Technology Early Childhood Education Emergency Administration & Management	2006-07  243 127 25 575 575 * 42 42 * 555 12 * 320 89 89 110 * 43 237 36	2007-08 219 117 23 579 579 * 52 52 45 72 239 205 6 101 145 * 33 214 47	15562 2008-09 188 104 20 388 388 * 68 68 42 129 * 228 271 271 0 103 183 * 37 227 44	2009-10  187 105 40 453 451 2 129 129 62 62 258 374 0 94 88 88 31 261 43	2010-11 103 112 33 682 677 5 153 153 153 127 296 581 0 87 206 206 40 322 53
1507010100 1615010100 1649010401 1506040102 1506040102 1506040102 1615040200 1506120106 1507030600 1507030500 1743010300 1743010300 1743010300 1317010200 1610010202 1610010202 1615020200 1420020203 1744040102 1317020601	ASSOCIATE IN SCIENCE DEGREES (AS)  Accounting Technology Architectural Design & Construction Technology Aviation Maintenance Management Business Administration & Management Business Administration & Management Insurance Services Computer Engineering Technology Information Tech (IT) Security Information Tech (IT) Security Computer Information Administration Computer Programming and Analysis Computer Programming and Analysis Crime Scene Technology Criminal Justice Technology Public Safety Database Technology Dental Hygiene Digital Media/Multimedia Technology Digital Arts, Media, and Interactive Web Drafting and Design Technology Early Childhood Education Emergency Administration & Management Emergency Medical Services	2006-07  243 127 25 575 575  * 42 42  * 555 12  * 320 89 89 11 89 110  * 43 237 36 151	2007-08 219 117 23 579 579 * 52 52 45 72 * 239 205 6 101 145 * 33 214 47 153	15562 2008-09 188 104 20 388 388 * 68 68 42 129 * 228 271 271 0 103 183 * 37 227 44 148	2009-10  187 105 40 453 451 2 129 129 62 62 258 374 0 94 88 88 31 261 43 80	2010-11 103 112 33 682 677 5 153 153 138 0 127 127 296 581 0 87 206 206 40 322 53 54
1507010100 1615010100 1649010401 1506040102 1506040102 1506040102 1615040200 1506120106 1507030600 1507030500 1743010300 1743010300 1743010300 1317010200 1610010202 1610010202 1615020200 1420020203 1744040102 1317020601 1615000001	ASSOCIATE IN SCIENCE DEGREES (AS)  Accounting Technology Architectural Design & Construction Technology Aviation Maintenance Management Business Administration & Management Business Administration & Management Insurance Services Computer Engineering Technology Information Tech (IT) Security Information Tech (IT) Security Computer Information Administration Computer Programming and Analysis Computer Programming and Analysis Crime Scene Technology Criminal Justice Technology Public Safety Database Technology Dental Hygiene Digital Media/Multimedia Technology Digital Arts, Media, and Interactive Web Drafting and Design Technology Early Childhood Education Emergency Administration & Management Emergency Medical Services Engineering Technology	2006-07  243 127 25 575 575  * 42 42  * 55 12  * 320 89 89 11 89 110  * 43 237 36 151  *	2007-08 219 117 23 579 579 * 52 52 45 72 * 239 205 205 6 101 145 * 33 214 47 153 *	15562 2008-09 188 104 20 388 388 * 68 68 * 42 129 * 228 271 271 0 103 183 * 37 227 44 148 *	2009-10  187 105 40 453 451 2 129 129 129 62 62 258 374 374 0 94 88 88 31 261 43 80 91	2010-11 103 112 33 682 677 5 153 153 127 296 581 0 87 206 206 40 322 53 54 130
1507010100 1615010100 1649010401 1506040102 1506040102 1506040102 1615040200 1506120106 1507030600 1507030500 1743010300 1743010300 1743010300 1317010200 1610010202 1610010202 1615020200 1744040102 1317020601 1615000001 1715059901	ASSOCIATE IN SCIENCE DEGREES (AS)  Accounting Technology Architectural Design & Construction Technology Aviation Maintenance Management Business Administration & Management Business Administration & Management Insurance Services Computer Engineering Technology Information Tech (IT) Security Information Tech (IT) Security Computer Information Administration Computer Programming and Analysis Computer Programming and Analysis Crime Scene Technology Criminal Justice Technology Public Safety Database Technology Dental Hygiene Digital Media/Multimedia Technology Drigital Arts, Media, and Interactive Web Drafting and Design Technology Early Childhood Education Emergency Administration & Management Emergency Medical Services Engineering Technology Environmental Science Technology	2006-07  243 127 25 575 575  * 42 42  * 55 12  * 320 89 89 11 89 110  * 43 237 36 151  * *	2007-08 219 117 23 579 579 * 52 52 45 72 * 239 205 205 6 101 145 * 33 214 47 153 * *	15562 2008-09 188 104 20 388 388 * 68 68 * 42 129 * 228 271 271 0 103 183 * 37 227 44 148 *	2009-10 187 105 40 453 451 2 129 129 129 62 258 374 374 0 94 88 88 31 261 43 80 91	2010-11 103 112 33 682 677 5 153 153 138 0 127 127 296 581 581 0 87 206 206 40 322 53 54 130 108
1507010100 1615010100 1649010401 1506040102 1506040102 1506040102 1615040200 1506120106 1507030600 1507030500 1743010300 1743010300 1743010300 1743010300 1743010300 1743010300 1743010300 1743010300 1507030601 1317010200 1610010202 1615020200 1420020203 1744040102 1317020601 1615000001 1715059901 1207020100	ASSOCIATE IN SCIENCE DEGREES (AS)  Accounting Technology Architectural Design & Construction Technology Aviation Maintenance Management Business Administration & Management Business Administration & Management Insurance Services Computer Engineering Technology Information Tech (IT) Security Information Tech (IT) Security Computer Information Administration Computer Programming and Analysis Computer Programming and Analysis Crime Scene Technology Criminal Justice Technology Public Safety Database Technology Dental Hygiene Digital Media/Multimedia Technology Digital Arts, Media, and Interactive Web Drafting and Design Technology Early Childhood Education Emergency Administration & Management Emergency Medical Services Engineering Technology Environmental Science Technology Financial Services Banking	2006-07  243 127 25 575 575 * 42 42 * 55 12 * 320 89 89 11 89 110 * 43 237 36 151 * * *	2007-08 219 117 23 579 579 * 52 52 45 72 239 205 205 6 101 145 * 33 214 47 153 * * 6	15562 2008-09 188 104 20 388 388 * 68 68 * 42 129 * 228 271 271 0 103 183 * 37 227 44 148 * 18	2009-10  187 105 40 453 451 2 129 129 129 8 0 62 62 258 374 374 0 94 88 88 31 261 43 80 91 41	2010-11 103 112 33 682 677 5 153 153 153 127 296 581 581 0 87 206 206 40 322 53 54 130 108 36
1507010100 1615010100 1649010401 1506040102 1506040102 1506040102 1615040200 1506120106 1507030600 1507030500 1743010300 1743010300 1743010300 1317010200 1610010202 1610010202 1615020200 1744040102 1317020601 1615000001 1715059901	ASSOCIATE IN SCIENCE DEGREES (AS)  Accounting Technology Architectural Design & Construction Technology Aviation Maintenance Management Business Administration & Management Business Administration & Management Insurance Services Computer Engineering Technology Information Tech (IT) Security Information Tech (IT) Security Computer Information Administration Computer Programming and Analysis Computer Programming and Analysis Crime Scene Technology Criminal Justice Technology Public Safety Database Technology Dental Hygiene Digital Media/Multimedia Technology Drigital Arts, Media, and Interactive Web Drafting and Design Technology Early Childhood Education Emergency Administration & Management Emergency Medical Services Engineering Technology Environmental Science Technology	2006-07  243 127 25 575 575  * 42 42  * 55 12  * 320 89 89 11 89 110  * 43 237 36 151  * *	2007-08 219 117 23 579 579 * 52 52 45 72 * 239 205 205 6 101 145 * 33 214 47 153 * *	15562 2008-09 188 104 20 388 388 * 68 68 * 42 129 * 228 271 271 0 103 183 * 37 227 44 148 *	2009-10 187 105 40 453 451 2 129 129 129 62 258 374 374 0 94 88 88 31 261 43 80 91	2010-11 103 112 33 682 677 5 153 153 138 0 127 127 296 581 581 0 87 206 206 40 322 53 54 130 108
1507010100 1615010100 1649010401 1506040102 1506040102 1506040102 1615040200 1506120106 1507030600 1507030500 1743010300 1743010300 1743010300 1743010300 1743010300 1743010300 1743010300 1743010300 1507030601 1317010200 1610010202 1615020200 1420020203 1744040102 1317020601 1615000001 1715059901 1207020100	ASSOCIATE IN SCIENCE DEGREES (AS)  Accounting Technology Architectural Design & Construction Technology Aviation Maintenance Management Business Administration & Management Business Administration & Management Insurance Services Computer Engineering Technology Information Tech (IT) Security Information Tech (IT) Security Computer Information Administration Computer Programming and Analysis Computer Programming and Analysis Crime Scene Technology Criminal Justice Technology Public Safety Database Technology Dental Hygiene Digital Media/Multimedia Technology Digital Arts, Media, and Interactive Web Drafting and Design Technology Early Childhood Education Emergency Administration & Management Emergency Medical Services Engineering Technology Environmental Science Technology Financial Services Banking	2006-07  243 127 25 575 575 * 42 42 * 55 12 * 320 89 89 11 89 110 * 43 237 36 151 * * *	2007-08 219 117 23 579 579 * 52 52 45 72 239 205 205 6 101 145 * 33 214 47 153 * * 6	15562 2008-09 188 104 20 388 388 * 68 68 * 42 129 * 228 271 271 0 103 183 * 37 227 44 148 * 18	2009-10  187 105 40 453 451 2 129 129 129 8 0 62 62 258 374 374 0 94 88 88 31 261 43 80 91 41	2010-11 103 112 33 682 677 5 153 153 153 127 296 581 581 0 87 206 206 40 322 53 54 130 108 36
1507010100 1615010100 1649010401 1506040102 1506040102 1506040102 1615040200 1506120106 1507030500 1507030500 1743010600 1743010300 1743010300 1743010202 1610010202 1610010202 1615020200 1420020203 1744040102 1515000001 1715059901 1207020100 1743020100 1743020100	ASSOCIATE IN SCIENCE DEGREES (AS)  Accounting Technology Architectural Design & Construction Technology Aviation Maintenance Management Business Administration & Management Business Administration & Management Insurance Services Computer Engineering Technology Information Tech (IT) Security Information Tech (IT) Security Computer Information Administration Computer Programming and Analysis Computer Programming and Analysis Crime Scene Technology Criminal Justice Technology Public Safety Database Technology Dental Hygiene Digital Media/Multimedia Technology Digital Arts, Media, and Interactive Web Drafting and Design Technology Early Childhood Education Emergency Administration & Management Emergency Medical Services Engineering Technology Environmental Science Technology Financial Services Banking Fire Science Technology Funeral Services	2006-07  243 127 25 575 575 * 42 42 * 55 12 * 320 89 89 11 89 110 * 43 237 366 151 * * 243 74	2007-08 219 117 23 579 579 * 52 52 45 72 239 205 205 6 101 145 * 33 214 47 153 * * 6 243 91	15562 2008-09 188 104 20 388 388 * 68 68 42 129 * 228 271 271 0 103 183 * 37 227 44 148 * 18 255 106	2009-10  187 105 40 453 451 2 129 129 8 0 62 62 258 374 374 0 94 88 88 31 261 43 80 91 41 30 228 115	2010-11 103 112 33 682 677 5 153 153 153 127 127 296 581 581 0 87 206 206 40 322 53 54 130 108 36 244 140
1507010100 1615010100 1649010401 1506040102 1506040102 1506040102 151040200 1506120106 1507030500 1507030500 1743010600 1743010300 1743010300 1743010300 1743010300 1743010300 1743010300 1743010300 1743010300 1743010300 1743010300 1743010300 1743010300 1743010300 1743010300 1743020100 11207020100 1743020100 1743020100 1312030100 1650040200	ASSOCIATE IN SCIENCE DEGREES (AS)  Accounting Technology Architectural Design & Construction Technology Aviation Maintenance Management Business Administration & Management Business Administration & Management Insurance Services Computer Engineering Technology Information Tech (IT) Security Information Tech (IT) Security Computer Information Administration Computer Programming and Analysis Computer/Web Programming and Analysis Crime Scene Technology Criminal Justice Technology Public Safety Database Technology Dental Hygiene Digital Media/Multimedia Technology Digital Arts, Media, and Interactive Web Drafting and Design Technology Early Childhood Education Emergency Administration & Management Emergency Medical Services Engineering Technology Environmental Science Technology Financial Services Banking Fire Science Technology Funeral Services Graphic Design Technology	2006-07  243 127 25 575 575 * 42 42 * 55 12 * 320 89 89 11 89 110 * 43 237 36 151 * * 243 74 129	2007-08 219 117 23 579 579 * 52 52 45 72 239 205 205 6 101 145 * 33 214 47 153 * * 6 243 91 0	15562 2008-09 188 104 20 388 388 * 68 68 42 129 228 271 271 0 103 183 * 37 227 44 148 * 18 255 106 0	2009-10  187 105 40 453 451 2 129 129 8 0 62 258 374 374 0 94 88 88 31 261 43 80 91 41 30 228 115 0	2010-11 103 112 33 682 677 5 153 153 153 127 127 296 581 0 87 206 206 40 322 53 54 130 108 36 244 140 0
1507010100 1615010100 1649010401 1506040102 1506040102 1506040102 1506040102 1506120106 1507030500 1507030500 1743010600 174301300 1743010600 1743010202 1610010202 1615020200 142002023 1744040102 1317020601 1615000001 1743020100 1743020100 1743020100 1743020100 1743020100 1743020100 1312030100 1650040200 1317050600	ASSOCIATE IN SCIENCE DEGREES (AS)  Accounting Technology Architectural Design & Construction Technology Aviation Maintenance Management Business Administration & Management Business Administration & Management Insurance Services Computer Engineering Technology Information Tech (IT) Security Information Tech (IT) Security Computer Information Administration Computer Programming and Analysis Computer/Web Programming and Analysis Crime Scene Technology Criminal Justice Technology Public Safety Database Technology Dental Hygiene Digital Media/Multimedia Technology Digital Arts, Media, and Interactive Web Drafting and Design Technology Early Childhood Education Emergency Administration & Management Emergency Medical Services Engineering Technology Environmental Science Technology Financial Services Banking Fire Science Technology Funeral Services Graphic Design Technology Health Information Management	2006-07  243 127 25 575 575 * 42 42 * 555 12 * 320 89 89 11 89 110 * 43 237 36 151 * * 243 74 129 75	2007-08 219 117 23 579 579 * 52 52 45 72 239 205 205 6 101 145 * 33 214 47 153 * * 6 243 91 0 105	15562 2008-09 188 104 20 388 388 * 68 68 * 42 129 228 271 271 0 103 183 * 37 227 44 148 * * 18 255 106 0 137	2009-10  187 105 40 453 451 2 129 129 8 0 62 258 374 374 0 94 88 88 31 261 43 80 91 41 30 228 115 0 154	2010-11 103 112 33 682 677 5 153 153 153 138 0 127 127 296 581 581 0 87 206 206 40 322 53 54 130 108 36 244 140 0 162
1507010100 1615010100 1649010401 1506040102 1506040102 1506040102 1506040102 1615040200 1506120106 1507030600 1507030500 1743010600 1743010300 1743010300 1743010300 1507030601 1317010202 1610010202 1615020200 1420020203 1744040102 1317020601 1715059901 1207020100 1743020100 1312030100 1650040200 1317050600	ASSOCIATE IN SCIENCE DEGREES (AS)  Accounting Technology Architectural Design & Construction Technology Aviation Maintenance Management Business Administration & Management Business Administration & Management Insurance Services Computer Engineering Technology Information Tech (IT) Security Information Tech (IT) Security Computer Information Administration Computer Programming and Analysis Computer Programming and Analysis Crime Scene Technology Criminal Justice Technology Public Safety Database Technology Dental Hygiene Digital Media/Multimedia Technology Digital Arts, Media, and Interactive Web Drafting and Design Technology Early Childhood Education Emergency Administration & Management Emergency Medical Services Engineering Technology Financial Services Banking Fire Science Technology Funeral Services Graphic Design Technology Health Information Management Health Information Management	2006-07  243 127 25 575 575 * 42 42 * 555 12 * 320 89 89 110 * 43 237 36 151 * * 243 74 129 75 75	2007-08 219 117 23 579 579 * 52 52 45 72 239 205 205 6 101 145 * 33 214 47 153 * * 6 243 91 0 105 93	15562 2008-09 188 104 20 388 388 * 68 68 42 129 228 271 271 0 103 183 * 37 227 44 148 * 18 255 106 0 137 103	2009-10  187 105 40 453 451 2 129 129 8 0 62 258 374 374 0 94 88 88 31 261 43 80 91 41 30 228 115 0 154 111	2010-11 103 112 33 682 677 5 153 153 138 0 127 127 296 581 581 0 87 206 206 40 322 53 54 130 108 36 244 140 0 162 114
1507010100 1615010100 1649010401 1506040102 1506040102 1506040102 1506040102 1506120106 1507030500 1507030500 1743010600 174301300 1743010600 1743010202 1610010202 1615020200 142002023 1744040102 1317020601 1615000001 1743020100 1743020100 1743020100 1743020100 1743020100 1743020100 1312030100 1650040200 1317050600	ASSOCIATE IN SCIENCE DEGREES (AS)  Accounting Technology Architectural Design & Construction Technology Aviation Maintenance Management Business Administration & Management Business Administration & Management Insurance Services Computer Engineering Technology Information Tech (IT) Security Information Tech (IT) Security Computer Information Administration Computer Programming and Analysis Computer/Web Programming and Analysis Crime Scene Technology Criminal Justice Technology Public Safety Database Technology Dental Hygiene Digital Media/Multimedia Technology Digital Arts, Media, and Interactive Web Drafting and Design Technology Early Childhood Education Emergency Administration & Management Emergency Medical Services Engineering Technology Environmental Science Technology Financial Services Banking Fire Science Technology Funeral Services Graphic Design Technology Health Information Management	2006-07  243 127 25 575 575 * 42 42 * 555 12 * 320 89 89 11 89 110 * 43 237 36 151 * * 243 74 129 75	2007-08 219 117 23 579 579 * 52 52 45 72 239 205 205 6 101 145 * 33 214 47 153 * * 6 243 91 0 105	15562 2008-09 188 104 20 388 388 * 68 68 * 42 129 228 271 271 0 103 183 * 37 227 44 148 * * 18 255 106 0 137	2009-10  187 105 40 453 451 2 129 129 8 0 62 258 374 374 0 94 88 88 31 261 43 80 91 41 30 228 115 0 154	2010-11 103 112 33 682 677 5 153 153 153 138 0 127 127 296 581 581 0 87 206 206 40 322 53 54 130 108 36 244 140 0 162

Continued on Next Page

Florida						
CIP Code	ASSOCIATE IN SCIENCE DEGREES (AS)	2006-07	2007-08	2008-09	2009-10	2010-11
1206079900	Hospitality & Tourism Management	155	148	134	164	200
1317040600	Human Services	177	202	208	288	411
1317040600	Alcohol / Substance Abuse	63	81	80	137	190
1317040600	Social Services	114	121	128	151	221
1507039902	Internet Services Technology	55	71	77	32	61
1507039902	Web Site Design & Management	*	*	*	32	61
		72	59	62	54	
1317030900	Medical Laboratory Technology	72		63		52
1650099900	Music and Arts Technology	*	*	*	107	272
1507030401	Network Administrator	78	104	106	181	246
1507030401	Computer Networking	13	75	106	181	246
1318110100	Nursing, R.N.	930	983	956	999	971
1722010300	Paralegal Studies	234	272	240	294	348
1731010100	Parks & Leisure Services	17	30	27	42	42
1610010300	Photographic Technology	*	*	*	34	58
1317081500	Physical Therapist Assistant	139	139	131	113	97
1317020900	Radiography	80	91	89	79	73
1317081800	Respiratory Care	57	59	61	63	64
		110	113	90	128	148
1713100301	Sign Language Interpretation					
1506120107	Technology Management	*	30	48	76	100
1317051200	Veterinary Technology	360	361	340	368	383
	Total Inactive Associate in Science Degree Programs	802	730	422	570	342
	TOTAL ASSOCIATE IN SCIENCE DEGREES	6091	6092	5731	6456	7675
	ASSOCIATE IN APPLIED SCIENCE DEGREES (AAS)	2006-07	2007-08	2008-09	2009-10	2010-11
0606200101	Industrial Management Technology	0	16	9	17	31
	Total Inactive Associate in Applied Science Degree Programs	0	0	0	0	86
	TOTAL ASSOCIATE IN APPLIED SCIENCE DEGREES	109	125	108	127	117
		109	125	100	127	117
	ADVANCED TECHNICAL CERTIFICATES (ATC)	2006-07	2007-08	2008-09	2009-10	2010-11
0318110166	Critical Care	13	9	3	8	13
0318110166	Emergency Care	6	7	4	2	3
0318070166	Sepsis Awareness & Education	0	2	2	0	2
	Total Inactive Advanced Technical Certificate Programs	3	4	1	0	0
	TOTAL ADVANCED TECHNICAL CERTIFICATES	29	22	10	10	18
	TECHNICAL CERTIFICATES (PSVC)	2006-07	2007-08	2008-09	2009-10	2010-11
0507010102					32	
0507010103	Accounting Applications	27	32	26	3Z *	21
0317040602	Addiction Studies					10
0506180101	Business Management	32	78	66	60	47
0506180101	Business Administration	32	40	39	46	37
0506180101 0506180101	Business Administration Veterinary Hospital Management	32		39 23	46 0	37 10
0506180101	Veterinary Hospital Management	*	37	23	0	10
0506180101 0615040201	Veterinary Hospital Management Cisco Certified Network Associate	* 18	<i>37</i> 18	23 16	<i>0</i> 15	10 8
0506180101 0615040201 0507030503	Veterinary Hospital Management Cisco Certified Network Associate Computer Programming Specialist	* 18 0	37 18 0	23 16 10	0 15 0	10 8 7
0506180101 0615040201	Veterinary Hospital Management Cisco Certified Network Associate Computer Programming Specialist Web Design	18 0 *	37 18 0 *	23 16	0 15 0 *	10 8 7 7
0506180101 0615040201 0507030503	Veterinary Hospital Management Cisco Certified Network Associate Computer Programming Specialist Web Design	* 18 0	37 18 0	23 16 10	0 15 0	10 8 7 7
0506180101 0615040201 0507030503 0507030503 0615040203	Veterinary Hospital Management Cisco Certified Network Associate Computer Programming Specialist Web Design Computer Support	* 18 0 *	37 18 0 *	23 16 10 * 26	0 15 0 * 47	10 8 7 7 48
0506180101 0615040201 0507030503 0507030503 0615040203 0743010601	Veterinary Hospital Management Cisco Certified Network Associate Computer Programming Specialist Web Design Computer Support Crime Scene Technician	18 0 * * 184	37 18 0 * * 109	23 16 10 * 26 81	0 15 0 * 47 57	10 8 7 7 48 69
0506180101 0615040201 0507030503 0507030503 0615040203 0743010601 0743010601	Veterinary Hospital Management Cisco Certified Network Associate Computer Programming Specialist Web Design Computer Support Crime Scene Technician Crime Scene Technology	* 18 0 * 184 184	37 18 0 * * 109	23 16 10 * 26 81 81	0 15 0 * 47 57 57	10 8 7 7 48 69
0506180101 0615040201 0507030503 0507030503 0615040203 0743010601 0743010601 0610010207	Veterinary Hospital Management Cisco Certified Network Associate Computer Programming Specialist Web Design Computer Support Crime Scene Technician Crime Scene Technology Digital Media/Multimedia Production	* 18 0 * * 184 184 6	37 18 0 * * 109 109 6	23 16 10 * 26 81 81	0 15 0 * 47 57 57 3	10 8 7 7 48 69 69 2
0506180101 0615040201 0507030503 0507030503 0615040203 0743010601 0743010601 0610010207 0610010210	Veterinary Hospital Management Cisco Certified Network Associate Computer Programming Specialist Web Design Computer Support Crime Scene Technician Crime Scene Technology Digital Media/Multimedia Production Digital Media/Multimedia Video Production	* 18 0 * * 184 184 6 8	37 18 0 * * 109 109 6 9	23 16 10 * 26 81 81 4 8	0 15 0 * 47 57 57 3 7	10 8 7 7 48 69 69 2 6
0506180101 0615040201 0507030503 0507030503 0615040203 0743010601 0743010601 0610010207	Veterinary Hospital Management Cisco Certified Network Associate Computer Programming Specialist Web Design Computer Support Crime Scene Technician Crime Scene Technology Digital Media/Multimedia Production	* 18 0 * * 184 184 6	37 18 0 * * 109 109 6	23 16 10 * 26 81 81 4 8	0 15 0 * 47 57 57 3 7 32	10 8 7 7 48 69 69 2 6 25
0506180101 0615040201 0507030503 0507030503 0615040203 0743010601 0743010601 0610010207 0610010210 0615010101	Veterinary Hospital Management Cisco Certified Network Associate Computer Programming Specialist Web Design Computer Support Crime Scene Technology Digital Media/Multimedia Production Digital Media/Multimedia Video Production Drafting and Architectural Design Technology	* 18 0 * * * 184 184 184 6 8 54	37 18 0 * * 109 109 6 9	23 16 10 * 26 81 81 4 8	0 15 0 * 47 57 57 3 7 32	10 8 7 7 48 69 69 2 6 25
0506180101 0615040201 0507030503 0507030503 0615040203 0743010601 0743010601 0610010207 0610010210 0615010101	Veterinary Hospital Management Cisco Certified Network Associate Computer Programming Specialist Web Design Computer Support Crime Scene Technician Crime Scene Technology Digital Media/Multimedia Production Digital Media/Multimedia Video Production Drafting and Architectural Design Technology Building Construction Technology	* 18 0 * 184 184 184 6 8 54 43	37 18 0 * * 109 109 6 9 59	23 16 10 * 26 81 81 4 8 37 26	0 15 0 * 47 57 57 3 7 32 23	10 8 7 7 48 69 69 2 6 25 20
0506180101 0615040201 0507030503 0507030503 0615040203 0743010601 0743010601 0610010207 0610010210 0615010101 0615010101	Veterinary Hospital Management Cisco Certified Network Associate Computer Programming Specialist Web Design Computer Support Crime Scene Technician Crime Scene Technology Digital Media/Multimedia Production Digital Media/Multimedia Video Production Drafting and Architectural Design Technology Building Construction Technology Drafting Technology	* 18 0 * * 184 184 6 8 54 43	37 18 0 * * 109 109 6 9 59 47 12	23 16 10 * 26 81 81 4 8 37 26 11	0 15 0 * 47 57 57 3 7 32 23 9	10 8 7 7 48 69 69 2 6 25 20 5
0506180101 0615040201 0507030503 0507030503 0615040203 0743010601 0743010601 0610010210 0615010101 0615010101 0615010101 0615010101 0615010101	Veterinary Hospital Management Cisco Certified Network Associate Computer Programming Specialist Web Design Computer Support Crime Scene Technician Crime Scene Technology Digital Media/Multimedia Production Digital Media/Multimedia Video Production Drafting and Architectural Design Technology Building Construction Technology Drafting Technology Digital Graphics	* 18 0 0 * 184 184 6 8 54 43 11	37 18 0 * * 109 109 6 9 59 47 12 *	23 16 10 * 26 81 81 4 8 37 26 11 *	0 15 0 * 47 57 57 3 7 32 23 9 *	10 8 7 7 48 69 69 2 6 25 20 5
0506180101 0615040201 0507030503 0507030503 0615040203 0743010601 0743010601 0610010210 0615010101 0615010101 0615010101 0615010101 0615010101 0615010101	Veterinary Hospital Management Cisco Certified Network Associate Computer Programming Specialist Web Design Computer Support Crime Scene Technician Crime Scene Technology Digital Media/Multimedia Production Digital Media/Multimedia Video Production Drafting and Architectural Design Technology Building Construction Technology Drafting Technology Digital Graphics E-Business	* 18 0 * * 184 184 184 6 8 54 43 11 * 323	37 18 0 * * 109 109 6 9 59 47 12 * 342	23 16 10 * 26 81 81 4 8 37 26 11 *	0 15 0 * 47 57 57 57 3 7 32 23 9 *	10 8 7 7 48 69 69 2 6 25 20 5 3
0506180101 0615040201 0507030503 0507030503 0615040203 0743010601 0610010207 0610010210 0615010101 0615010101 0615010101 0615010101 0615010101 0615010101 0615010101 0615010101	Veterinary Hospital Management Cisco Certified Network Associate Computer Programming Specialist  Web Design Computer Support Crime Scene Technician  Crime Scene Technology Digital Media/Multimedia Production Digital Media/Multimedia Video Production Drafting and Architectural Design Technology  Building Construction Technology Drafting Technology Digital Graphics E-Business E-Business Security	* 18 0 0 * * 184 184 184 6 8 54 43 11 * 323 0	37 18 0 * * 109 109 6 9 59 47 12 * 342 0	23 16 10 * 26 81 81 4 8 37 26 11 * *	0 15 0 * 47 57 57 3 7 32 23 9 *	10 8 7 7 48 69 69 2 6 25 20 5 3 0
0506180101 0615040201 0507030503 0507030503 0615040203 0743010601 0743010601 0610010210 0615010101 0615010101 0615010101 0615010101 0615010101 0615010101	Veterinary Hospital Management Cisco Certified Network Associate Computer Programming Specialist Web Design Computer Support Crime Scene Technician Crime Scene Technology Digital Media/Multimedia Production Digital Media/Multimedia Video Production Drafting and Architectural Design Technology Building Construction Technology Drafting Technology Digital Graphics E-Business	* 18 0 * * 184 184 184 6 8 54 43 11 * 323	37 18 0 * * 109 109 6 9 59 47 12 * 342	23 16 10 * 26 81 81 4 8 37 26 11 *	0 15 0 * 47 57 57 57 3 7 32 23 9 * 0 0	10 8 7 7 48 69 69 2 6 25 20 5 3 0 0
0506180101 0615040201 0507030503 0507030503 0615040203 0743010601 0610010207 0610010210 0615010101 0615010101 0615010101 0615010101 0615010101 0615010101 0615010101 0615010101 0615010101 0615010101 0615010101 0744040103	Veterinary Hospital Management Cisco Certified Network Associate Computer Programming Specialist Web Design Computer Support Crime Scene Technician Crime Scene Technology Digital Media/Multimedia Production Digital Media/Multimedia Video Production Drafting and Architectural Design Technology Building Construction Technology Drafting Technology Digital Graphics E-Business E-Business E-Business Security Emergency Administration & Management	* 18 0 0 * * 184 184 184 6 8 54 43 11 * 323 0	37 18 0 * * 109 109 6 9 59 47 12 * 342 0	23 16 10 * 26 81 81 8 37 26 11 * 145 0 61	0 15 0 * 47 57 57 57 3 7 32 23 9 * 0 0	10 8 7 7 48 69 69 2 6 25 20 5 3 0 0
0506180101 0615040201 0507030503 0507030503 0615040203 0743010601 0610010207 0610010210 0615010101 0615010101 0615010101 0615010101 0610010208 0506120101 0506120102 0744040103	Veterinary Hospital Management Cisco Certified Network Associate Computer Programming Specialist Web Design Computer Support Crime Scene Technician Crime Scene Technology Digital Media/Multimedia Production Digital Media/Multimedia Video Production Drafting and Architectural Design Technology Building Construction Technology Drafting Technology Digital Graphics E-Business E-Business E-Business Security Emergency Administration & Management Computer Related Crime Investigations	* 18 0 * * 184 184 184 6 8 54 43 11 * 323 0 19 *	37 18 0 * 109 109 6 9 59 47 12 * 342 0 23 *	23 16 10 * 26 81 81 8 37 26 11 * 145 0 61 13	0 15 0 * 47 57 57 3 7 32 23 9 * 0 0 57 23	10 8 7 7 48 69 69 2 6 25 20 5 3 0 0 15 8
0506180101 0615040201 0507030503 0507030503 0615040203 0743010601 0610010207 0610010210 0615010101 0615010101 0615010101 061501010208 0506120101 0506120102 0744040103 0744040103	Veterinary Hospital Management Cisco Certified Network Associate Computer Programming Specialist Web Design Computer Support Crime Scene Technician Crime Scene Technology Digital Media/Multimedia Production Digital Media/Multimedia Video Production Drafting and Architectural Design Technology Building Construction Technology Drafting Technology Digital Graphics E-Business E-Business E-Business Security Emergency Administration & Management Computer Related Crime Investigations Emergency Administration & Management	* 18 0 * * 184 184 184 6 8 54 43 11 * 323 0 19 * 11	37 18 0 * 109 109 6 9 59 47 12 * 342 0 23 *	23 16 10 * 26 81 81 4 8 37 26 11 * 145 0 61 13 7	0 15 0 * 47 57 57 3 7 32 23 9 * 0 0 57 23	10 8 7 7 48 69 69 2 6 25 20 5 3 0 0 15 8 7
0506180101 0615040201 0507030503 0507030503 0615040203 0743010601 0743010601 0610010207 0610010210 0615010101 0615010101 0615010101 0615010101 0506120101 0506120102 0744040103 0744040103	Veterinary Hospital Management Cisco Certified Network Associate Computer Programming Specialist Web Design Computer Support Crime Scene Technology Digital Media/Multimedia Production Digital Media/Multimedia Video Production Drafting and Architectural Design Technology Building Construction Technology Drafting Technology Digital Graphics E-Business E-Business E-Business Security Emergency Administration & Management Computer Related Crime Investigations Emergency Administration & Management Fire Officer I	* 18 0 * * 184 184 184 6 8 54 43 11 * 323 0 19 * 11 *	37 18 0 * 109 109 6 9 59 47 12 * 342 0 23 *	23 16 10 * 26 81 81 4 8 37 26 11 * 145 0 61 13 7 37	0 15 0 * 47 57 57 3 7 32 23 9 * 0 0 57 23 9	10 8 7 7 48 69 69 2 6 25 20 5 3 0 0 15 8 7
0506180101 0615040201 0507030503 0507030503 0615040203 0743010601 0743010601 0610010210 0615010101 0615010101 0615010101 0615010101 0615010101 0506120102 0744040103 0744040103 0744040103	Veterinary Hospital Management Cisco Certified Network Associate Computer Programming Specialist Web Design Computer Support Crime Scene Technology Digital Media/Multimedia Production Digital Media/Multimedia Video Production Drafting and Architectural Design Technology Building Construction Technology Drafting Technology Digital Graphics E-Business E-Business E-Business Security Emergency Administration & Management Computer Related Crime Investigations Emergency Administration & Management Fire Officer I Homeland Security Emergency Manager	* 18 0 * * 184 184 184 6 8 54 43 11 * 323 0 19 * 11 * 0	37 18 0 * 109 109 6 9 59 47 12 * 342 0 23 * 11 *	23 16 10 * 26 81 81 4 8 37 26 11 * 145 0 61 13 7 37 6	0 15 0 * 47 57 57 3 7 32 23 9 * 0 0 57 23 9 25 7	10 8 7 7 48 69 69 2 6 25 20 5 3 0 0 15 8 7 0 30
0506180101 0615040201 0507030503 0507030503 0615040203 0743010601 0610010207 0610010210 0615010101 0615010101 0615010101 0615010101 0506120102 0744040103 0744040103 0744040103 0744040104 0744040104	Veterinary Hospital Management Cisco Certified Network Associate Computer Programming Specialist  Web Design Computer Support Crime Scene Technician  Crime Scene Technology Digital Media/Multimedia Production Digital Media/Multimedia Video Production Drafting and Architectural Design Technology  Building Construction Technology Drafting Technology Digital Graphics E-Business E-Business E-Business Security Emergency Administration & Management  Computer Related Crime Investigations Emergency Administration & Management Fire Officer I Homeland Security Emergency Manager  Homeland Security	* 18 0 0 * * 184 184 184 6 8 54 43 11 * 323 0 19 9 * 11 * 0 *	37 18 0 * * 109 109 6 9 59 47 12 * 342 0 23 * * 11 *	23 16 10 * 26 81 81 4 8 37 26 11 * 145 0 61 13 7 37 6 6	0 15 0 * 47 57 57 3 7 32 23 9 * 0 0 57 23 9 25 7	10 8 7 7 48 69 69 2 6 25 20 5 3 0 0 15 8 7 0 30 14
0506180101 0615040201 0507030503 0507030503 0615040203 0743010601 0743010601 0610010210 0615010101 0615010101 0615010101 0615010101 0615010101 0506120102 0744040103 0744040103 0744040103	Veterinary Hospital Management Cisco Certified Network Associate Computer Programming Specialist Web Design Computer Support Crime Scene Technology Digital Media/Multimedia Production Digital Media/Multimedia Video Production Drafting and Architectural Design Technology Building Construction Technology Drafting Technology Digital Graphics E-Business E-Business E-Business Security Emergency Administration & Management Computer Related Crime Investigations Emergency Administration & Management Fire Officer I Homeland Security Emergency Manager	* 18 0 * * 184 184 184 6 8 54 43 11 * 323 0 19 * 11 * 0	37 18 0 * 109 109 6 9 59 47 12 * 342 0 23 * 11 *	23 16 10 * 26 81 81 4 8 37 26 11 * 145 0 61 13 7 37 6	0 15 0 * 47 57 57 3 7 32 23 9 * 0 0 57 23 9 25 7	10 8 7 7 48 69 69 2 6 25 20 5 3 0 0 15 8 7 0 30
0506180101 0615040201 0507030503 0507030503 0615040203 0743010601 0610010207 0610010210 0615010101 0615010101 0615010101 0615010101 0506120102 0744040103 0744040103 0744040104 0744040104	Veterinary Hospital Management Cisco Certified Network Associate Computer Programming Specialist  Web Design Computer Support Crime Scene Technician  Crime Scene Technology Digital Media/Multimedia Production Digital Media/Multimedia Video Production Drafting and Architectural Design Technology  Building Construction Technology Drafting Technology Digital Graphics E-Business E-Business E-Business Security Emergency Administration & Management  Computer Related Crime Investigations Emergency Administration & Management Fire Officer I Homeland Security Emergency Manager  Homeland Security Computer Related Crime Investigations	* 18 0 0 * * 184 184 184 6 8 54 43 11 * 323 0 19 9 * 11 * 0 *	37 18 0 * * 109 109 6 9 59 47 12 * 342 0 23 * * 11 *	23 16 10 * 26 81 81 4 8 37 26 11 * 145 0 61 13 7 37 6 6	0 15 0 * 47 57 57 3 7 32 23 9 * 0 0 57 23 9 25 7	10 8 7 7 48 69 69 2 6 25 20 5 3 0 0 15 8 7 0 30 14 16
0506180101 0615040201 0507030503 0507030503 0615040203 0743010601 0610010207 0610010210 0615010101 0615010101 0615010101 0615010101 0615010101 0506120102 0744040103 0744040103 0744040103 0744040104 0744040104 0744040104	Veterinary Hospital Management Cisco Certified Network Associate Computer Programming Specialist  Web Design Computer Support Crime Scene Technician  Crime Scene Technology Digital Media/Multimedia Production Digital Media/Multimedia Video Production Drafting and Architectural Design Technology  Building Construction Technology  Drafting Technology Digital Graphics E-Business E-Business E-Business Security Emergency Administration & Management  Computer Related Crime Investigations  Emergency Administration & Management  Fire Officer I Homeland Security Emergency Manager  Homeland Security  Computer Related Crime Investigations Engineering Support Specialist	* 18 0 0 * * 1844 1844 1844 1844 1844 1845 1845 1845 1845	37 18 0 * 109 109 6 9 59 47 12 * 342 0 23 * 11 *	23 16 10 * 26 81 81 8 37 26 11 * 145 0 61 13 7 37 6 6 * *	0 15 0 * 47 57 57 3 7 32 23 9 * 0 0 57 23 9 25 7 7 7	10 8 7 7 48 69 69 2 6 25 20 5 3 0 0 15 8 7 0 30 14 16 6
0506180101 0615040201 0507030503 0507030503 0615040203 0743010601 0610010207 0610010210 0615010101 0615010101 0615010101 0615010101 0610010208 0506120101 0506120102 0744040103 0744040103 0744040103 0744040104 0744040104 0744040104 0615061304	Veterinary Hospital Management Cisco Certified Network Associate Computer Programming Specialist Web Design Computer Support Crime Scene Technician Crime Scene Technology Digital Media/Multimedia Production Digital Media/Multimedia Video Production Drafting and Architectural Design Technology Building Construction Technology Drafting Technology Digital Graphics E-Business E-Business E-Business E-Business Security Emergency Administration & Management Computer Related Crime Investigations Emergency Administration & Management Fire Officer I Homeland Security Emergency Manager Homeland Security Emergency Manager Homeland Security Computer Related Crime Investigations Engineering Support Specialist Computer-Aided Design & Drafting	* 18 0 0 * * 184 184 184 6 8 54 43 11 * 323 0 19 * 11 * 0 * * * 0 * *	37 18 0 * 109 109 6 9 59 47 12 * 342 0 23 * 11 * 9	23 16 10 * 26 81 81 8 37 26 11 * 145 0 61 13 7 37 6 6	0 15 0 * 47 57 57 3 7 32 23 9 * 0 0 0 57 23 9 25 7 7	10 8 7 7 48 69 69 2 6 25 20 5 3 0 0 15 8 7 0 30 14 16 6 5
0506180101 0615040201 0507030503 0507030503 0615040203 0743010601 0610010207 0610010210 0615010101 0615010101 0615010101 0615010101 061501010208 0506120101 0506120102 0744040103 0744040103 0744040103 0744040104 0744040104 0744040104 0744040104	Veterinary Hospital Management Cisco Certified Network Associate Computer Programming Specialist Web Design Computer Support Crime Scene Technician Crime Scene Technology Digital Media/Multimedia Production Digital Media/Multimedia Video Production Drafting and Architectural Design Technology Building Construction Technology Drafting Technology Digital Graphics E-Business E-Business E-Business E-Business Security Emergency Administration & Management Computer Related Crime Investigations Emergency Administration & Management Fire Officer I Homeland Security Computer Related Crime Investigations Engineering Support Specialist Computer-Aided Design & Drafting Engineering Technology Support	* 18 0 * * 184 184 184 6 8 54 43 11 * 323 0 19 * 11 * 0 * * *	37 18 0 * 109 109 6 9 59 47 12 * 342 0 23 * 11 * 9	23 16 10 * 26 81 81 4 8 37 26 11 * 145 0 61 13 7 37 6 6 8 12 11 1	0 15 0 * 47 57 57 3 7 32 23 9 * 0 0 57 23 9 25 7 7	10 8 7 7 48 69 69 2 6 25 20 5 3 0 0 15 8 7 0 30 14 16 6 5
0506180101 0615040201 0507030503 0507030503 0615040203 0743010601 0610010207 0610010210 0615010101 0615010101 0615010101 061501010208 0506120101 0744040103 0744040103 0744040103 0744040103 0744040104 0744040104 0744040104 0744040104 0744040104 0744040104 0745061304 0615061304 0615061304 0615061304	Veterinary Hospital Management Cisco Certified Network Associate Computer Programming Specialist Web Design Computer Support Crime Scene Technician Crime Scene Technology Digital Media/Multimedia Production Digital Media/Multimedia Video Production Drafting and Architectural Design Technology Building Construction Technology Drafting Technology Digital Graphics E-Business E-Business E-Business Security Emergency Administration & Management Computer Related Crime Investigations Emergency Administration & Management Fire Officer I Homeland Security Emergency Manager Homeland Security Computer Related Crime Investigations Engineering Support Specialist Computer-Aided Design & Drafting Engineering Technology Support Fire Inspector II	* 18 0 * 184 184 184 6 8 54 43 11 * 323 0 19 * 11 * 0 * * 8	37 18 0 * 109 109 6 9 59 47 12 * 342 0 23 * 11 * 9 7 2	23 16 10 * 26 81 81 4 8 37 26 11 * 145 0 61 13 7 37 6 6 8 11 11 11	0 15 0 * 47 57 57 57 3 7 32 23 9 * 0 0 57 23 9 25 7 7 7 17 13 4 0	10 8 7 7 48 69 69 2 6 25 20 5 3 0 0 15 8 7 0 30 14 16 6 6 5 11 0 6 6 6 7
0506180101 0615040201 0507030503 0507030503 0615040203 0743010601 0610010207 0610010210 0615010101 0615010101 0615010101 0615010101 0506120101 0506120102 0744040103 0744040103 0744040104 0744040104 0744040104 0744040104 0744040104 0744040104 0745061304 0615061304 0615061304 0610010217 0206079901	Veterinary Hospital Management Cisco Certified Network Associate Computer Programming Specialist Web Design Computer Support Crime Scene Technician Crime Scene Technology Digital Media/Multimedia Production Digital Media/Multimedia Video Production Drafting and Architectural Design Technology Building Construction Technology Drafting Technology Digital Graphics E-Business E-Business E-Business E-Business Security Emergency Administration & Management Computer Related Crime Investigations Emergency Administration & Management Fire Officer I Homeland Security Emergency Manager Homeland Security Computer Related Crime Investigations Engineering Support Specialist Computer-Aided Design & Drafting Engineering Technology Support Fire Inspector II Food and Beverage Management	* 18 0 0 * * * 184 184 184 6 8 8 54 4 43 11 * 323 0 19 9 * * 11 * * 0 0 * * * * 0 0 * * * 8 19	37 18 0 * 109 109 6 9 59 47 12 * 342 0 23 * 11 * 9 7 2 5 5	23 16 10 * 26 81 81 4 8 37 26 11 * 145 0 61 13 7 37 6 6 8 11 11 11 11	0 15 0 * 47 57 57 57 3 7 32 23 9 * 0 0 57 23 9 25 7 7 7 13 4 0 8	10 8 7 7 48 69 69 2 6 25 20 5 3 0 0 15 8 7 0 30 14 16 6 5 1 0 14
0506180101 0615040201 0507030503 0507030503 0615040203 0743010601 0610010207 0610010210 0615010101 0615010101 0615010101 061501010208 0506120101 0744040103 0744040103 0744040103 0744040103 0744040104 0744040104 0744040104 0744040104 0744040104 0744040104 0745061304 0615061304 0615061304 0615061304	Veterinary Hospital Management Cisco Certified Network Associate Computer Programming Specialist Web Design Computer Support Crime Scene Technician Crime Scene Technology Digital Media/Multimedia Production Digital Media/Multimedia Video Production Drafting and Architectural Design Technology Building Construction Technology Drafting Technology Digital Graphics E-Business E-Business E-Business Security Emergency Administration & Management Computer Related Crime Investigations Emergency Administration & Management Fire Officer I Homeland Security Emergency Manager Homeland Security Computer Related Crime Investigations Engineering Support Specialist Computer-Aided Design & Drafting Engineering Technology Support Fire Inspector II	* 18 0 * 184 184 184 6 8 54 43 11 * 323 0 19 * 11 * 0 * * 8	37 18 0 * 109 109 6 9 59 47 12 * 342 0 23 * 11 * 9 7 2	23 16 10 * 26 81 81 4 8 37 26 11 * 145 0 61 13 7 37 6 6 8 11 11 11	0 15 0 * 47 57 57 57 3 7 32 23 9 * 0 0 57 23 9 25 7 7 7 17 13 4 0	10 8 7 7 48 69 69 2 6 25 20 5 3 0 0 15 8 7 0 30 14 16 6 6 5 11 0 6 6 6 7
0506180101 0615040201 0507030503 0507030503 0615040203 0743010601 0610010207 0610010210 0615010101 0615010101 0615010101 0615010101 0506120102 0744040103 0744040103 0744040103 0744040104	Veterinary Hospital Management Cisco Certified Network Associate Computer Programming Specialist Web Design Computer Support Crime Scene Technician Crime Scene Technology Digital Media/Multimedia Production Digital Media/Multimedia Video Production Drafting and Architectural Design Technology Building Construction Technology Drafting Technology Digital Graphics E-Business E-Business E-Business Security Emergency Administration & Management Computer Related Crime Investigations Emergency Administration & Management Fire Officer I Homeland Security Emergency Manager Homeland Security Emergency Manager Computer Related Crime Investigations Engineering Support Specialist Computer-Aided Design & Drafting Engineering Technology Support Fire Inspector II Food and Beverage Management Gang Related Investigations	* 18 0 0 * * 1844 1844 1844 1844 43 11 1 * 3233 0 199 * 11 * * 0 0 * * * * 8 19 * * 19	37 18 0 * 109 109 6 9 59 47 12 * 342 0 23 * 11 * 9 7 2 2 5 11 8	23 16 10 * 26 81 81 4 8 37 26 11 * 145 0 61 13 7 37 6 6 8 11 11 11 12 0	0 15 0 * 47 57 57 3 7 32 23 9 * 0 0 57 23 9 25 7 7 7 13 4 0 8 8	10 8 7 7 48 69 69 2 6 25 20 5 3 0 0 15 8 7 0 30 14 16 6 5 1 10 11 16 16 16 16 16 16 16 16 16 16 16 16
0506180101 0615040201 0507030503 0507030503 0615040203 0743010601 0610010207 0610010210 0615010101 0615010101 0615010101 0506120102 0744040103 0744040103 0744040104	Veterinary Hospital Management Cisco Certified Network Associate Computer Programming Specialist  Web Design Computer Support Crime Scene Technician  Crime Scene Technician  Crime Scene Technology Digital Media/Multimedia Production Digital Media/Multimedia Video Production Drafting and Architectural Design Technology  Building Construction Technology Drafting Technology Digital Graphics E-Business E-Business E-Business E-Business Security Emergency Administration & Management  Computer Related Crime Investigations Emergency Administration & Management Fire Officer I Homeland Security Emergency Manager  Homeland Security Computer Related Crime Investigations Engineering Support Specialist  Computer-Aided Design & Drafting Engineering Technology Support Fire Inspector II Food and Beverage Management Gang Related Investigations Graphics Design Production	* 18 0 0 * * * 184 184 184 6 8 8 54 4 43 11 * 323 0 19 9 * * 11 * * 0 0 * * * * 0 0 * * * 8 19	37 18 0 * 109 109 6 9 59 47 12 * 342 0 23 * 11 * 9 7 2 5 5	23 16 10 * 26 81 81 4 8 37 26 11 * 145 0 61 13 7 37 6 6 8 * 12 11 11 12 0 0	0 15 0 * 47 57 57 3 7 32 23 9 * 0 0 57 23 9 25 7 7 7 8 17 13 4 0 8	10 8 7 7 48 69 69 2 6 25 20 5 3 0 0 15 8 7 0 30 14 16 6 5 1 0 14 16 16 16 16 16 16 16 16 16 16
0506180101 0615040201 0507030503 0507030503 0615040203 0743010601 0610010207 0610010210 0615010101 0615010101 0615010101 0615010101 0506120102 0744040103 0744040103 0744040103 0744040104	Veterinary Hospital Management Cisco Certified Network Associate Computer Programming Specialist Web Design Computer Support Crime Scene Technician Crime Scene Technology Digital Media/Multimedia Production Digital Media/Multimedia Video Production Drafting and Architectural Design Technology Building Construction Technology Drafting Technology Digital Graphics E-Business E-Business E-Business Security Emergency Administration & Management Computer Related Crime Investigations Emergency Administration & Management Fire Officer I Homeland Security Emergency Manager Homeland Security Computer Related Crime Investigations Engineering Support Specialist Computer-Aided Design & Drafting Engineering Technology Support Fire Inspector II Food and Beverage Management Gang Related Investigations Graphics Design Production Health Informatics	* 18 0 0 * * 1844 1844 1844 6 8 544 443 111 * 3233 0 199 * 111 * 0 * * 8 19 * 12 * *	37 18 0 * 109 109 6 9 59 47 12 * 342 0 23 * 11 * 9 7 2 5 5 11 * 0 * 10 10 10 10 10 10 10 10 10 10 10 10 10	23 16 10 * 26 81 81 4 8 37 26 11 * 145 0 61 13 7 37 6 6 8 * 12 11 11 12 0 0 0 0 0 0 0 0 0 0 0 0 0	0 15 0 * 47 57 57 3 7 32 23 9 * 0 0 57 23 9 25 7 7 8 17 13 4 0 8 11 0 8	10 8 7 7 48 69 69 2 6 25 20 5 3 0 0 15 8 7 0 30 14 16 6 5 1 0 14 16 16 16 16 16 16 16 16 16 16 16 16 16
0506180101 0615040201 0507030503 0507030503 0615040203 0743010601 0610010207 0610010210 0615010101 0615010101 0615010101 0615010101 0615010101 0506120102 0744040103 0744040103 0744040103 0744040104	Veterinary Hospital Management Cisco Certified Network Associate Computer Programming Specialist Web Design Computer Support Crime Scene Technician Crime Scene Technology Digital Media/Multimedia Production Digital Media/Multimedia Video Production Drafting and Architectural Design Technology Building Construction Technology Drafting Technology Digital Graphics E-Business E-Business E-Business Security Emergency Administration & Management Computer Related Crime Investigations Emergency Administration & Management Fire Officer I Homeland Security Emergency Manager Homeland Security Computer Related Crime Investigations Engineering Support Specialist Computer-Aided Design & Drafting Engineering Technology Support Fire Inspector II Food and Beverage Management Gang Related Investigations Graphics Design Production Health Informatics Fire Company Management	* 18 0 0 * * 184 184 184 6 8 54 43 11 * 323 0 19 * 11 * 0 * * * 0 * * * 8 19 * 12 * 0	37 18 0 * 109 109 6 9 59 47 12 * 342 0 23 * 11 * 9 7 2 5 5 11 8 0 8 10 8 10 8 10 8 10 8 10 8 1	23 16 10 * 26 81 81 4 8 37 26 11 * 145 0 61 13 7 37 6 6 * * 12 11 1 1 1 1 1 1 1 1 1 1 1 1	0 15 0 * 47 57 57 3 7 32 23 9 * 0 0 57 23 9 25 7 7 * * * * * * * * * * * * * * * * *	10 8 7 7 48 69 69 2 6 25 20 5 3 0 0 15 8 7 0 30 14 16 6 5 1 0 14 16 5 16 17 18 18 18 18 18 18 18 18 18 18 18 18 18
0506180101 0615040201 0507030503 0507030503 0615040203 0743010601 0610010207 0610010210 0615010101 0615010101 0615010101 0615010101 0506120102 0744040103 0744040103 0744040103 0744040104	Veterinary Hospital Management Cisco Certified Network Associate Computer Programming Specialist Web Design Computer Support Crime Scene Technician Crime Scene Technology Digital Media/Multimedia Production Digital Media/Multimedia Video Production Drafting and Architectural Design Technology Building Construction Technology Drafting Technology Digital Graphics E-Business E-Business E-Business Security Emergency Administration & Management Computer Related Crime Investigations Emergency Administration & Management Fire Officer I Homeland Security Emergency Manager Homeland Security Computer Related Crime Investigations Engineering Support Specialist Computer-Aided Design & Drafting Engineering Technology Support Fire Inspector II Food and Beverage Management Gang Related Investigations Graphics Design Production Health Informatics	* 18 0 0 * * 1844 1844 1844 6 8 544 443 111 * 3233 0 199 * 111 * 0 * * 8 19 * 12 * *	37 18 0 * 109 109 6 9 59 47 12 * 342 0 23 * 11 * 9 7 2 5 5 11 * 0 * 10 10 10 10 10 10 10 10 10 10 10 10 10	23 16 10 * 26 81 81 4 8 37 26 11 * 145 0 61 13 7 37 6 6 8 * 12 11 11 12 0 0 0 0 0 0 0 0 0 0 0 0 0	0 15 0 * 47 57 57 3 7 32 23 9 * 0 0 57 23 9 25 7 7 8 17 13 4 0 8 11 0 8	10 8 7 7 48 69 69 2 6 25 20 5 3 0 0 15 8 7 0 30 14 16 6 5 1 0 14 16 16 16 16 16 16 16 16 16 16 16 16 16
0506180101 0615040201 0507030503 0507030503 0615040203 0743010601 0610010207 0610010210 0615010101 0615010101 0615010101 0615010101 0615010101 0506120102 0744040103 0744040103 0744040103 0744040104	Veterinary Hospital Management Cisco Certified Network Associate Computer Programming Specialist Web Design Computer Support Crime Scene Technician Crime Scene Technology Digital Media/Multimedia Production Digital Media/Multimedia Video Production Drafting and Architectural Design Technology Building Construction Technology Drafting Technology Digital Graphics E-Business E-Business E-Business Security Emergency Administration & Management Computer Related Crime Investigations Emergency Administration & Management Fire Officer I Homeland Security Emergency Manager Homeland Security Computer Related Crime Investigations Engineering Support Specialist Computer-Aided Design & Drafting Engineering Technology Support Fire Inspector II Food and Beverage Management Gang Related Investigations Graphics Design Production Health Informatics Fire Company Management Fire Inspector I	* 18 0 0 * * 184 184 184 6 8 54 43 11 * 323 0 19 * 11 * 0 * * * 0 * * * 8 19 * 12 * 0	37 18 0 * 109 109 6 9 59 47 12 * 342 0 23 * 11 * 9 7 2 5 5 11 8 0 8 10 8 10 8 10 8 10 8 10 8 1	23 16 10 * 26 81 81 4 8 37 26 11 * 145 0 61 13 7 37 6 6 * * 12 11 1 1 1 1 1 1 1 1 1 1 1 1	0 15 0 * 47 57 57 3 7 32 23 9 * 0 0 57 23 9 25 7 7 * * * * * * * * * * * * * * * * *	10 8 7 7 48 69 69 2 6 25 20 5 3 0 0 15 8 7 0 30 14 16 6 5 1 0 14 16 5 16 17 18 18 18 18 18 18 18 18 18 18 18 18 18
0506180101 0615040201 0507030503 0507030503 0615040203 0743010601 0610010207 0610010210 0615010101 0615010101 0615010101 0615010101 0615010101 0506120102 0744040103 0744040103 0744040104 0744040104 0744040104 0744040104 0744040104 0744040104 0744040104 0744040104 0744040104 0744040104 0744040104 0744040104 0744040104 0744050104 0615061304 0615061304 0615061304 0615061304 0615061304 0615061304 0615061304 0615061304 0615061304 0615061304	Veterinary Hospital Management Cisco Certified Network Associate Computer Programming Specialist Web Design Computer Support Crime Scene Technician Crime Scene Technology Digital Media/Multimedia Production Digital Media/Multimedia Video Production Drafting and Architectural Design Technology Building Construction Technology Drafting Technology Digital Graphics E-Business E-Business E-Business Security Emergency Administration & Management Computer Related Crime Investigations Emergency Administration & Management Fire Officer I Homeland Security Emergency Manager Homeland Security Computer Related Crime Investigations Engineering Support Specialist Computer-Aided Design & Drafting Engineering Technology Support Fire Inspector II Food and Beverage Management Gang Related Investigations Graphics Design Production Health Informatics Fire Company Management Fire Inspector II Fire Inspector II	* 18 0 0 * * 184 184 184 184 43 11	37 18 0 * 109 109 6 9 59 47 12 * 342 0 23 * 11 * 9 7 2 5 5 2 1 1 2 5 1 8 1 8 1 8 1 8 1 8 1 8 1 8 1 8 1 8 1	23 16 10 * 26 81 81 8 37 26 11 145 0 61 133 7 37 6 6 8 12 11 1 1 1 1 1 1 1 1 1 1 1 1	0 15 0 * 47 57 57 3 7 32 23 9 * 0 0 57 23 9 25 7 7 * * * * * * * * * * * * * * * * *	10 8 7 7 48 69 69 2 6 25 20 5 3 0 0 15 8 7 0 30 14 16 6 5 1 0 14 2 0 16 17 18 18 18 18 18 18 18 18 18 18
0506180101 0615040201 0507030503 0507030503 0615040203 0743010601 0610010207 0610010210 0615010101 0615010101 0615010101 0615010101 0615010101 0506120102 0744040103 0744040103 0744040104 0744040104 0744040104 0744040104 0744040104 0744040104 0744040104 0744040104 0744040104 0744040104 0744040104 074405061304 0615061304 0615061304 0615061304 0615061304 0615061304 0615061304 0615061304 0615061304 0615061304 0615061304 0615061304 0615061304 0615061304 0615061304 0615061304 0615061304 0615061304	Veterinary Hospital Management Cisco Certified Network Associate Computer Programming Specialist Web Design Computer Support Crime Scene Technician Crime Scene Technology Digital Media/Multimedia Production Digital Media/Multimedia Video Production Drafting and Architectural Design Technology Building Construction Technology Drafting Technology Digital Graphics E-Business E-Business E-Business E-Business Security Emergency Administration & Management Computer Related Crime Investigations Emergency Administration & Management Fire Officer I Homeland Security Emergency Manager Homeland Security Emergency Manager Homeland Security Computer Related Crime Investigations Engineering Support Specialist Computer-Aided Design & Drafting Engineering Technology Support Fire Inspector II Food and Beverage Management Gang Related Investigations Graphics Design Production Health Informatics Fire Company Management Fire Inspector I Fire Inspector II Fire Inspector II Fire Inspector II Fire Inspector II	* 18 0 0 * * 184 184 184 184 184 184 184 184 184 184	37 18 0 * 109 109 6 9 59 47 12 * 342 0 23 * 11 * 9 7 2 5 5 2 1 1 0 8 1 0 8 1 1 1 1 1 1 1 1 1 1 1 1 1	23 16 10 * 26 81 81 4 8 37 26 11 1 1 1 1 1 1 1 1 1 1 1 1	0 15 0 * 47 57 57 3 7 32 23 9 * 0 0 57 23 9 25 7 7 * 17 13 4 0 8 1 10 10 10 10 10 10 10 10 10 10 10 10 1	10 8 7 7 48 69 69 2 6 25 20 5 3 0 0 15 8 7 0 30 14 16 6 5 1 0 14 2 0 0 14 16 16 16 16 16 16 16 16 16 16 16 16 16
0506180101 0615040201 0507030503 0507030503 0615040203 0743010601 0615010101 0615010101 0615010101 0615010101 0615010101 061501010208 0506120101 0506120102 0744040103 0744040103 0744040103 0744040104 0744040104 0744040104 0744040104 0744040104 0744040104 0744040104 0744040104 0744040104 0744040104 0744040104 0745061304 0615061304 0615061304 0615061304 0615061304 0615061304 0615061304 0615061304 0615061304 074301020202 0743020202 0743020202	Veterinary Hospital Management Cisco Certified Network Associate Computer Programming Specialist Web Design Computer Support Crime Scene Technician Crime Scene Technology Digital Media/Multimedia Production Digital Media/Multimedia Video Production Drafting and Architectural Design Technology Building Construction Technology Drafting Technology Digital Graphics E-Business E-Business E-Business E-Business Security Emergency Administration & Management Computer Related Crime Investigations Emergency Administration & Management Fire Officer I Homeland Security Emergency Manager Homeland Security Computer Related Crime Investigations Engineering Support Specialist Computer-Aided Design & Drafting Engineering Technology Support Fire Inspector II Food and Beverage Management Gang Related Investigations Graphics Design Production Health Informatics Fire Company Management Fire Inspector I Fire Inspector I Fire Inspector II Fire Investigator I	* 18 0 0 * * 184 184 184 184 184 184 184 184 184 184	37 18 0 * 109 109 6 9 59 47 12 * 342 0 23 * 11 * 0 * 25 5 21 * 0 * 25 25 21 * 25 25 25 25 25 25 25 25 25 25 25 25 25	23 16 10 * 26 81 81 4 8 37 26 11 * 145 0 61 13 7 37 6 6 6 * 12 11 1 1 1 1 1 1 1 2 0 0 0 0 0 0 0 0 0 0 0 0 0	0 15 0 * 47 57 57 3 7 32 23 9 * 0 0 57 23 9 25 7 7 7 13 4 0 8 1 1 1 1 1 1 1 1 1 1 1 1 1 1 1 1 1 1	10 8 7 7 48 69 69 2 6 25 20 5 3 0 0 15 8 7 0 30 14 16 6 5 1 0 14 2 0 16 17 18 18 19 19 19 19 19 19 19 19 19 19
0506180101 0615040201 0507030503 0507030503 0615040203 0743010601 0610010207 0610010210 0615010101 0615010101 0615010101 0615010101 0615010101 0506120102 0744040103 0744040103 0744040104 0744040104 0744040104 0744040104 0744040104 0744040104 0744040104 0744040104 0744040104 0744040104 0744040104 074405061304 0615061304 0615061304 0615061304 0615061304 0615061304 0615061304 0615061304 0615061304 0615061304 0615061304 0615061304 0615061304 0615061304 0615061304 0615061304 0615061304 0615061304	Veterinary Hospital Management Cisco Certified Network Associate Computer Programming Specialist Web Design Computer Support Crime Scene Technician Crime Scene Technology Digital Media/Multimedia Production Digital Media/Multimedia Video Production Drafting and Architectural Design Technology Building Construction Technology Drafting Technology Digital Graphics E-Business E-Business E-Business E-Business Security Emergency Administration & Management Computer Related Crime Investigations Emergency Administration & Management Fire Officer I Homeland Security Emergency Manager Homeland Security Emergency Manager Homeland Security Computer Related Crime Investigations Engineering Support Specialist Computer-Aided Design & Drafting Engineering Technology Support Fire Inspector II Food and Beverage Management Gang Related Investigations Graphics Design Production Health Informatics Fire Company Management Fire Inspector I Fire Inspector II Fire Inspector II Fire Inspector II Fire Inspector II	* 18 0 0 * * 184 184 184 184 184 184 184 184 184 184	37 18 0 * 109 109 6 9 59 47 12 * 342 0 23 * 11 * 9 7 2 5 5 2 1 1 0 8 1 0 8 1 1 1 1 1 1 1 1 1 1 1 1 1	23 16 10 * 26 81 81 4 8 37 26 11 1 1 1 1 1 1 1 1 1 1 1 1	0 15 0 * 47 57 57 3 7 32 23 9 * 0 0 57 23 9 25 7 7 * 17 13 4 0 8 1 10 10 10 10 10 10 10 10 10 10 10 10 1	10 8 7 7 48 69 69 2 6 25 20 5 3 0 0 15 8 7 0 30 14 16 6 5 1 0 14 2 0 0 14 16 16 16 16 16 16 16 16 16 16 16 16 16

Florida	TABLE 30 Continued					
CIP Code	TECHNICAL CERTIFICATES (PSVC)	2006-07	2007-08	2008-09	2009-10	2010-11
0507030607	Information Technology Analyst	8	32	12	0	0
0507030607	Computer Support	2	15	6	0	0
0507030607	Crime Scene Technology	0	0	0	0	0
0506120104	Information Tech (IT) Security	11	14	6	5	6
0507030606	Information Technology Specialist	32	37	13	0	0
0615070203 0507030404	Lean-Six Sigma Green Belt Information Technology Management	29 2	23 6	16 11	10 0	19 0
0507030404	Microsoft Certified IT Professional: Server Administrator	*	*	*	*	9
0317050607	Medical Coder	119	109	96	117	121
0615030310	Medical Quality Systems	*	*	3	3	6
0610010211	Multimedia Instructional Technology	74	88	31	3	3
0610010211	Video Game Foundations	0	4	5	3	3
0610010211	Fire Inspector I	74	84	26	0	0
0506040103	Business Specialist	0	0	0	0	4
0506040103 0506040103	Entrepreneurship	*	*	*	*	2 2
0615030307	Management / Leadership Network Communications (WAN)	9	0	0	0	0
0507060304	Office Specialist	17	18	5	0	0
0507060304	Healthcare Informatics	*	5	5	ŏ	Õ
0317020600	Paramedic	106	131	157	134	163
0646050305	Plumbing Assistant	17	7	8	0	0
0206079902	Rooms Division Management	9	6	7	9	11
0615070202	Six Sigma Black Belt	20	22	13	5	11
0506040104	Veterinary Management Wireless Communications	15	17	7	1	10 0
0615030308 0615030308	Fire Officer II	13	17	7	1 1	0
0610010215	Webcast Media	0	0	3	3	0
0610010215	Fire Inspector II	*	*	1	2	Õ
0610010215	Fire Investigator I	*	*	1	1	0
0610010215	Fire Investigator II	*	*	1	0	0
0507039903	Web Production	*	*	7	0	0
0507039903	Fire Inspector I	*	*	7	0	0
	Total Inactive Technical Certificate Programs  TOTAL TECHNICAL CERTIFICATES	510 <b>1796</b>	416 <b>1660</b>	253 <b>1240</b>	214 <b>1082</b>	227 <b>1032</b>
	APPLIED TECHNOLOGY DIPLOMAS (ATD)	2006-07	2007-08	2008-09	2009-10	2010-11
0317020503	Emergency Medical Technician	119	176	120	117	120
0317040501	Associate Addiction Professional	33	9	30	23	27
0317040501	Maternal & Child Health	7	6	13	4	4
0317040501	Youth Development Professional	3	4	5	4	6
	Total Inactive Applied Technology Diplomas	46	35	7	13	8
	TOTAL APPLIED TECHNOLOGY DIPLOMAS	208	230	175	161	165
0743010200	VOCATIONAL CERTIFICATES (PSAV)  Basic Correctional Officer	<b>2006-07</b> 53	<b>2007-08</b> 45	2008-09	2009-10	<u>2010-11</u> 4
0743010200	Basic Crossover Law Enforcement Officer - Corrections	0	1	6	3 4	56
0743020300	Basic Firefighting I	**	1	6	55	124
0743020300	Basic Firefighting II	55	23	26	54	0
0743010702	Basic Crossover Corrections Officer - Law Enforcement	*	*	*	39	0
0743010700	Basic Law Enforcement Officer	89	68	89	132	183
	Total Inactive Vocational Certificates	40	16	14	0	0
	TOTAL VOCATIONAL CERTIFICATES	237	154	141	287	367
Florida	TECHNICAL PRE-LIMITED PROGRAMS  Pathyana Pro Hoolth Information Management	2006-07	2007-08	2008-09	2009-10	2010-11
1317050600 1317010200	Pathways Pre-Health Information Management Pre-Dental Hygiene	230	223	241	1 250	0 274
1317020601	Pre-Emergency Medical Services	180	173	140	188	243
0317020503	Pre-Emergency Medical Technician (ATD)	15	17	9	6	9
1312030100	Pre-Funeral Services	131	114	85	121	152
1317050600	Pre-Health Information Management	115	116	113	225	314
1317050600	Pre-Healthcare Informatics	*	1	18	0	0
0317050607	Pre-Medical Coder	35	37	30	59	85
1317030900 1318110100	Pre-Medical Lab Technician Pre-Nursing	78 1,582	77 1,608	78 1,860	108 2,493	126 3,004
1317081500	Pre-Physical Therapist Assistant	1,382	205	223	369	505
1317020900	Pre-Radiography	324	322	343	391	443
1317081800	Pre-Respiratory Care	45	53	65	79	94
1317051200	Pre-Veterinary Technology	284	225	204	217	300
	TOTAL TECHNICAL DDE LIMITED DDOCDAMC	3193	3171	3409	4507	5549
	TOTAL TECHNICAL PRE-LIMITED PROGRAMS	3173	31/1	3407	4507	3349

Department of Institutional Research and Effectiveness Source: Student Database (AA-1A) Revised: 7/25/11

<sup>\*</sup>Program Did Not Exist
\*\*Program deletion occurred. Enrollment now shown with other Inactive Technical Degree or Certificate Programs for next five years.

#### TABLE 31 ANNUAL GRADUATES BY PROGRAM

Active program specializations are listed under each CIP code. Only programs that were active in the most recent year are shown. The specializations are indented and italicized for readability.

machica and ita	licized for readability.					
	GRAND TOTAL (ALL PROGRAMS)	2006-07	2007-08	2008-09	2009-10	2010-11
		3924	4045	4295	4753	5271
Florida						
CIP Code	BACCALAUREATE DEGREES (BAS, BS)	2006-07	2007-08	2008-09	2009-10	2010-11
1105208010	Banking	0	1	8	10	19
1105202011	Business Administration	*	*	*	0	9
1101313030	Business Technology	1	1	3	1	2
1105106020	Dental Hygiene	61	41	69	58	70
	Educational Studies	*	*	1	13	13
1101312020	Elementary Education	106	87	98	101	105
1101310010	Exceptional Student Education	41	64	62	66	48
	Health Services Administration	*	*	0	20	58
1105211010	International Business	18	21	51	53	64
1105202990	Management & Organizational Leadership	*	*	14	60	119
1101313112	Middle Grades Mathematics Education 5-9	*	0	0	1	2
1101313165	Middle Grades General Science Education 5-9	*	0	0	2	3
1105138012	Nursing	93	123	144	128	216
1105123070	Orthotics & Prosthetics	17	25	14	21	25
1102203022	Paralegal Studies	0	9	25	17	34
1104399990	Public Safety Administration	12	28	38	41	64
1101313220	Secondary Biology Teacher Education	8	13	8	5	3
1101313111	Secondary Math Teacher Education	7	13	7	8	9
1100302990	Sustainability Management	*	*	*	0	10
1101313090	Technology Education	1	1	6	2	7
1101110990	Technology Management	88	67	101	70	72
1105108080	Veterinary Technology	18	18	23	24	28
5551399990	Educator Preparatory Institute	46	77	37	43	53
	TOTAL BACCALAUREATE DEGREES	517	589	709	744	1033
	PROFESSIONAL CERTIFICATES	2006-07	2007-08	2008-09	2009-10	
5552203020	Paralegal Studies	*	*	*	*	16
000220000	TOTAL PROFESSIONAL CERTIFICATES	0	0	0	0	16
1192401010		2006-07	2007-08	2008-09	2009-10	
1192401010	ASSOCIATE IN ARTS DEGREE (AA)					
			7039	7169	7483	
	ACCOCIATE IN COMMON DECDEES (AC)	1866	2039	2169	2483	2674
1507010100	ASSOCIATE IN SCIENCE DEGREES (AS)	2006-07	2007-08	2008-09	2009-10	2010-11
1507010100	Accounting Technology	<b>2006-07</b>	<b>2007-08</b>	<b>2008-09</b>	<b>2009-10</b>	<b>2010-11</b>
1615010100	Accounting Technology Architectural Design & Construction Technology	2006-07 19 15	2007-08 12 12	<b>2008-09</b> 9 15	2009-10 19 9	2010-11 12 14
1615010100 1649010401	Accounting Technology Architectural Design & Construction Technology Aviation Maintenance Management	2006-07 19 15 2	2007-08 12 12 2	<b>2008-09</b> 9 15 1	2009-10 19 9 6	2010-11 12 14 6
1615010100 1649010401 1506040102	Accounting Technology Architectural Design & Construction Technology Aviation Maintenance Management Business Administration & Management	19 15 2 12	2007-08 12 12 2 14	9 15 1 16	19 9 6 14	2010-11 12 14 6 21
1615010100 1649010401	Accounting Technology Architectural Design & Construction Technology Aviation Maintenance Management Business Administration & Management Computer Engineering Technology	2006-07 19 15 2	2007-08 12 12 2	<b>2008-09</b> 9 15 1	2009-10 19 9 6	2010-11 12 14 6
1615010100 1649010401 1506040102	Accounting Technology Architectural Design & Construction Technology Aviation Maintenance Management Business Administration & Management Computer Engineering Technology Computer Information Administration	19 15 2 12	2007-08 12 12 2 14	9 15 1 16	19 9 6 14	2010-11 12 14 6 21
1615010100 1649010401 1506040102 1615040200	Accounting Technology Architectural Design & Construction Technology Aviation Maintenance Management Business Administration & Management Computer Engineering Technology	19 15 2 12 1	2007-08 12 12 2 14 4	9 15 1 16 3	19 9 6 14 4	2010-11 12 14 6 21 0
1615010100 1649010401 1506040102 1615040200 1507030600	Accounting Technology Architectural Design & Construction Technology Aviation Maintenance Management Business Administration & Management Computer Engineering Technology Computer Information Administration Computer Programming & Analysis  Computer / Web Programming and Analysis	2006-07 19 15 2 12 1 3	2007-08 12 12 2 14 4 7 0 *	9 15 1 16 3 8	2009-10 19 9 6 14 4 0 1 1	2010-11 12 14 6 21 0 0 4 4
1615010100 1649010401 1506040102 1615040200 1507030600 1507030500	Accounting Technology Architectural Design & Construction Technology Aviation Maintenance Management Business Administration & Management Computer Engineering Technology Computer Information Administration Computer Programming & Analysis	2006-07 19 15 2 12 1 3 3	2007-08 12 12 2 14 4 7 0 * 38	9 15 1 16 3 8 3	2009-10 19 9 6 14 4 0 1 1 1 35	2010-11 12 14 6 21 0 0 4
1615010100 1649010401 1506040102 1615040200 1507030600 1507030500 1507030500 1743010600 1743010300	Accounting Technology Architectural Design & Construction Technology Aviation Maintenance Management Business Administration & Management Computer Engineering Technology Computer Information Administration Computer Programming & Analysis Computer / Web Programming and Analysis Crime Scene Technology Criminal Justice Technology	2006-07 19 15 2 12 1 3 3 *	2007-08 12 12 2 14 4 7 0 * 38 2	9 15 1 16 3 8 3 * 24	2009-10 19 9 6 14 4 0 1 1 35 13	2010-11 12 14 6 21 0 0 4 4 34 20
1615010100 1649010401 1506040102 1615040200 1507030600 1507030500 1507030500 1743010600	Accounting Technology Architectural Design & Construction Technology Aviation Maintenance Management Business Administration & Management Computer Engineering Technology Computer Information Administration Computer Programming & Analysis  Computer / Web Programming and Analysis Crime Scene Technology	2006-07 19 15 2 12 1 3 3 * 42	2007-08 12 12 2 14 4 7 0 * 38 2 2	9 15 1 16 3 8 3 * 24 13 13	2009-10  19 9 6 14 4 0 1 1 35 13	2010-11 12 14 6 21 0 0 4 4 34 20 20
1615010100 1649010401 1506040102 1615040200 1507030600 1507030500 1507030500 1743010600 1743010300	Accounting Technology Architectural Design & Construction Technology Aviation Maintenance Management Business Administration & Management Computer Engineering Technology Computer Information Administration Computer Programming & Analysis  Computer / Web Programming and Analysis Crime Scene Technology Criminal Justice Technology Criminal Justice Technology - Public Safety Services Dental Hygiene	2006-07 19 15 2 12 1 3 3 * 42 0	2007-08 12 12 2 14 4 7 0 * 38 2	9 15 1 16 3 8 3 * 24	2009-10 19 9 6 14 4 0 1 1 35 13	2010-11 12 14 6 21 0 0 4 4 34 20
1615010100 1649010401 1506040102 1615040200 1507030600 1507030500 1507030500 1743010600 1743010300 1743010300 1317010200 1610010202	Accounting Technology Architectural Design & Construction Technology Aviation Maintenance Management Business Administration & Management Computer Engineering Technology Computer Information Administration Computer Programming & Analysis  Computer / Web Programming and Analysis Crime Scene Technology Criminal Justice Technology Criminal Justice Technology - Public Safety Services Dental Hygiene Digital/Multimedia Technology	2006-07  19 15 2 12 1 3 3 * 42 0 0 40 6	2007-08 12 12 2 14 4 7 0 * 38 2 2 35 7	9 15 1 16 3 8 3 * 24 13 13 29 5	2009-10 19 9 6 14 4 0 1 1 35 13 37 2	2010-11 12 14 6 21 0 0 4 4 34 20 20 35 0
1615010100 1649010401 1506040102 1615040200 1507030600 1507030500 1743010600 1743010300 1743010300 1317010200 1610010202 1610010202	Accounting Technology Architectural Design & Construction Technology Aviation Maintenance Management Business Administration & Management Computer Engineering Technology Computer Information Administration Computer Programming & Analysis  Computer / Web Programming and Analysis Crime Scene Technology Criminal Justice Technology Criminal Justice Technology - Public Safety Services Dental Hygiene Digital/Multimedia Technology Digital Arts, Media, and Interactive Web	2006-07 19 15 2 12 1 3 3 * 42 0 0 40	2007-08 12 12 2 14 4 7 0 * 38 2 2 35	9 15 1 16 3 8 3 * 24 13 13 29 5 *	2009-10 19 9 6 14 4 0 1 1 35 13 37	2010-11 12 14 6 21 0 0 4 4 34 20 20 35
1615010100 1649010401 1506040102 1615040200 1507030600 1507030500 1507030500 1743010600 1743010300 1743010300 1317010200 1610010202	Accounting Technology Architectural Design & Construction Technology Aviation Maintenance Management Business Administration & Management Computer Engineering Technology Computer Information Administration Computer Programming & Analysis  Computer / Web Programming and Analysis Crime Scene Technology Criminal Justice Technology Criminal Justice Technology - Public Safety Services Dental Hygiene Digital/Multimedia Technology Digital Arts, Media, and Interactive Web Drafting & Design Technology	2006-07  19 15 2 12 1 3 3 * 42 0 0 40 6	2007-08 12 12 2 14 4 7 0 * 38 2 2 35 7	9 15 1 16 3 8 3 * 24 13 13 29 5	2009-10 19 9 6 14 4 0 1 1 35 13 37 2	2010-11 12 14 6 21 0 0 4 4 34 20 20 35 0 0
1615010100 1649010401 1506040102 1615040200 1507030600 1507030500 1743010600 1743010300 1743010300 1317010200 1610010202 1610010202	Accounting Technology Architectural Design & Construction Technology Aviation Maintenance Management Business Administration & Management Computer Engineering Technology Computer Information Administration Computer Programming & Analysis  Computer / Web Programming and Analysis Crime Scene Technology Criminal Justice Technology Criminal Justice Technology - Public Safety Services Dental Hygiene Digital/Multimedia Technology Digital Arts, Media, and Interactive Web Drafting & Design Technology Early Childhood Education	2006-07  19 15 2 12 1 3 3 * 42 0 0 40 6 *	2007-08 12 12 2 14 4 7 0 * 38 2 2 35 7 *	9 15 1 16 3 8 3 * 24 13 13 29 5 * 10 5	2009-10  19 9 6 14 4 0 1 1 35 13 37 2 2	2010-11 12 14 6 21 0 0 4 4 34 20 20 35 0 0 4 15
1615010100 1649010401 1506040102 1615040200 1507030600 1507030500 1743010600 1743010300 1743010300 1317010200 1610010202 1610010202 1615020200 1420020203 1744040102	Accounting Technology Architectural Design & Construction Technology Aviation Maintenance Management Business Administration & Management Computer Engineering Technology Computer Information Administration Computer Programming & Analysis  Computer / Web Programming and Analysis Crime Scene Technology Criminal Justice Technology Criminal Justice Technology - Public Safety Services Dental Hygiene Digital/Multimedia Technology Digital Arts, Media, and Interactive Web Drafting & Design Technology Early Childhood Education Emergency Administration & Management	2006-07  19 15 2 12 1 3 3 * 42 0 40 40 6 * 6 13 1	2007-08  12 12 2 14 4 7 0 * 38 2 2 35 7 * 6 6 6 1	9 15 1 16 3 8 3 * 24 13 13 29 5 * 10 5 5	2009-10  19 9 6 14 4 0 1 1 35 13 37 2 2 6 13 6	2010-11 12 14 6 21 0 0 4 4 34 20 20 35 0 0 4 15 6
1615010100 1649010401 1506040102 1615040200 1507030600 1507030500 1743010600 1743010300 1743010300 1317010200 1610010202 1610010202 1615020200 1420020203	Accounting Technology Architectural Design & Construction Technology Aviation Maintenance Management Business Administration & Management Computer Engineering Technology Computer Information Administration Computer Programming & Analysis  Computer / Web Programming and Analysis Crime Scene Technology Criminal Justice Technology Criminal Justice Technology - Public Safety Services Dental Hygiene Digital/Multimedia Technology Digital Arts, Media, and Interactive Web Drafting & Design Technology Early Childhood Education	2006-07  19 15 2 12 1 3 3 * 42 0 40 6 * 6 13 1 8	2007-08  12 12 2 14 4 7 0 * 38 2 2 35 7 * 6 6 1 10	9 15 1 16 3 8 3 * 24 13 13 29 5 * 10 5 5	2009-10  19 9 6 14 4 0 1 1 35 13 37 2 2 6 13	2010-11 12 14 6 21 0 0 4 4 34 20 20 35 0 0 4 15 6 8
1615010100 1649010401 1506040102 1615040200 1507030600 1507030500 1743010600 1743010300 1743010300 1317010200 1610010202 1610010202 1615020200 1420020203 1744040102	Accounting Technology Architectural Design & Construction Technology Aviation Maintenance Management Business Administration & Management Computer Engineering Technology Computer Information Administration Computer Programming & Analysis  Computer / Web Programming and Analysis Crime Scene Technology Criminal Justice Technology Criminal Justice Technology - Public Safety Services Dental Hygiene Digital/Multimedia Technology Digital Arts, Media, and Interactive Web Drafting & Design Technology Early Childhood Education Emergency Administration & Management	2006-07  19 15 2 12 1 3 3 * 42 0 40 40 6 * 6 13 1	2007-08  12 12 2 14 4 7 0 * 38 2 2 35 7 * 6 6 6 1	9 15 1 16 3 8 3 * 24 13 13 29 5 * 10 5 5	2009-10  19 9 6 14 4 0 1 1 35 13 37 2 2 6 13 6	2010-11 12 14 6 21 0 0 4 4 34 20 20 35 0 0 4 15 6
1615010100 1649010401 1506040102 1615040200 1507030600 1507030500 1743010600 1743010300 1743010300 1317010200 1610010202 1615020200 1420020203 1744040102 1317020601	Accounting Technology Architectural Design & Construction Technology Aviation Maintenance Management Business Administration & Management Computer Engineering Technology Computer Information Administration Computer Programming & Analysis  Computer / Web Programming and Analysis Crime Scene Technology Criminal Justice Technology Criminal Justice Technology - Public Safety Services Dental Hygiene Digital/Multimedia Technology Digital Arts, Media, and Interactive Web Drafting & Design Technology Early Childhood Education Emergency Administration & Management Emergency Medical Services	2006-07  19 15 2 12 1 3 3 * 42 0 40 6 * 6 13 1 8	2007-08  12 12 2 14 4 7 0 * 38 2 2 35 7 * 6 6 1 10	9 15 1 16 3 8 3 * 24 13 13 29 5 * 10 5 5	2009-10  19 9 6 14 4 0 1 1 35 13 37 2 2 6 13 6 18	2010-11 12 14 6 21 0 0 4 4 34 20 20 35 0 4 15 6 8 10
1615010100 1649010401 1506040102 1615040200 1507030600 1507030500 1507030500 1743010600 1743010300 1317010200 1610010202 1615020200 1420020203 1744040102 1317020601 1615000001	Accounting Technology Architectural Design & Construction Technology Aviation Maintenance Management Business Administration & Management Computer Engineering Technology Computer Information Administration Computer Programming & Analysis  Computer / Web Programming and Analysis Crime Scene Technology Criminal Justice Technology Criminal Justice Technology - Public Safety Services Dental Hygiene Digital/Multimedia Technology Digital Arts, Media, and Interactive Web Drafting & Design Technology Early Childhood Education Emergency Administration & Management Emergency Medical Services Engineering Technology	2006-07  19 15 2 12 1 3 3 * 42 0 40 6 * 6 13 1 8 *	2007-08  12 12 2 14 4 7 0 * 38 2 2 35 7 * 6 6 1 10 *	9 15 1 16 3 8 3 * 24 13 13 29 5 * 10 5 5	2009-10  19 9 6 14 4 0 1 1 35 13 37 2 2 6 13 6 18 8	2010-11 12 14 6 21 0 0 4 4 34 20 20 35 0 0 4 15 6 8 10 1 29
1615010100 1649010401 1506040102 1615040200 1507030600 1507030500 1743010600 1743010300 1743010300 1317010200 1610010202 1615020200 1420020203 1744040102 1317020601 1615000001 1207020100 1743020100 1312030100	Accounting Technology Architectural Design & Construction Technology Aviation Maintenance Management Business Administration & Management Computer Engineering Technology Computer Information Administration Computer Programming & Analysis  Computer / Web Programming and Analysis Crime Scene Technology Criminal Justice Technology Criminal Justice Technology - Public Safety Services Dental Hygiene Digital/Multimedia Technology Digital Arts, Media, and Interactive Web Drafting & Design Technology Early Childhood Education Emergency Administration & Management Emergency Medical Services Engineering Technology Financial Services - Banking Fire Science Technology Funeral Services	2006-07  19 15 2 12 1 3 3 * 42 0 0 40 6 * 6 13 1 8 * * 14	2007-08  12 12 2 14 4 7 0 * 38 2 2 35 7 * 6 6 1 10 * 0 6 20	9 15 1 16 3 8 3 * 24 13 29 5 * 10 5 5 13 *	2009-10  19 9 6 14 4 0 1 1 35 13 37 2 2 6 13 6 18 8	2010-11 12 14 6 21 0 0 4 4 34 20 20 35 0 0 4 15 6 8 10 1 29 19
1615010100 1649010401 1506040102 1615040200 1507030600 1507030500 1743010600 1743010300 1743010300 1317010200 1610010202 1615020200 1420020203 1744040102 1317020601 1615000001 1207020100 1743020100 1312030100	Accounting Technology Architectural Design & Construction Technology Aviation Maintenance Management Business Administration & Management Computer Engineering Technology Computer Information Administration Computer Programming & Analysis  Computer / Web Programming and Analysis Crime Scene Technology Criminal Justice Technology Criminal Justice Technology - Public Safety Services Dental Hygiene Digital/Multimedia Technology Digital Arts, Media, and Interactive Web Drafting & Design Technology Early Childhood Education Emergency Administration & Management Emergency Medical Services Engineering Technology Financial Services - Banking Fire Science Technology	2006-07  19 15 2 12 1 3 3 * 42 0 40 6 * 6 13 1 8 * * 14	2007-08  12 12 2 14 4 7 0 * 38 2 2 35 7 * 6 6 1 10 * 0 6	9 15 1 16 3 8 3 * 24 13 29 5 * 10 5 5 13 * 28	2009-10  19 9 6 14 4 0 1 1 35 13 37 2 2 6 13 6 18 8 0 27	2010-11 12 14 6 21 0 0 4 4 34 20 20 35 0 0 4 15 6 8 10 1
1615010100 1649010401 1506040102 1615040200 1507030600 1507030500 1743010600 1743010300 1743010300 1317010200 1610010202 1615020200 1420020203 1744040102 1317020601 1615000001 1207020100 1743020100 1312030100	Accounting Technology Architectural Design & Construction Technology Aviation Maintenance Management Business Administration & Management Computer Engineering Technology Computer Information Administration Computer Programming & Analysis  Computer / Web Programming and Analysis Crime Scene Technology Criminal Justice Technology Criminal Justice Technology - Public Safety Services Dental Hygiene Digital/Multimedia Technology Digital Arts, Media, and Interactive Web Drafting & Design Technology Early Childhood Education Emergency Administration & Management Emergency Medical Services Engineering Technology Financial Services - Banking Fire Science Technology Funeral Services	2006-07  19 15 2 12 1 3 3 * 42 0 0 40 6 * 6 13 1 8 * * 14	2007-08  12 12 2 14 4 7 0 * 38 2 2 35 7 * 6 6 1 10 * 0 6 20	2008-09  9 15 1 16 3 8 3 * 24 13 13 29 5 * 10 5 5 13 * 0 28 16	2009-10  19 9 6 14 4 0 1 1 35 13 37 2 2 6 13 6 18 8 0 27 20	2010-11 12 14 6 21 0 0 4 4 34 20 20 35 0 0 4 15 6 8 10 1 29 19
1615010100 1649010401 1506040102 1615040200 1507030600 1507030500 1507030500 1743010600 1743010300 1743010300 1317010202 1610010202 1615020200 1420020203 1744040102 1317020601 1615000001 1207020100 1743020100 1312030100 1650040200	Accounting Technology Architectural Design & Construction Technology Aviation Maintenance Management Business Administration & Management Computer Engineering Technology Computer Information Administration Computer Programming & Analysis  Computer / Web Programming and Analysis Crime Scene Technology Criminal Justice Technology Criminal Justice Technology - Public Safety Services Dental Hygiene Digital/Multimedia Technology Digital Arts, Media, and Interactive Web Drafting & Design Technology Early Childhood Education Emergency Administration & Management Emergency Medical Services Engineering Technology Financial Services - Banking Fire Science Technology Funeral Services Graphic Design Technology	2006-07  19 15 2 12 1 3 3 * 42 0 40 6 13 1 8 * * 14 8 11	2007-08  12 12 2 14 4 7 0 * 38 2 2 35 7 * 6 6 1 10 * 0 6 20 0	9 15 1 16 3 8 3 * 24 13 29 5 * 10 5 5 13 * 0 28 16	2009-10  19 9 6 14 4 0 1 1 355 13 37 2 2 2 6 13 6 18 8 0 27 20 0	2010-11 12 14 6 21 0 0 4 4 34 20 20 35 0 0 4 15 6 8 10 1 29 19 0
1615010100 1649010401 1506040102 1615040200 1507030600 1507030500 1743010600 1743010300 1743010300 1317010200 1610010202 1615020200 1420020203 1744040102 1317020601 1615000001 1207020100 1743020100 1312030100 1650040200 1317050600	Accounting Technology Architectural Design & Construction Technology Aviation Maintenance Management Business Administration & Management Computer Engineering Technology Computer Information Administration Computer Programming & Analysis  Computer / Web Programming and Analysis  Crime Scene Technology Criminal Justice Technology Criminal Justice Technology - Public Safety Services  Dental Hygiene Digital/Multimedia Technology Digital Arts, Media, and Interactive Web Drafting & Design Technology Early Childhood Education Emergency Administration & Management Emergency Medical Services Engineering Technology Financial Services - Banking Fire Science Technology Funeral Services Graphic Design Technology Health Information Management	2006-07  19 15 2 12 1 3 3 * 42 0 40 6 * 6 13 1 8 * * 14 8 11 18	2007-08  12 12 2 14 4 7 0 * 38 2 2 35 7 * 6 6 1 10 * 0 6 20 0 19	9 15 1 16 3 8 3 * 24 13 13 29 5 * 10 5 5 13 * 0 28 16 0 21	2009-10  19 9 6 14 4 0 1 1 355 13 37 2 2 2 6 13 6 18 8 0 27 20 0 25	2010-11 12 14 6 21 0 0 4 4 34 20 20 35 0 0 4 15 6 8 10 1 29 19 0 23
1615010100 1649010401 1506040102 1615040200 1507030600 1507030500 1743010600 1743010300 1743010300 1317010200 1610010202 1615020200 1420020203 1744040102 1317020601 1615000001 1207020100 1743020100 1312030100 1650040200 1317050600 1026079900	Accounting Technology Architectural Design & Construction Technology Aviation Maintenance Management Business Administration & Management Computer Engineering Technology Computer Information Administration Computer Programming & Analysis  Computer / Web Programming and Analysis  Crime Scene Technology Criminal Justice Technology Criminal Justice Technology - Public Safety Services Dental Hygiene Digital/Multimedia Technology Digital Arts, Media, and Interactive Web Drafting & Design Technology Early Childhood Education Emergency Administration & Management Emergency Medical Services Engineering Technology Financial Services - Banking Fire Science Technology Funeral Services Graphic Design Technology Health Information Management Hospitality & Tourism Management	2006-07  19 15 2 12 1 3 3 * 42 0 40 6 * 6 13 1 8 * * 14 8 11 18 12	2007-08  12 12 2 14 4 7 0 * 38 2 2 35 7 * 6 6 1 10 * 0 6 20 0 19 13	9 15 1 16 3 8 3 * 24 13 13 29 5 * 10 5 5 13 * 0 28 16 0 21 9	2009-10  19 9 6 14 4 0 1 1 355 13 37 2 2 2 6 13 6 18 8 0 27 20 0 25 10	2010-11 12 14 6 21 0 0 4 4 34 20 20 35 0 0 4 15 6 8 10 1 29 19 0 23 15
1615010100 1649010401 1506040102 1615040200 1507030600 1507030500 1743010600 1743010300 1743010300 1743010202 1610010202 1610010202 1615020200 1420020203 1744040102 1317020601 1615000001 1207020100 1743020100 1312030100 1650040200 1317050600 1026079900 1317040600	Accounting Technology Architectural Design & Construction Technology Aviation Maintenance Management Business Administration & Management Computer Engineering Technology Computer Information Administration Computer Programming & Analysis  Computer / Web Programming and Analysis  Crime Scene Technology Criminal Justice Technology Criminal Justice Technology - Public Safety Services Dental Hygiene Digital/Multimedia Technology Digital Arts, Media, and Interactive Web Drafting & Design Technology Early Childhood Education Emergency Administration & Management Emergency Medical Services Engineering Technology Financial Services - Banking Fire Science Technology Funeral Services Graphic Design Technology Health Information Management Hospitality & Tourism Management Human Services	2006-07  19 15 2 12 1 3 3 * 42 0 40 6 * 6 13 1 8 * * 14 8 11 18 12 8	2007-08  12 12 2 14 4 7 0 * 38 2 2 35 7 * 6 6 1 10 * 0 6 20 0 19 13 4	2008-09  9 15 1 16 3 8 3 * 24 13 29 5 * 10 5 5 13 * 0 28 16 0 21 9 6	2009-10  19 9 6 14 4 0 1 1 35 13 37 2 2 6 13 6 18 8 0 27 20 0 25 10 9	2010-11 12 14 6 21 0 0 4 4 34 20 20 35 0 0 4 15 6 8 10 1 29 19 0 23 15 11
1615010100 1649010401 1506040102 1615040200 1507030600 1507030500 1743010600 1743010300 1743010300 1317010200 1610010202 1615020200 1420020203 1744040102 1317020601 1615000001 1207020100 1743020100 1312030100 1650040200 1317050600 1026079900 1317040600 1317040600	Accounting Technology Architectural Design & Construction Technology Aviation Maintenance Management Business Administration & Management Computer Engineering Technology Computer Information Administration Computer Programming & Analysis  Computer / Web Programming and Analysis Crime Scene Technology Criminal Justice Technology Criminal Justice Technology - Public Safety Services Dental Hygiene Digital/Multimedia Technology Digital Arts, Media, and Interactive Web Drafting & Design Technology Early Childhood Education Emergency Administration & Management Emergency Medical Services Engineering Technology Financial Services - Banking Fire Science Technology Funeral Services Graphic Design Technology Health Information Management Hospitality & Tourism Management Human Services  Alcohol / Substance Abuse Social Services	2006-07  19 15 2 12 1 3 3 * 42 0 40 6 * 6 13 1 8 * * 14 8 11 18 12 8 4	2007-08  12 12 2 14 4 7 0 * 38 2 2 35 7 * 6 6 1 10 * 0 6 20 0 19 13 4 I	2008-09  9 15 1 16 3 8 3 * 24 13 29 5 * 10 5 5 13 * 0 28 16 0 21 9 6 2	2009-10  19 9 6 14 4 0 1 1 35 13 37 2 2 6 13 6 18 8 0 27 20 0 25 10 9 5	2010-11 12 14 6 21 0 0 4 4 34 20 20 35 0 0 4 15 6 8 10 1 29 19 0 23 15 11 5 6
1615010100 1649010401 1506040102 1615040200 1507030600 1507030500 1743010600 1743010300 1743010202 1610010202 1610010202 1615020200 1420020203 1744040102 1317020601 161500001 1207020100 1743020100 1743020100 1312030100 1650040200 1317050600 1026079900 1317040600 1317040600	Accounting Technology Architectural Design & Construction Technology Aviation Maintenance Management Business Administration & Management Computer Engineering Technology Computer Information Administration Computer Programming & Analysis  Computer / Web Programming and Analysis Crime Scene Technology Criminal Justice Technology Criminal Justice Technology - Public Safety Services Dental Hygiene Digital/Multimedia Technology Digital Arts, Media, and Interactive Web Drafting & Design Technology Early Childhood Education Emergency Administration & Management Emergency Medical Services Engineering Technology Financial Services - Banking Fire Science Technology Funeral Services Graphic Design Technology Health Information Management Hospitality & Tourism Management Human Services  Alcohol / Substance Abuse Social Services Information Technology (IT) Security	2006-07  19 15 2 12 1 3 3 * 42 0 40 6 * 6 13 1 8 * * 14 8 11 18 12 8 4 4	2007-08  12 12 2 14 4 7 0 * 38 2 2 35 7 * 6 6 1 10 * 0 6 20 0 19 13 4 1 3	2008-09  9 15 1 16 3 8 3 * 24 13 29 5 * 10 5 5 13 * 0 28 16 0 21 9 6 2 4	2009-10  19 9 6 14 4 0 1 1 35 13 37 2 2 6 13 6 18 8 0 27 20 0 25 10 9 5 4	2010-11 12 14 6 21 0 0 4 4 20 20 35 0 0 4 15 6 8 10 1 29 19 0 23 15 11 5 6 5
1615010100 1649010401 1506040102 1615040200 1507030600 1507030500 1743010600 1743010300 1743010200 1610010202 1610010202 1615020200 1420020203 1744040102 1317020601 1615000001 1207020100 1743020100 1312030100 1312030100 1317050600 1026079900 1317040600 1317040600 1317040600 1317040600 1317040600 1506120106	Accounting Technology Architectural Design & Construction Technology Aviation Maintenance Management Business Administration & Management Computer Engineering Technology Computer Information Administration Computer Programming & Analysis  Computer / Web Programming and Analysis Crime Scene Technology Criminal Justice Technology Criminal Justice Technology - Public Safety Services Dental Hygiene Digital/Multimedia Technology Digital Arts, Media, and Interactive Web Drafting & Design Technology Early Childhood Education Emergency Administration & Management Emergency Medical Services Engineering Technology Financial Services - Banking Fire Science Technology Funeral Services Graphic Design Technology Health Information Management Hospitality & Tourism Management Human Services  Alcohol / Substance Abuse Social Services	2006-07  19 15 2 12 1 3 3 * 42 0 40 6 * 6 13 1 8 * * 14 8 11 18 12 8 4 4 *	2007-08  12 12 2 14 4 7 0 * 38 2 2 35 7 * 6 6 1 10 * 0 6 20 0 19 13 4 1 3 *	2008-09  9 15 1 16 3 8 3 * 24 13 29 5 * 10 5 5 13 * 0 28 16 0 21 9 6 2 4 *	2009-10  19 9 6 14 4 0 1 1 35 13 37 2 2 6 13 6 18 8 0 27 20 0 25 10 9 5 4 *	2010-11 12 14 6 21 0 0 4 4 34 20 20 35 0 0 4 15 6 8 10 1 29 19 0 23 15 11 5 6

Continued on Next Page

#### **TABLE 31 Continued**

T1 .1	TABLE 31 Continued					
Florida	A GGO OLA TEE IN GOVERNOE DECDEEG (A G)	2007.07	2007.00	2000 00	2000 10	2010 11
CIP Code 1317030900	ASSOCIATE IN SCIENCE DEGREES (AS)  Medical Laboratory Technology	11	<b>2007-08</b>	2008-09	<b>2009-10</b>	15
1650099900	Music Industry/Recording Arts	*	*	*	1	2
1507030401	Network Administrator	12	0	6	12	15
1507030401	Computer Networking	0	0	6	12	15
	Nursing, R.N.	355	317	313	337	395
	Physical Therapist Assistant	32	34	31	24	36
	Paralegal Studies	14	12	20	31	21
	Parks & Leisure Services Radiography	0 10	0 19	2 20	2 22	3 18
	Quality Compliance Technology	10	0	0	0	0
	Respiratory Care	14	12	10	16	14
1713100301	Sign Language Interpretation	11	11	4	7	11
	Technology Management	0	1	5	10	8
1317051200	Veterinary Technology	55	85	88	61	70
	Total Inactive Associate in Science Degree Programs TOTAL ASSOCIATE IN SCIENCE DEGREES	76 <b>841</b>	61 <b>793</b>	43 <b>809</b>	33 <b>852</b>	40 <b>942</b>
0506040102	ASSOCIATE IN APPLIED SCIENCE DEGREES (AAS)  Marketing	<b>2006-07</b>	<b>2007-08</b> 0	<b>2008-09</b>	<b>2009-10</b>	2010-11
0506040102	Management	4	2	2	6	5
0606200101	Industrial Management Technology	0	1	1	1	2
	TOTAL ASSOCIATE IN APPLIED SCIENCE DEGREES	4	3	14	9	8
	ADVANCED TECHNICAL CERTIFICATES (ATC)	2006-07	2007-08	2008-09	2009-10	2010-11
0318110166	Critical Care	10	9	12	1	11
	Emergency Care	0	4	2	2	4
	Perioperative Nursing	0	0	0	0	0
0318070166	Sepsis Awareness & Education	*	6	0	1	0
	Total Inactive Associate in Science Degree Programs TOTAL ADVANCED TECHNICAL CERTIFICATES	1 <b>11</b>	2 <b>21</b>	0 <b>14</b>	0 <b>4</b>	0 <b>15</b>
					_	
0507010102	TECHNICAL CERTIFICATES (PSVC)	2006-07			2009-10	
0507010103	Accounting Applications	8	20	17 5	31 14	14 0
	Rucinece Management		1,			
0506180101 0506180101	Business Management Business Administration	0	12 6			
0506180101 0506180101 0506180101	Business Administration	0 0 *	6 6	3 2	10 4	0 0
0506180101	Business Administration Veterinary Hospital Management CISCO Certified Network Associate	0	6	3	10	0
0506180101 0506180101 0615040201 0507030503	Business Administration Veterinary Hospital Management CISCO Certified Network Associate Computer Programming Specialist	0 * 12 0	6 6 9 0	3 2 13 0	10 4 8 14	0 0 7 8
0506180101 0506180101 0615040201 0507030503 0507030503	Business Administration Veterinary Hospital Management CISCO Certified Network Associate Computer Programming Specialist Web Designer	0 * 12 0 *	6 6 9 0 *	3 2 13 0 *	10 4 8 14 14	0 0 7 8 8
0506180101 0506180101 0615040201 0507030503 0507030503 0615061304	Business Administration Veterinary Hospital Management CISCO Certified Network Associate Computer Programming Specialist Web Designer Computer-Aided Design & Drafting	0 * 12 0 * 0	6 6 9 0 * 6	3 2 13 0 *	10 4 8 14 14 19	0 0 7 8 8 20
0506180101 0506180101 0615040201 0507030503 0507030503 0615061304 0615061304	Business Administration Veterinary Hospital Management CISCO Certified Network Associate Computer Programming Specialist Web Designer Computer-Aided Design & Drafting Computer-Aided Design & Drafting	0 * 12 0 *	6 6 9 0 * 6 6	3 2 13 0 * 16 12	10 4 8 14 14 19	0 0 7 8 8 20 14
0506180101 0506180101 0615040201 0507030503 0507030503 0615061304 0615061304	Business Administration Veterinary Hospital Management CISCO Certified Network Associate Computer Programming Specialist Web Designer Computer-Aided Design & Drafting Computer-Aided Design & Drafting Engineering Technology	0 * 12 0 * 0 *	6 6 9 0 * 6	3 2 13 0 *	10 4 8 14 14 19	0 0 7 8 8 20 14 6
0506180101 0506180101 0615040201 0507030503 0507030503 0615061304 0615061304	Business Administration Veterinary Hospital Management CISCO Certified Network Associate Computer Programming Specialist Web Designer Computer-Aided Design & Drafting Computer-Aided Design & Drafting Engineering Technology Computer Support Computer / Web Programming Specialist	0 * 12 0 * 0 *	6 6 9 0 * 6 6	3 2 13 0 * 16 12 4	10 4 8 14 14 19 14 5	0 0 7 8 8 20 14
0506180101 0506180101 0615040201 0507030503 0507030503 0615061304 0615061304 0615040203 0507039903 0743010601	Business Administration Veterinary Hospital Management CISCO Certified Network Associate Computer Programming Specialist Web Designer Computer-Aided Design & Drafting Computer-Aided Design & Drafting Engineering Technology Computer Support Computer / Web Programming Specialist Crime Scene Technology	0 * 12 0 * 0 * * * * * * * * * * * * * * * *	6 6 9 0 * 6 6 0 * *	3 2 13 0 * 16 12 4 * 30	10 4 8 14 14 19 14 5 1 0 30	0 0 7 8 8 20 14 6 5 2 29
0506180101 0506180101 0615040201 0507030503 0507030503 0615061304 0615061304 0615040203 0507039903 0743010601 0610010208	Business Administration Veterinary Hospital Management CISCO Certified Network Associate Computer Programming Specialist Web Designer Computer-Aided Design & Drafting Computer-Aided Design & Drafting Engineering Technology Computer Support Computer / Web Programming Specialist Crime Scene Technology Digital Graphic	0 * 12 0 * 0 * * * * * 86 *	6 6 9 0 * 6 6 6 0 * *	3 2 13 0 * 16 12 4 * 30 *	10 4 8 14 14 19 14 5 1 0 30 *	0 0 7 8 8 20 14 6 5 2 29
0506180101 0506180101 0615040201 0507030503 0507030503 0615061304 0615061304 0615040203 0507039903 0743010601 0610010208 0615010101	Business Administration Veterinary Hospital Management CISCO Certified Network Associate Computer Programming Specialist Web Designer Computer-Aided Design & Drafting Computer-Aided Design & Drafting Engineering Technology Computer Support Computer / Web Programming Specialist Crime Scene Technology Digital Graphic Drafting and Architectural Design Technology	0 *12 0 * 0 * * * * * * * * * * * * * * * *	6 6 9 0 * 6 6 0 * * 49 *	3 2 13 0 * 16 12 4 * 30 *	10 4 8 14 14 19 14 5 1 0 30 *	0 0 7 8 8 20 14 6 5 2 29 1
0506180101 0506180101 0615040201 0507030503 0507030503 0615061304 0615061304 0615040203 0507039903 0743010601 0610010208 0615010101	Business Administration Veterinary Hospital Management CISCO Certified Network Associate Computer Programming Specialist Web Designer Computer-Aided Design & Drafting Computer-Aided Design & Drafting Engineering Technology Computer Support Computer / Web Programming Specialist Crime Scene Technology Digital Graphic Drafting and Architectural Design Technology Building Construction Technology	0 * 12 0 * 0 * * * * * 86 * 14	6 6 9 0 * 6 6 0 * * 49 * 11 7	3 2 13 0 * 16 12 4 * 30 * 13	10 4 8 14 14 19 14 5 1 0 30 * 7 5	0 0 7 8 8 20 14 6 5 2 29 1 14 14
0506180101 0506180101 0615040201 0507030503 0507030503 0615061304 0615061304 0615040203 0507039903 0743010601 0610010208 0615010101 0615010101	Business Administration Veterinary Hospital Management CISCO Certified Network Associate Computer Programming Specialist Web Designer Computer-Aided Design & Drafting Computer-Aided Design & Drafting Engineering Technology Computer Support Computer / Web Programming Specialist Crime Scene Technology Digital Graphic Drafting and Architectural Design Technology Building Construction Technology Drafting Technology	0 * 12 0 * 0 * * * * * 86 * 14 11 3	6 6 9 0 * 6 6 0 * * 49 * 11 7 4	3 2 13 0 * 16 12 4 * 30 * 13 12 1	10 4 8 14 14 19 14 5 1 0 30 *	0 0 7 8 8 20 14 6 5 2 29 1 14 11 3
0506180101 0506180101 0615040201 0507030503 0507030503 0615061304 0615061304 0615040203 0507039903 0743010601 0610010208 0615010101	Business Administration Veterinary Hospital Management CISCO Certified Network Associate Computer Programming Specialist Web Designer Computer-Aided Design & Drafting Computer-Aided Design & Drafting Engineering Technology Computer Support Computer / Web Programming Specialist Crime Scene Technology Digital Graphic Drafting and Architectural Design Technology Building Construction Technology	0 * 12 0 * 0 * * * * * 86 * 14	6 6 9 0 * 6 6 0 * * 49 * 11 7	3 2 13 0 * 16 12 4 * 30 * 13	10 4 8 14 14 19 14 5 1 0 30 * 7 5 2	0 0 7 8 8 20 14 6 5 2 29 1 14 14
0506180101 0506180101 0615040201 0507030503 0507030503 0615061304 0615061304 0615040203 0507039903 0743010601 0610010208 0615010101 0615010101 0615010101	Business Administration Veterinary Hospital Management CISCO Certified Network Associate Computer Programming Specialist Web Designer Computer-Aided Design & Drafting Computer-Aided Design & Drafting Engineering Technology Computer Support Computer / Web Programming Specialist Crime Scene Technology Digital Graphic Drafting and Architectural Design Technology Building Construction Technology Drafting Technology E-Business	0 * 12 0 * 0 * * * * * 86 * 14 11 3 26 4 1	6 6 9 0 * 6 6 0 * * 49 * 11 7 4 16 0 12	3 2 13 0 * 16 12 4 * 30 * 13 12 1 16 5	10 4 8 14 14 19 14 5 1 0 30 * 7 5 2 0	0 0 7 8 8 20 14 6 5 2 29 1 14 11 3 0 0 8
0506180101 0506180101 0615040201 0507030503 0507030503 0615061304 0615061304 0615061304 0615040203 0507039903 0743010601 0610010208 0615010101 0615010101 0615010101 0506120101 0506120101 0744040103	Business Administration Veterinary Hospital Management CISCO Certified Network Associate Computer Programming Specialist Web Designer Computer-Aided Design & Drafting Computer-Aided Design & Drafting Engineering Technology Computer Support Computer / Web Programming Specialist Crime Scene Technology Digital Graphic Drafting and Architectural Design Technology Building Construction Technology Drafting Technology E-Business Fire Officer I Emergency Administration & Management Computer Related Crime Investigations	0 * 12 0 * 0 * * * * * 86 * 14 11 3 26 4 1 *	6 6 9 0 * 6 6 6 0 * * 49 * 11 7 4 16 0 12 *	3 2 13 0 * 16 12 4 * * 30 * 13 12 1 16 5 12 *	10 4 8 14 14 19 14 5 1 0 30 * 7 5 2 0 0 9 4	0 0 7 8 8 20 14 6 5 2 29 1 14 11 3 0 0 8 3
0506180101 0506180101 0615040201 0507030503 0507030503 0615061304 0615061304 0615040203 0507039903 0743010601 0615010101 0615010101 0615010101 0506120101 0506120101 0744040103 0744040103	Business Administration Veterinary Hospital Management CISCO Certified Network Associate Computer Programming Specialist Web Designer Computer-Aided Design & Drafting Computer-Aided Design & Drafting Engineering Technology Computer Support Computer / Web Programming Specialist Crime Scene Technology Digital Graphic Drafting and Architectural Design Technology Building Construction Technology Drafting Technology E-Business Fire Officer I Emergency Administration & Management Computer Related Crime Investigations Emergency Administration & Management	0 * 12 0 * 0 * * * * 86 * 14 11 3 26 4 1 1	6 6 9 0 * 6 6 6 0 * * 4 9 * 11 7 4 16 0 0 12 * 3	3 2 13 0 * 16 12 4 * * 30 * 13 12 1 16 5 12 12	10 4 8 14 14 19 14 5 1 0 30 * 7 5 2 0 0 9 4 3	0 0 7 8 8 20 14 6 5 2 29 1 14 11 3 0 0 8 3 5
0506180101 0506180101 0615040201 0507030503 0507030503 0615061304 0615061304 0615040203 0507039903 0743010601 0615010101 0615010101 0506120101 0506120101 0744040103 0744040103 0744040103	Business Administration Veterinary Hospital Management CISCO Certified Network Associate Computer Programming Specialist Web Designer Computer-Aided Design & Drafting Computer-Aided Design & Drafting Engineering Technology Computer Support Computer / Web Programming Specialist Crime Scene Technology Digital Graphic Drafting and Architectural Design Technology Building Construction Technology Drafting Technology E-Business Fire Officer I Emergency Administration & Management Computer Related Crime Investigations Emergency Administration & Management Entrepreneurship	0 * 12 0 * 0 * * * * * 86 * 14 11 3 26 4 1 * 1	6 6 9 0 * 6 6 6 0 * * * 11 7 4 16 0 12 * *	3 2 13 0 * 16 12 4 * * 30 * 13 12 1 16 5 12 * 12 * 12 * 13 14 15 15 16 17 17 18 18 18 18 18 18 18 18 18 18 18 18 18	10 4 8 14 14 19 14 5 1 0 30 * 7 5 2 0 0 9 4 3 * * * * * * * * * * * * *	0 0 7 8 8 20 14 6 5 2 29 1 14 11 3 0 0 8 3 5 2
0506180101 0506180101 0615040201 0507030503 0507030503 0615061304 0615061304 0615040203 0507039903 0743010601 0615010101 0615010101 0506120101 0506120101 0744040103 0744040103 0744040103 0744040103	Business Administration Veterinary Hospital Management CISCO Certified Network Associate Computer Programming Specialist Web Designer Computer-Aided Design & Drafting Computer-Aided Design & Drafting Engineering Technology Computer Support Computer / Web Programming Specialist Crime Scene Technology Digital Graphic Drafting and Architectural Design Technology Building Construction Technology Drafting Technology E-Business Fire Officer I Emergency Administration & Management Computer Related Crime Investigations Emergency Administration & Management Entrepreneurship Fire Company Management	0 * 12 0 * 0 * * * * 86 * 14 11 3 26 4 1 1 * *	6 6 9 0 * 6 6 6 0 * * * 4 9 * 11 7 4 16 0 0 12 * * * * * * * * * * * * * * * * * *	3 2 13 0 * 16 12 4 * * 30 * 13 12 1 16 5 12 * 12 * 12 * 13 14 15 15 16 17 17 18 18 18 18 18 18 18 18 18 18 18 18 18	10 4 8 14 14 19 14 5 1 0 30 * 7 5 2 0 0 9 4 3 * 10 10 10 10 10 10 10 10 10 10	0 0 7 8 8 20 14 6 5 2 29 1 14 11 3 0 0 8 3 5 2
0506180101 0506180101 0615040201 0507030503 0507030503 0615061304 0615061304 0615040203 0507039903 0743010601 0615010101 0615010101 0506120101 0506120101 0744040103 0744040103 0744040103	Business Administration Veterinary Hospital Management CISCO Certified Network Associate Computer Programming Specialist Web Designer Computer-Aided Design & Drafting Computer-Aided Design & Drafting Engineering Technology Computer Support Computer / Web Programming Specialist Crime Scene Technology Digital Graphic Drafting and Architectural Design Technology Building Construction Technology Drafting Technology E-Business Fire Officer I Emergency Administration & Management Computer Related Crime Investigations Emergency Administration & Management Entrepreneurship	0 * 12 0 * 0 * * * * * 86 * 14 11 3 26 4 1 * 1	6 6 9 0 * 6 6 6 0 * * * 11 7 4 16 0 12 * *	3 2 13 0 * 16 12 4 * * 30 * 13 12 1 16 5 12 * 12 * 12 * 13 14 15 15 16 17 17 18 18 18 18 18 18 18 18 18 18 18 18 18	10 4 8 14 14 19 14 5 1 0 30 * 7 5 2 0 0 9 4 3 * * * * * * * * * * * * *	0 0 7 8 8 20 14 6 5 2 29 1 14 11 3 0 0 8 3 5 2
0506180101 0506180101 0615040201 0507030503 0507030503 0615061304 0615061304 0615061304 0615040203 0507039903 0743010601 0615010101 0615010101 0515010101 0506120101 0744040103	Business Administration Veterinary Hospital Management CISCO Certified Network Associate Computer Programming Specialist Web Designer Computer-Aided Design & Drafting Computer-Aided Design & Drafting Engineering Technology Computer Support Computer / Web Programming Specialist Crime Scene Technology Digital Graphic Drafting and Architectural Design Technology Building Construction Technology Drafting Technology E-Business Fire Officer I Emergency Administration & Management Computer Related Crime Investigations Emergency Administration & Management Entrepreneurship Fire Company Management Fire Inspector I Fire Inspector II Fire Inspector II Fire Investigator I	0 * 12 0 * 0 * * * 86 * 14 11 3 26 4 4 1 1 * * * * * * * * * * * * * * * *	6 6 9 0 * 6 6 6 0 * * 4 49 * 11 7 4 16 0 0 12 * * * * * * * * * * * * * * * * * *	3 2 13 0 * 16 12 4 * * 30 * 13 12 1 16 5 12 * * * * * * * * * * * * * * * * * *	10 4 8 14 14 19 14 5 1 0 30 * 7 5 2 0 0 9 4 3 * 10 5 2 0 0 0 0 0 0 0 0 0 0 0 0 0	0 0 7 8 8 20 14 6 5 2 29 1 14 11 3 0 0 8 3 5 2 14 14 14 14 14 14 14 14 14 14 14 14 14
0506180101 0506180101 0615040201 0507030503 0507030503 0615061304 0615061304 0615061304 0615040203 0507039903 0743010601 0615010101 0615010101 0615010101 0506120101 0744040103 0744040103 0744040103 0744040103 0744040103 0743020202 0743020202 0743020202	Business Administration Veterinary Hospital Management CISCO Certified Network Associate Computer Programming Specialist Web Designer Computer-Aided Design & Drafting Computer-Aided Design & Drafting Engineering Technology Computer Support Computer / Web Programming Specialist Crime Scene Technology Digital Graphic Drafting and Architectural Design Technology Building Construction Technology Drafting Technology E-Business Fire Officer I Emergency Administration & Management Computer Related Crime Investigations Emergency Administration & Management Entrepreneurship Fire Company Management Fire Inspector I Fire Inspector II Fire Inspector II Fire Investigator I Fire Officer I	0 * 12 0 * 0 * * * 86 * 14 11 3 26 4 1 * * 0 0 0 0 0 0 0 0 0 0 0 0 0 0 0 0 0	6 6 9 0 * 6 6 6 0 * * 4 49 * 11 7 4 16 0 0 12 * * * * * * * * * * * * * * * * * *	3 2 13 0 * 16 12 4 * * 30 * 13 12 1 16 5 12 * * * * * * * * * * * * * * * * * *	10 4 8 14 14 19 14 5 1 0 30 * 7 5 2 0 0 9 4 3 * 10 5 2 0 3 3 3 4 5 2 0 0 0 0 0 0 0 0 0 0 0 0 0	0 0 7 8 8 20 14 6 5 2 29 1 14 11 3 0 0 8 3 5 2 14 14 14 14 14 14 14 14 14 14 14 14 14
0506180101 0506180101 0615040201 0507030503 0507030503 0615061304 0615061304 0615061304 0615061304 0615040203 0507039903 0743010601 0615010101 0615010101 0515010101 0506120101 0744040103 0744040103 0744040103 0744040103 0744040103 0744040103 0744040103 0744040103 0744040103 0744040103 0744040103 0744020202 0743020202 0743020202 0743020202 0743020202	Business Administration Veterinary Hospital Management CISCO Certified Network Associate Computer Programming Specialist Web Designer Computer-Aided Design & Drafting Computer-Aided Design & Drafting Engineering Technology Computer Support Computer / Web Programming Specialist Crime Scene Technology Digital Graphic Drafting and Architectural Design Technology Building Construction Technology Drafting Technology E-Business Fire Officer I Emergency Administration & Management Computer Related Crime Investigations Emergency Administration & Management Entrepreneurship Fire Company Management Fire Inspector I Fire Inspector II Fire Inspector II Fire Officer I Fire Officer II	0 * 12 0 * 0 * * * 86 * 14 11 3 26 4 1 * * 0 0 0 0 0 0 0 0 0 0 0 0 0 0 0 0 0	6 6 9 0 * 6 6 6 0 * * * 11 7 4 16 0 0 12 * * * * * * * * * * * * * * * * * *	3 2 13 0 * 16 12 4 * 30 * 13 12 1 16 5 12 * * * * * * * * * * * * * * * * * *	10 4 8 14 14 19 14 5 1 0 30 * 7 5 2 0 0 9 4 3 * 10 5 2 0 3 3 3 3 4 5 6 7 7 8 9 9 9 9 9 9 9 9 9 9 9 9 9	0 0 7 8 8 20 14 6 5 2 29 1 14 11 3 0 0 8 3 5 2 14 14 14 14 14 14 14 14 14 14 14 14 14
0506180101 0506180101 0615040201 0507030503 0507030503 0615061304 0615061304 0615061304 0615061304 0615040203 0507039903 0743010601 0615010101 0615010101 0515010101 0506120101 0744040103 0744040103 0744040103 0744040103 0744040103 0744040103 0744040103 0744040103 0744040103 0744040103 0744040103 0744040103 0744040103 0744040103 0744040103 0744040103 0744020202 0743020202 0743020202 0743020202 0743020202 0743020202 0743020202 0743020202	Business Administration Veterinary Hospital Management CISCO Certified Network Associate Computer Programming Specialist Web Designer Computer-Aided Design & Drafting Computer-Aided Design & Drafting Engineering Technology Computer Support Computer / Web Programming Specialist Crime Scene Technology Digital Graphic Drafting and Architectural Design Technology Building Construction Technology Drafting Technology E-Business Fire Officer I Emergency Administration & Management Computer Related Crime Investigations Emergency Administration & Management Entrepreneurship Fire Company Management Fire Inspector I Fire Inspector II Fire Investigator I Fire Officer II Food and Beverage Management	0 * 12 0 * 0 * * * 86 * 14 11 3 26 4 1 * * 0 0 0 0 0 0 0 0 0 0 0 0 0 0 0 0 0	6 6 9 0 * 6 6 6 0 * * 4 49 * 11 7 4 16 0 0 12 * * * * * * * * * * * * * * * * * *	3 2 13 0 * 16 12 4 * * 30 * 13 12 1 16 5 12 * * * * * * * * * * * * * * * * * *	10 4 8 14 14 19 14 5 1 0 30 * 7 5 2 0 0 9 4 3 * 10 5 2 0 3 10 10 10 10 10 10 10 10 10 10	0 0 7 8 8 20 14 6 5 2 29 1 14 11 3 0 0 8 3 5 2 14 14 14 4 4 2 3 3 3 2 2 2
0506180101 0506180101 0615040201 0507030503 0507030503 0615061304 0615061304 0615061304 0615061304 0615040203 0507039903 0743010601 0615010101 0615010101 0615010101 0506120101 0744040103 0744040103 0744040103 0744040103 0744040103 0744040103 0743020202 0743020202 0743020202 0743020202 0743020202 0743020202 0743020202 0743020202 0743020202 0743020202 0743020202 0743020202	Business Administration Veterinary Hospital Management CISCO Certified Network Associate Computer Programming Specialist Web Designer Computer-Aided Design & Drafting Computer-Aided Design & Drafting Engineering Technology Computer Support Computer / Web Programming Specialist Crime Scene Technology Digital Graphic Drafting and Architectural Design Technology Building Construction Technology Drafting Technology E-Business Fire Officer I Emergency Administration & Management Computer Related Crime Investigations Emergency Administration & Management Entrepreneurship Fire Company Management Fire Inspector I Fire Inspector II Fire Investigator I Fire Officer I Food and Beverage Management Graphics Design Production	0 * 12 0 * 0 * * * 86 * 14 11 3 26 4 4 1 * * 0 0 0 0 0 0 0 0 0 0 0 0 0 0 0 0 0	6 6 9 0 * 6 6 6 0 * * 4 49 * 11 7 4 16 0 0 12 * * * * * * * * * * * * * * * * * *	3 2 13 0 * 16 12 4 * * 30 * 13 12 1 16 5 12 * * * * * * * * * * * * * * * * * *	10 4 8 14 14 19 14 5 1 0 30 * 7 5 2 0 0 9 4 3 * 10 5 2 0 3 10 10 10 10 10 10 10 10 10 10	0 0 7 8 8 20 14 6 5 2 29 1 14 11 3 0 0 8 3 5 2 14 4 14 4 4 2 3 3 3 3 2 14 4 4 4 4 4 4 2 1 4 4 4 4 4 4 4 4 4
0506180101 0506180101 0615040201 0507030503 0507030503 0615061304 0615061304 0615061304 0615061304 0615040203 0507039903 0743010601 0615010101 0615010101 0506120101 0506120101 0744040103 0744040103 0744040103 0744040103 0744040103 0743020202	Business Administration Veterinary Hospital Management CISCO Certified Network Associate Computer Programming Specialist Web Designer Computer-Aided Design & Drafting Computer-Aided Design & Drafting Engineering Technology Computer Support Computer / Web Programming Specialist Crime Scene Technology Digital Graphic Drafting and Architectural Design Technology Building Construction Technology Drafting Technology E-Business Fire Officer I Emergency Administration & Management Computer Related Crime Investigations Emergency Administration & Management Entrepreneurship Fire Company Management Fire Inspector I Fire Inspector II Fire Investigator I Fire Officer I Fire Officer II Food and Beverage Management Graphics Design Production Healthcare Informatics	0 * 12 0 * 0 * * * * * * * * * * 14 11 3 26 4 4 1 1 * * * * * * * * * * * * * * * *	6 6 9 0 * 6 6 6 0 * * * 4 49 * * 11 7 4 16 0 0 12 * * * * * * * * * * * * * * * * * *	3 2 13 0 * 16 12 4 * * 30 * 13 12 1 16 5 12 * * * 0 0 0 0 0 0 0 0 0 0 0 0 0 0 0 0	10 4 8 14 14 19 14 5 1 0 30 * 7 5 2 0 0 9 4 3 * 10 5 2 0 3 10 10 10 10 10 10 10 10 10 10	0 0 7 8 8 20 14 6 5 2 29 1 14 11 3 0 0 8 3 5 2 14 4 4 2 3 3 3 2 14 4 4 4 2 14 4 4 4 4 4 4 4 4 4 4 4 4
0506180101 0506180101 0615040201 0507030503 0507030503 0615061304 0615061304 0615061304 0615061304 0615040203 0507039903 0743010601 0615010101 0615010101 0615010101 0506120101 0744040103 0744040103 0744040103 0743020202	Business Administration Veterinary Hospital Management CISCO Certified Network Associate Computer Programming Specialist Web Designer Computer-Aided Design & Drafting Computer-Aided Design & Drafting Engineering Technology Computer Support Computer / Web Programming Specialist Crime Scene Technology Digital Graphic Drafting and Architectural Design Technology Building Construction Technology Drafting Technology E-Business Fire Officer I Emergency Administration & Management Computer Related Crime Investigations Emergency Administration & Management Entrepreneurship Fire Company Management Fire Inspector I Fire Inspector II Fire Inspector II Fire Officer I Food and Beverage Management Graphics Design Production Healthcare Informatics Homeland Security	0 * 12 0 0 * 0 0 0 0 0 0 0 0 0 0 0 0 0 0 0 0	6 6 9 0 * 6 6 6 0 * * * 4 49 * * * * * * * * * * * * * *	3 2 13 0 * 16 12 4 * * 30 * 13 12 1 16 5 12 * * * * 0 0 0 0 0 0 0 0 0 0 0 0 0 0 0	10 4 8 14 14 19 14 5 1 0 30 * 7 5 2 0 0 9 4 3 * 10 5 2 0 3 0 10 10 10 10 10 10 10 10 10	0 0 7 8 8 20 14 6 5 2 29 1 14 11 3 0 0 8 3 5 2 14 4 4 2 3 3 3 2 14 4 4 4 2 0 0 0 0 0 0 0 0 0 0 0 0 0 0 0
0506180101 0506180101 0615040201 0507030503 0507030503 0615061304 0615061304 0615061304 0615061304 0615040203 0507039903 0743010601 0615010101 0615010101 0506120101 0744040103 0744040103 0744040103 0743020202	Business Administration Veterinary Hospital Management CISCO Certified Network Associate Computer Programming Specialist Web Designer Computer-Aided Design & Drafting Computer-Aided Design & Drafting Engineering Technology Computer Support Computer / Web Programming Specialist Crime Scene Technology Digital Graphic Drafting and Architectural Design Technology Building Construction Technology Drafting Technology E-Business Fire Officer I Emergency Administration & Management Computer Related Crime Investigations Emergency Administration & Management Entrepreneurship Fire Company Management Fire Inspector I Fire Inspector II Fire Infector II Fire Officer I Food and Beverage Management Graphics Design Production Healthcare Informatics Homeland Security Information Technology (IT) Security	0 * 12 0 0 * 0 0 0 0 0 0 0 0 0 0 0 0 0 0 0 0	6 6 9 0 * 6 6 6 0 0 * * * 4 11 7 4 16 0 0 12 * * * * * * * * * * * * * * * * * *	3 2 13 0 * 16 12 4 * * 30 * 13 12 1 16 5 12 * * * 0 0 0 0 0 0 0 0 0 0 0 0 0 0 0 0	10 4 8 14 14 19 14 5 1 0 30 * 7 5 2 0 0 9 4 3 * 10 5 2 0 3 0 10 10 10 10 10 10 10 10 10	0 0 7 8 8 20 14 6 5 2 29 1 14 11 3 0 0 8 3 5 2 14 4 4 2 3 3 3 2 0 14 4 4 2 0 0 0 0 0 0 0 0 0 0 0 0 0 0 0 0
0506180101 0506180101 0615040201 0507030503 0507030503 0615061304 0615061304 0615061304 0615061304 0615040203 0507039903 0743010601 0615010101 0615010101 0506120101 0744040103 0744040103 0744040103 0743020202	Business Administration Veterinary Hospital Management CISCO Certified Network Associate Computer Programming Specialist Web Designer Computer-Aided Design & Drafting Computer-Aided Design & Drafting Engineering Technology Computer Support Computer / Web Programming Specialist Crime Scene Technology Digital Graphic Drafting and Architectural Design Technology Building Construction Technology Drafting Technology E-Business Fire Officer I Emergency Administration & Management Computer Related Crime Investigations Emergency Administration & Management Entrepreneurship Fire Company Management Fire Inspector I Fire Inspector II Fire Inspector II Fire Officer I Food and Beverage Management Graphics Design Production Healthcare Informatics Homeland Security	0 * 12 0 0 * 0 0 0 0 0 0 0 0 0 0 0 0 0 0 0 0	6 6 9 0 * 6 6 6 0 * * * 4 49 * * * * * * * * * * * * * *	3 2 13 0 * 16 12 4 * * 30 * 13 12 1 16 5 12 * * * * 0 0 0 0 0 0 0 0 0 0 0 0 0 0 0	10 4 8 14 14 19 14 5 1 0 30 * 7 5 2 0 0 9 4 3 * 10 5 2 0 3 0 10 10 10 10 10 10 10 10 10	0 0 7 8 8 20 14 6 5 2 29 1 14 11 3 0 0 8 3 5 2 14 4 4 2 3 3 3 2 14 4 4 4 2 0 0 0 0 0 0 0 0 0 0 0 0 0 0 0

#### **TABLE 31 Continued**

	TABLE 31 Continued					
Florida						
CIP Code	TECHNICAL CERTIFICATES (PSVC)	2006-07	2007-08	2008-09	2009-10	2010-11
0615070203	Lean-Six Sigma Green Belt	23	26	33	28	30
0507030406	Linux System Administrator	*	*	*	0	4
0317050607	Medical Coder	15	21	9	28	23
0615030310	Medical Quality Systems	*	*	8	8	6
0507030403	Microsoft Certified IT Professional: Server Administrator	*	*	*	*	7
0610010211	Multimedia Instructional Technology	11	13	10	0	0
0610010211	Fire Inspector I	11	13	8	0	0
0317020600	Paramedic	18	19	26	18	14
0206079902	Rooms Division Management	6	3	2	1	2
0615070202	Six Sigma Black Belt	23	33	34	22	26
0506040104	Veterinary Management	*	*	0	0	1
	Total Inactive Technical Certificate Programs	83	45	44	22	29
	TOTAL TECHNICAL CERTIFICATES	365	314	333	400	327
	APPLIED TECHNOLOGY DIPLOMA (ATD)	2006-07	2007-08	2008-09	2009-10	2010-11
0317020503	Emergency Medical Technician	98	102	90	87	86
0317040501	Maternal & Child Health	0	1	11	0	0
0317040501	Youth Development Professional	0	1	2	0	0
	Total Inactive Applied Technology Diplomas	10	6	0	5	10
	TOTAL APPLIED TECHNOLOGY DIPLOMAS	118	117	113	92	96
	VOCATIONAL CERTIFICATES (PSAV)	2006-07	2007-08	2008-09	2009-10	2010-11
0743010200	Basic Corrections	80	49	31	0	0
0742020200						
0743020300	Basic Fire Fighting I	0	0	0	55	38
0743020300	Basic Fire Fighting I Basic Fire Fighting II	0 71	0 44	0 36	55 21	38 42
		-	-			

Department of Institutional Research and Effectiveness Source: Student Database (AA-1A) Revised: 9/26/11

<sup>\*</sup>Program did not exist.
\*\*Program deletion occurred. Enrollment now shown with other Inactive Technical Degree or Certificate Programs for next five years.

# TABLE 32 ANNUAL NON-CREDIT HEADCOUNT ENROLLMENT UNDUPLICATED WITHIN NON-CREDIT COURSE CATEGORY

	<u>2006-07</u>	<u>2007-08</u>	<u>2008-09</u>	<u>2009-10</u>	<u>2010-11</u>
CONTINUING WORKFORCE	16613	17164	16681	14663	14883
	64.4%	68.1%	69.1%	75.9%	79.3%
POSTSECONDARY ADULT	237	154	154	287	367
VOCATIONAL	0.9%	0.6%	0.6%	1.5%	2.0%
RECREATIONAL AND LEISURE	8947	7897	7306	4362	3511
	34.7%	31.3%	30.3%	22.6%	18.7%
TOTAL NON-CREDIT	25797	25215	24141	19312	18761

Note: The numbers are unduplicated within the non-credit course categories: continuing workforce education, life-long learning and recreational and leisure.

Department of Institutional Research and Effectiveness Source: Student Database (AA-1C & EA-3 Reports) Revised 7/25/11

# Section V: Outcomes/Indicators



St. Petersburg College students consistently demonstrate high performance on certification examinations in advanced levels of education, and in employment.

#### **TABLE 33** COLLEGEWIDE ROOM AND SPACE UTILIZATION

COLLEGE WIDE ROOM AND SPACE UTILIZATION										
			LIZATION*				LIZATION <sup>*</sup>			
	Classi		Labora		Classr			Laboratories		
2000.00	Number of	Percent of	Number of	Percent of	Student	Percent of	Student	Percent of		
2008-09 Fall Collegewide Total	155	71 000/	211	71 440/	5 403	01 440/	4 112	100 440/		
	155 6	<b>71.00%</b> 9.17%	<b>211</b> 27	71.44%	<b>5,492</b> 222	<b>91.44%</b> 4.37%	<b>4,112</b> 344	<b>100.44%</b> 48.16%		
EpiCenter	37	9.17%		30.86% 91.76%	1197	4.37%	816	48.16% 97.89%		
Clearwater St. Petersburg/Gibbs	62	94.33% 71.94%		56.22%	2176	92.83%	1035	97.89% 66.66%		
Seminole	21	44.40%		102.62%	773	49.05%	352	117.71%		
Tarpon Springs	11	110.68%		91.67%	439	154.71%	854	118.48%		
Health Education	4	33.75%		68.65%	159	30.50%	383	144.60%		
Allstate	0	0.00%		79.80%	0	0.00%	249	186.43%		
Downtown	14	50.54%		29.17%	526	59.23%	79	39.87%		
Spring Collegewide Total	146	63.78%	220	69.70%	5,160	82.35%	4,447	92.84%		
EpiCenter	6	8.33%		23.83%	222	9.35%	344	34.54%		
Clearwater	23 66	81.20% 63.67%		91.36%	709 2293	117.53% 84.22%	1084 1102	99.39% 66.69%		
St. Petersburg/Gibbs Seminole	21	42.62%		58.55% 93.57%	773	43.20%	352	102.27%		
Tarpon Springs	11	113.64%		86.76%	439	153.53%	854	102.27%		
Health Education	4	51.25%		79.69%	159	49.55%	383	160.42%		
Allstate	0	0.00%		53.73%	0	0.00%	249	106.93%		
Downtown	15	56.17%		20.00%	565	66.82%	79	31.33%		
2009-10	13	30.1770	7	20.0070	303	00.0270	1)	31.3370		
Fall Collegewide Total	141	79.17%	212	75.11%	5,298	99.23%	4,503	97.52%		
EpiCenter	5	6.50%		31.83%	197	4.86%	306	38.24%		
Clearwater	28	99.82%		100.08%	1162	112.78%	1199	96.63%		
St. Petersburg/Gibbs	60	76.79%	44	59.24%	2109	99.83%	1043	67.25%		
Seminole	21	55.83%	14	97.14%	773	67.99%	352	124.55%		
Tarpon Springs	11	121.59%	36	90.65%	439	173.31%	854	116.54%		
Health Education	4	38.75%		71.46%	159	31.63%	383	159.37%		
Allstate	0	0.00%	17	68.63%	0	0.00%	249	126.09%		
Downtown	12	88.54%	5	40.00%	459	107.86%	117	48.15%		
Spring Collegewide Total	147	74.71%	206	78.92%	5,526	92.66%	4,377	102.42%		
EpiCenter	5	10.00%		36.17%	197	8.33%	306	42.66%		
Clearwater	28	96.70%		98.64%	1162	106.17%	1199	96.16%		
St. Petersburg/Gibbs	60	73.25%	44	65.98%	2109	94.30%	1043	81.95%		
Seminole	21	53.93%	14	96.19%	773	63.82%	352	122.40%		
Tarpon Springs	17	89.85%		96.56%	667	119.01%	728	117.73%		
Health Education	4	43.75%		79.79%	159	56.81%	383	164.88%		
Allstate	0	0.00%		74.71%	0	0.00%	249	145.03%		
Downtown	12	82.92%	5	44.67%	459	109.78%	117	54.77%		
2010-11	1.45	00.050/	200	07 1007	5.517	100 530/	4 422	112.000/		
Fall Collegewide Total EpiCenter	<b>147</b> 5	<b>80.05%</b> 11.00%	<b>209</b> 20	<b>86.19%</b> 36.33%	<b>5,516</b> 197	<b>100.52%</b> 8.67%	<b>4,433</b> 306	<b>113.06%</b> 39.49%		
Clearwater	28	107.68%		104.37%	1162	119.02%	1231	102.61%		
St. Petersburg/Gibbs	59	74.62%		76.21%	2071	98.78%	1043	93.27%		
Seminole	20	55.75%		110.22%	729	71.33%	369	147.88%		
Tarpon Springs	17	99.85%		101.33%	667	129.59%	728	123.94%		
Health Education	4	49.38%		83.33%	159	44.16%	383	175.13%		
Allstate	0	0.00%		92.75%	0	0.00%	249	176.27%		
Downtown	14	91.79%		50.00%	531	121.34%	124	78.80%		
<b>Spring Collegewide Total</b>	155	78.63%	208	84.26%	5,859	90.75%	4,473	100.92%		
EpiCenter	5	11.00%		40.00%	197	9.31%	306	44.65%		
Clearwater	28	105.09%		99.49%	1162	109.40%	1267	92.25%		
St. Petersburg/Gibbs	59	74.62%		76.36%	2071	94.83%	1043	88.28%		
Seminole	20	61.00%		116.67%	729	71.26%	369	142.22%		
Tarpon Springs	25	81.90%		85.71%	1010	84.54%	732	85.91%		
Health Education	4	51.25%		99.06%	159	50.63%	383	181.33%		
Allstate	0	0.00%		64.31%	521	0.00%	249	135.51%		
Downtown	14	93.93%	6	62.78%	531	114.87%	124	82.59%		

<sup>\*</sup>Utilization ratios are calculated for rooms coded as 110 (general purpose classrooms), 120 (computer classroom), and laboratories coded 210 (non-vocational and vocational) in the Facilities Data Base. Room utilization is defined as weekly hours of room use; the standards are 40 hrs/week for classrooms and 30 hrs/week for laboratories. Space utilization is defined as weekly hours per student station; the standards are room occupancy rate equal to .60 and laboratory occupancy rate equal to .80.

Department of Institutional Research and Effectiveness Source: Integrated Database Revised: 10/28/11

TABLE 34 LOWER DIVISION STUDENTS TRANSFERRING TO FLORIDA UNIVERSITIES

e G													
FALL 07	SPC	SUS	UF	<b>FSU</b>	<b>FAMU</b>	USF	FAU	UWF	UCF	FIU	UNF	<b>FGCU</b>	NCF
	No Degree	137	2	5	0	101	2	1	22	0	1	2	1
		21.7%	4.4%	16.1%	100.0%	21.9%	50.0%	0.0%	36.1%	0.0%	14.3%	28.6%	100.0%
	A. A. Degree	478	43	26	0	353	2	3	34	6	6	5	0
		75.9%	95.6%	83.9%	100.0%	76.4%	50.0%	0.0%	55.7%	<b>75.0%</b>	85.7%	71.4%	100.0%
	A. S. Degree	15	0	0	0	8	0	0	5	2	0	0	0
		2.4%	0.0%	0.0%	100.0%	1.7%	0.0%	0.0%	8.2%	<b>25.0%</b>	0.0%	0.0%	100.0%
	Total	630	45	31	0	462	4	4	61	8	7	7	1
	Statewide C.C.												
	No Degree	3594	120	180	106	630	581	232	865	244	496	134	6
	-	23.1%	8.1%	12.5%	57.6%	22.5%	33.8%	26.9%	20.3%	18.0%	50.7%	29.0%	50.0%
	A. A. Degree	11536	1357	1245	78	2063	1036	599	3273	1098	468	313	6
	C	74.2%	91.9%	86.5%	42.4%	73.6%	60.2%	69.4%	76.9%	80.9%	47.9%	67.7%	50.0%
	A. S. Degree	424	0	15	0	111	103	32	119	15	14	15	0
	•	2.7%	0.0%	1.0%	0.0%	4.0%	6.0%	3.7%	2.8%	1.1%	1.4%	3.2%	0.0%
53	Total	15554	1477	1440	184	2804	1720	863	4257	1357	978	462	12
FALL 08	SPC	SUS	UF	FSU	FAMU	USF	FAU	UWF	UCF	FIU	UNF	FGCU	NCF
FALL	No Degree	100	3	2	0	67	2	6	13	4	0	1	2
	No Degree	15.0%	7.9%	8.0%	100.0%	13.5%	50.0%	0.0%	21.0%	40.0%	0.0%	9.1%	100.0%
	A. A. Degree	546	35	23	0	410	2	6	49	6	5	10	0
	11.11.208.00	82.1%	92.1%	92.0%	100.0%	82.7%	50.0%	0.0%	79.0%	60.0%	100.0%	90.9%	100.0%
	A. S. Degree	19	0	0	0	19	0	0	0	0	0	0	0
		2.9%	0.0%	0.0%	100.0%	3.8%	0.0%	0.0%	0.0%	0.0%	0.0%	0.0%	100.0%
	Total	665	38	25	0	496	4	12	62	10	5	11	2
	Statewide C.C.												
	No Degree	3538	128	100	145	369	790	209	718	689	226	161	3
		21.6%	11.8%	7.3%	60.4%	13.4%	44.0%	25.5%	15.5%	27.3%	32.9%	34.9%	42.9%
	A. A. Degree	12395	955	1264	95	2267	907	583	3786	1791	457	286	4
	2	75.6%	88.1%	92.5%	39.6%	82.2%	50.5%	71.1%	81.5%	70.8%	66.5%	62.0%	57.1%
	A. S. Degree	459	1	2	0	121	100	28	141	48	4	14	0
-	Č	2.8%	0.1%	0.1%	0.0%	4.4%	5.6%	3.4%	3.0%	1.9%	0.6%	3.0%	0.0%
Fact Bo	Total	16392	1084	1366	240	2757	1797	820	4645	2528	687	461	7

#### **TABLE 34 CONTINUED**

FALI	L 09 SPC	SUS	UF	FSU	FAMU	USF	FAU	UWF	UCF	FIU	UNF	FGCU	NCF
ATP	No Degree	211	4	10	2	157	2	2	19	9	3	3	0
		27.8%	10.8%	21.7%	100.0%	28.0%	40.0%	66.7%	27.5%	45.0%	50.0%	37.5%	0.0%
	A. A. Degree	536	33	36	0	391	3	1	50	10	3	5	4
		70.5%	89.2%	78.3%	0.0%	69.8%	60.0%	33.3%	72.5%	50.0%	50.0%	62.5%	100.0%
	A. S. Degree	13	0	0	0	12	0	0	0	1	0	0	0
		1.7%	0.0%	0.0%	0.0%	2.1%	0.0%	0.0%	0.0%	5.0%	0.0%	0.0%	0.0%
	Total	760	37	46	2	560	5	3	69	20	6	8	4
	Statewide C.C.												
	No Degree	4639	88	177	238	842	812	222	763	924	430	140	3
		23.5%	7.4%	9.6%	67.6%	27.2%	43.3%	24.4%	14.1%	27.2%	35.1%	28.7%	20.0%
	A. A. Degree	14567	1103	1658	114	2100	960	655	4470	2384	776	335	12
	_	73.6%	92.6%	90.1%	32.4%	68.0%	51.2%	72.1%	82.7%	70.3%	63.3%	68.6%	80.0%
	A. S. Degree	576	0	5	0	148	103	32	170	85	20	13	0
		2.9%	0.0%	0.3%	0.0%	4.8%	5.5%	3.5%	3.1%	2.5%	1.6%	2.7%	0.0%
	Total	19782	1191	1840	352	3090	1875	909	5403	3393	1226	488	15
5													
FALI	L 10 SPC	SUS	UF	FSU	<b>FAMU</b>	USF	FAU	UWF	UCF	FIU	UNF	<b>FGCU</b>	NCF
	No Degree	158	1	4	3	108	3	3	18	3	3	12	0
		22.8%	2.9%	7.5%	42.9%	23.8%	33.3%	75.0%	18.8%	50.0%	42.9%	57.1%	0.0%
	A. A. Degree	521	34	49	4	333	6	1	78	3	4	8	1
		75.3%	97.1%	92.5%	57.1%	73.5%	66.7%	25.0%	81.3%	50.0%	57.1%	38.1%	100.0%
	A. S. Degree	13	0	0	0	12	0	0	0	0	0	1	0
		1.9%	0.0%	0.0%	0.0%	2.6%	0.0%	0.0%	0.0%	0.0%	0.0%	4.8%	0.0%
	Total	692	35	53	7	453	9	4	96	6	7	21	1
	Statewide C.C.												
	No Degree	4139	103	152	142	654	630	194	990	811	298	162	3
		20.5%	8.5%	8.5%	43.8%	22.3%	32.3%	22.9%	16.4%	23.9%	26.8%	28.3%	14.3%
	A. A. Degree	15502	1107	1629	182	2135	1237	619	4865	2520	807	383	18
				01.00/	56.30/	72.70/	63.5%	73.0%	80.8%	<b>74.2%</b>	72.6%	67.0%	85.7%
	•	76.9%	91.5%	91.2%	56.2%	<b>72.7%</b>	03.570	75.0 /0	00.070	74.4 /0	12.0 /0	07.0%	05.7 /0
	A. S. Degree	530	<b>91.5%</b> 0	6	<b>56.2%</b> 0	147	81	35	164	63	7	27	0
	A. S. Degree												

Department of Institutional Research and Effectiveness Source: State University System of Florida Revised 7/5/11

### TABLE 35 COLLEGEWIDE FIRST-TIME-TESTED STUDENT CLAST PASSING RATES

Oct 2001 - Jun 2009

		ESS	ESSAY ENGLISH LANG.		READING		<b>MATHEMATICS</b>		ALL SUBTESTS		
				Number							
<b>Test Date</b>		<b>Tested</b>	<b>Passing</b>	<b>Tested</b>	<b>Passing</b>	<b>Tested</b>	<b>Passing</b>	<b>Tested</b>	<b>Passing</b>	<b>Tested</b>	<b>Passing</b>
Oct. 2001	SPC	120	80	119	63	119	58	145	46	93	38
	Statewide CC	1922	84	1812	66	1808	55	2022	46	1325	33
	Statewide All	3732	84	3542	69	3543	57	4361	47	2724	37
Feb. 2002	SPC	150	83	147	59	148	77	171	53	117	44
1 00. 2002	Statewide CC	2384	84	2246	61	2211	72	2339	51	1579	41
	Statewide All	4374	85	4164	65	4126	75	5052	51	3129	44
	State Wide 7111	1371	0.5	1101	0.5	1120	75	3032	<i>3</i> 1	312)	• • •
June 2002	SPC	139	93	138	61	138	75	159	57	117	46
	Statewide CC	1865	85	1709	59	1690	69	1772	47	1216	35
	Statewide All	3127	86	2908	63	2897	72	3467	45	2203	39
Oct. 2002	SPC	157	83	155	61	155	70	170	51	120	38
	Statewide CC	1880	79	1724	51	1711	55	1807	41	1189	30
	Statewide All	3466	81	3218	56	3217	57	3821	42	2404	32
Feb. 2003	SPC	175	83	171	67	172	78	167	49	134	36
1 00. 2003	Statewide CC	2254	84	2441	61	2096	69	2130	44	1509	35
	Statewide All	4082	86	3815	64	3788	72	4505	45	2885	40
		.002		2010	0.	2,00	, _			2000	
June 2003	SPC	145	87	143	76	142	70	154	53	119	45
	Statewide CC	1963	81	1742	67	1728	56	1765	42	1199	31
	Statewide All	1239	86	1107	74	1101	66	1619	41	863	43
Oct. 2003	SPC	142	85	139	63	140	69	161	43	113	24
	Statewide CC	1992	83	1757	63	1739	66	1780	46	1239	34
	Statewide All	3667	85	3273	64	3255	68	3831	47	2480	39
Feb. 2004	SPC	144	90	143	67	143	80	154	54	116	41
reb. 2004	Statewide CC	2338	90 86	2028	62	1997	72	2053	54 51	1441	39
	Statewide CC Statewide All	4346	87	3886	65	3855	72 74	4673	49	2917	45
	Statewide All	4340	87	3000	03	3633	/4	4073	49	2917	43
June 2004	SPC	135	86	135	63	135	78	131	53	109	41
	Statewide CC	1796	83	1528	61	1505	69	1517	46	1084	36
	Statewide All	2924	85	2525	65	2493	72	3016	44	1880	40
Oct. 2004	SPC	65	88	65	58	65	69	79	37	36	22
	Statewide CC	1575	83	1361	49	1327	53	1332	39	861	26
	Statewide All	2581	84	2303	53	2275	55	2638	41	1611	31
Feb. 2005	SPC	69	74	68	60	68	68	71	41	29	28
100. 2003	Statewide CC	1397	77	1203	57	1183	60	1279	35	674	28
	Statewide All	2361	78	2065	59	2041	61	2804	33	1253	29
	~ WWW 1114W 1 111	2501	, 0	2003	٠	20.1	<b>.</b> .	2001	22	1200	
June 2005	SPC	172	78	171	58	171	69	200	41	81	26
	Statewide CC	3895	79	3359	52	3286	59	3492	39	1947	28
	Statewide All	6381	80	5603	55	5523	60	7247	37	3547	31

Continued on Next Page

**Table 35 Continued** 

		ESSAY ENGLISH LANG.		READING		<b>MATHEMATICS</b>		ALL SUBTESTS			
				Number				Number	Percent	Number	Percent
<b>Test Date</b>		<b>Tested</b>	<b>Passing</b>	<b>Tested</b>	<b>Passing</b>	<b>Tested</b>	<b>Passing</b>	<b>Tested</b>	<b>Passing</b>	<b>Tested</b>	<b>Passing</b>
Oct. 2005	SPC	51	75	50	48	50	64	51	47	16	31
	Statewide CC	932	81	793	54	785	61	910	37	420	30
	Statewide All	573	81	456	56	466	65	716	32	274	32
Feb. 2006	SPC	52	77	53	53	55	64	59	41	20	30
	Statewide CC	1103	77	902	51	885	56	1083	37	457	24
	Statewide All	643	77	548	52	541	58	1010	33	310	26
June 2006	SPC	44	73	41	61	40	50	61	41	23	17
June 2000	Statewide CC	736	69	591	56	567	47	637	38	267	21
	Statewide All	515	69	426	60	422	47	744	27	210	29
	State wide 1111	313	0)	120	00	122	.,	,	27	210	2)
Oct. 2006	SPC	16	44	31	32	22	55	38	16	2	50
	Statewide CC	221	58	229	35	212	52	299	20	17	6
	Statewide All	273	51	238	21	193	44	516	14	40	3
Feb. 2007	SPC	49	80	49	43	49	49	58	29	19	26
	Statewide CC	890	72	737	40	718	42	851	30	318	19
	Statewide All	642	73	523	42	523	43	982	27	274	18
June 2007	SPC	51	84	81	57	51	67	52	27	23	13
	Statewide CC	800	75	628	52	610	58	649	33	266	21
	Statewide All	384	73	301	50	294	55	577	24	138	17
Oct. 2007	SPC	17	53	25	32	17	29	26	27	2	0
Oct. 2007	Statewide CC	329	57	243	23	200	40	324	31	18	6
	Statewide All	292	54	212	22	143	33	441	18	24	4
	State Wide 1111	2,2	J 1	212	22	1.5	33		10	2.	•
Feb. 2008	SPC	51	78	51	45	51	67	46	50	12	17
	Statewide CC	899	77	757	47	734	61	777	37	282	26
	Statewide All	543	79	522	49	517	61	978	27	250	13
June 2008	SPC	17	53	28	14	13	31	25	4	3	0
	Statewide CC	326	57	291	35	190	52	287	28	25	4
	Statewide All	228	59	213	26	158	44	416	13	19	0
Oct. 2008	SPC	14	36	27	11	19	47	28	25	4	0
	Statewide CC	203	48	245	31	169	53	259	25	16	0
	Statewide All	151	48	179	23	138	46	362	15	21	5
Feb. 2009	SPC	8	88	18	39	12	42	23	22	1	0
100. 2003	Statewide CC	223	61	256	42	187	42	297	31	22	5
	Statewide CC Statewide All	209	58	240	33	167	35	468	17	37	0
Inc 2000	CDC	40	0.0	A 1	<i>C</i> 1	20	(2)	42	22	1.5	7
June 2009	SPC	42	88	41	61	39	62 5.6	43	23	15	7
	Statewide CC	1004	76	747	47 51	739	56 52	819	30	257	18
	Statewide All	341	80	245	51	246	52	440	26	95	18

CC = Community Colleges

Department of Institutional Research and Effectiveness Source: Testing Office Revised: 10/26/09

#### TABLE 36 FIRST-TIME-IN-COLLEGE STUDENT ENTRY LEVEL TESTS PASSING/FAILING RATES\*

			Prepar	ollege ratory Required	Prepai	lege ratory Required
	Entry <u>Level Test</u>	Number <u>Tested</u>	<u>Number</u>	<u>Percent</u>	<u>Number</u>	<u>Percent</u>
1999-00	Reading	3777	2316	61.3	1461	38.7
	Writing	3779	2583	68.4	1196	31.6
	Mathematics	3808	1117	29.3	2691	70.7
2000-01	Reading	3825	2386	62.4	1439	37.6
	Writing	3827	2627	68.6	1200	31.4
	Mathematics	3831	1226	32.0	2605	68.0
2001-02	Reading	4060	2543	62.6	1517	37.4
	Writing	4052	2837	70.0	1215	30.0
	Mathematics	4046	1300	32.1	2746	67.9
2002-03	Reading	3717	2009	54.0	1708	46.0
	Writing	3725	2399	64.4	1326	35.6
	Mathematics	3316	593	17.9	2723	82.1
2003-04	Reading	5035	3121	62.0	1914	38.0
	Writing	4969	3608	72.6	1361	27.4
	Mathematics	5020	1629	32.5	3391	67.5
2004-05	Reading	4879	2840	58.2	2039	41.8
	Writing	4829	3466	71.8	1363	28.2
	Mathematics	4994	1694	33.9	3300	66.1
2005-06	Reading	4773	2619	54.8	2154	45.1
	Writing	4675	3245	69.4	1430	30.5
	Mathematics	4848	1559	32.1	3289	67.8
2006-07	Reading	4408	2570	58.3	1838	41.6
	Writing	4101	2741	68.3	1360	31.6
	Mathematics	4411	1521	34.4	2890	65.5
2007-08	Reading	4265	2581	60.5	1684	39.4
	Writing	4217	2754	65.3	1463	34.6
	Mathematics	4263	1526	35.7	2737	64.2
2008-09	Reading	3537	2263	64.0	1274	36.0
	Writing	3502	2356	67.2	1146	32.7
	Mathematics	3529	1340	37.9	2189	62.0
2009-10	Reading	4561	2997	65.7	1564	34.3
	Writing	4370	2952	67.6	1418	32.4
	Mathematics	4575	1589	34.7	2986	65.3
2010-11	Reading	5224	3230	61.8	1994	38.2
	Writing	5126	3231	63.0	1895	37.0
	Mathematics	5197	1586	30.5	3611	69.5

<sup>\*</sup>Based on State established scores

Department of Institutional Research and Effectiveness Source: Entry Level Test Report

Revised: 7/5/11

## TABLE 37 NATIONAL AND STATE LICENSURE EXAMINATION PASSING RATES

2006-07 through 2010-11

	<u>2006-07</u>	<u>2007-08</u>	2008-09	2009-10	<u>2010-11</u>
<u>Programs</u>					
Corrections					
State Exam	*	97.0	*	100.0	64.7
Dental Hygiene					
National Exam	100.0	100.0	100.0	100.0	100.0
State Exam Written	100.0	100.0	100.0	96.7	100.0
State Exam Clinical	100.0	100.0	100.0	90.3	84.4
Education					
State Exam	100.0	100.0	100.0	100.0	100.0
<b>Emergency Medical Technician</b>					
National Exam	68.0	77.0	70.0	79.0	84.0
Fire Academy					
State Exam **	98.7	94.7	86.7	90.4	
<b>Funeral Services</b>					
National Exam	89.0	88.0	84.0	100.0	*
State Exam	100.0	100.0	100.0	100.0	*
Health Info Management					
National Exam **	67.0	69.0	81.0	75.0	*
Law Enforcement					
State Exam	100.0	97.0	92.9	93.6	84.7
Medical Laboratory Technician					
National Exam	100.0	100.0	100.0	100.0	*
Nursing					
National Exam	83.2	83.0	80.8	83.6	87.8
Paramedic					
State Exam	88.0	94.0	94.4	98.5	100.0
Physical Therapist Assistant					
National Exam	96.8	100.0	86.2	88.5	100.0
Radiography					
National Exam	100.0	88.0	95.0	91.0	100.0
Respiratory Care					
National Exam	100.0	90.0	94.0	87.0	*
Veterinary Technology					
National Exam	78.3	81.9	70.1	70.0	89.1
State Exam	100.0	85.7	100.0	100.0	*

<sup>\*</sup>Test results not available at this time.

Department of Institutional Research and Effectiveness

Source: SPC Program Offices

Revised: 1/4/12

<sup>\*\*</sup> Pass rate reflects the first attempt; actual results are substantially higher.

# TABLE 38 PLACEMENT AND FOLLOW-UP REPORT 2006-07 through 2008-09

2008-09 2006-07 2007-08 Cont. Emp. in Total Cont. Emp. in Total Cont. Emp. in Total Associate in Science Programs Placed Military Educ. Field <u>%</u> Pool Military Educ. Field **%** Pool Military Educ. Field Placed <u>%</u> Pool Placed Accounting Technology Architect Design & Construction Technology Aviation Maintenance Management Business Admin & Management (Articulates to BS) Business Admin & Management, AAS Computer Networking Crime Scene Technology Criminal Justice/Public Safety Services Dental Hygiene Drafting and Design Technology Early Childhood Education Emergency Administration & Management. **Emergency Medical Services** Engineering Technology Fire Science Technology Funeral Services Health Information Management Hospitality & Tourism Management. Human Services Technology Industrial Management Technology., AAS Information Technology Security Medical Laboratory Technology Nursing Paralegal Studies Parks and Leisure Services Physical Therapist Assistant Radiography Respiratory Care Sign Language Interpretation Technology Management Veterinary Technology **Total Associate In Science** Certificate Programs Accounting Applications Basic Corrections, PSAV Basic Firefighting I, PSAV Basic Firefighting II. PSAV Basic Law Enforcement, PSAV **Building Construction** 

# TABLE 38 Continued PLACEMENT AND FOLLOW-UP REPORT 2006-07 through 2008-09

2008-09 2006-07 2007-08 Total Cont. Emp. in Total Cont. Emp. in Cont. Emp. in Total Certificate Programs cont'd. Military Educ. Field Placed **%** Military Field Placed % Pool Military Educ. **Field** Placed <u>%</u> **Pool** Pool Educ. **Business Administration** CISCO Cert. Network Associate Computer-Aided Design & Drafting Computer Related Crime Investigation Crime Scene Technology Critical Care. ATC Digital Media/Multimedia Production Digital Media/Multimedia Video Production Drafting Technology Emergency Admin & Management. Emergency Medical Technology, ATD Emergency Care, ATC Engineering Technology Support Fire Inspector I Fire Investigator I Fire Inspector II Fire Officer I Fire Officer II Food & Beverage Management Healthcare Informatics Homeland Security Information Technology (IT) Security Lean-Six Sigma Green Belt Maternal and Child Health, ATD Medical Quality System Medical Coder Paramedic Rooms Division Management Sepsis Awareness & Education, ATC Six Sigma Black Belt Veterinary Hospital Management Web Designer Technology Youth Development Professional, ATD **Total Certificate Programs** Inactive (8's) Total Technical/Vocational **Associate in Arts Programs** Sub-Total 

Continued on Next Page

# TABLE 38 PLACEMENT AND FOLLOW-UP REPORT 2006-07 through 2008-09

gı				2006-	07					2007	<b>'-08</b>					2008-	09		
2	<del>-</del>			Cont.	Emp. in	Total				Cont.	Emp. in	Total				Cont.	Emp. in	Total	
lege	Bachelor of Science/Bachelor of Applied Science*	Pool	<b>Military</b>	Educ.	<b>Field</b>	Placed	<u>%</u>	Pool	Military	Educ.	<b>Field</b>	Placed	<u>%</u>	Pool	Military	Educ.	<b>Field</b>	Placed	<u>%</u>
(D	Alternate Certification, NO	7			5	5	71	0			0	0	0	0			0	0	0
	Banking	0				0	0	1			1	1	100	0				0	0
	Business Technology Education	0				0	0	0				0	0	2			2	2	100
	Dental Hygiene	26		2	24	26	100	17	1	1	15	17	100	29			25	25	86
	Elementary Education	19			18	18	95	17			16	16	94	31		2	18	20	65
	Exceptional Student Education	9			8	8	89	15		1	13	14	93	16		3	13	16	100
	EPI Canadian, Ctf.	1			1	1	100	1				0	0	0				0	0
	EPI Elementary Education, Ctf.	2			2	2	100	16			12	12	75	4		1	1	2	50
	EPI Exceptional Student Education, Ctf.	1			1	1	100	4			4	4	100	2		1	1	2	100
	EPI Math Education, Ctf.	0				0	0	1			1	1	100	0				0	0
	EPI Science Education, Ctf.	0				0	0	1			0	0	0	1			1	1	100
	Secondary Math Education	2			2	2	100	5			5	5	100	2				0	0
	Secondary Biology Education	2			2	2	100	8			7	7	88	3			2	2	67
	Technology Education	1			1	1	100	0				0	0	3		1	2	3	100
	Management & Organizational Leadership	0				0	0	0				0	0	5		1	2	3	60
	Paralegal Studies	0				0	0	3		1	2	3	100	8		1	7	8	100
	International Business	2		1		1	50	3		2		2	67	15		2	5	7	47
	Nursing	33			31	31	94	53		4	47	51	96	63		5	55	60	95
	Orthotics and Prosthetics	5			5	5	100	6			6	6	100	3			3	3	100
	Public Safety Administration	4			3	3	75	9		2	6	8	89	10		1	8	9	90
61	Technology Management	20	2	2	15	19	95	26		5	16	21	81	37		4	27	31	84
	Veterinary Technology	7			6	6	86	7			7	7	100	7		1	5	6	86
	Total Bachelor	141	2	5	124	131	93	193	1	16	158	175	91	241	0	23	177	200	83
	TOTAL	3046	15	1631	975	2621	86	3264	12	1850	1008	2870	88	3464	11	2008	1045	3064	88

NOTE: The total pool is based only on those matches where a training related decision was made. Placement rates do not include those records without match data, or those that are undeterminable or unusable. Appendix B provides information about employers of graduates.

\*Baccalaureate information was derived from the Recent Alumni Survey results.

Ctf. = Certificates
AS = Associate in Science
AAS = Associate in Applied Science
ATD = Applied Technology Diplomas
ATC = Advanced Technical Certificates
NO = No formal award
BS = Bachelor of Science

BAS = Bachelor of Applied Science

Pool = Total number of records with useable match data.

Military = The total of persons found in the Military Services.

Cont. Educ. = Total number of all found continuing education (Division of Public Schools,
Community College, and/or University).

Emp. In Field = Total number of those employed with jobs related to training.


Total Placed = Total number of individuals with employment related to training, continuing

their education or in military.

Department of Institutional Research and Effectiveness Source: FETPIP Follow-Up Report and SPC Recent Alumni Survey Revised: 2/24/11

# **Section VI:**

Resources



St. Petersburg College efficiently develops, uses, and maintains public resources entrusted to it for current and future student engagement.

TABLE 39
SITE ACREAGE AND ACQUISITION DATES

Site	Original Acquisition Date	Area in Acres	Type of Ownership
Allstate	June, 1988	22.16	SPC
Bay Pines	December, 1973	55.21	SPC
Clearwater	May, 1961	40.65	SPC
Downtown Center	June, 2004	2.98	SPC
EpiCenter	September, 2002	23.79	SPC
Fire Training Center	March, 2005	3.50	Pinellas Co SPC lease for 40 years
Health Education Center	April, 1980	19.53	SPC
Seminole	August, 1970	103.12	SPC
St. Petersburg/Gibbs	April, 1937	37.58	SPC
Tarpon Springs	October, 1972	105.49	SPC
Veterinary Technology	April, 2010	12.50	SPC
		426.51	

Department of Institutional Research & Effectiveness Source: Facilities Planning & Institutional Services Revised 12/5/11

TABLE 40 SITE GROSS SQUARE FOOTAGE AND REPLACEMENT COSTS

Site	Date First Occupied	Number of Buildings*	Portables or Sheds	Total Gross Square Feet	Current Replacement Cost (11/2010 Consortium)
Allstate	1991	11	7	171,966	\$33,070,696
Bay Pines	1973	2		4,530	\$717,371
Clearwater	1965	34	24	327,475	\$62,077,496
Downtown Center	2001	2		287,956	\$21,905,430
EpiCenter	2003	5		312,735	\$60,248,517
Fire Training Center	2005	6	3	19,552	\$2,987,649
Health Education	1981	14	10	274,684	\$46,358,609
Midtown Center (Contents Only)	2003	1		10,234	\$200,000
St. Petersburg/Gibbs	1941	21	6	505,204	\$85,910,811
Seminole Site	1998	23	17	240,963	\$44,280,909
Tarpon Springs	1975	29	14	319,675	\$67,428,928
Veterinary Technology	2011	1		32,514	\$8,233,532
				2,507,488	\$433,419,948

<sup>\*</sup>Includes buildings such as relocatable classrooms, storage facilities, etc., leased or owned by the College, and replacement costs include contents. The Midtown Center reflects contents only (leased facility), and the Fire Training Center is a 40-year lease.

Department of Institutional Research & Effectiveness Source: Facilities Planning & Institutional Services Revised 12/1/11

**TABLE 41** NUMBER OF COLLEGE EMPLOYEES BY GENDER

	2006-07		2007-08		2008-09		2009-10		2010-11	
•	Male I	<b>Temale</b>	Male 1	<b>Female</b>	Male I	<b>Female</b>	Male Female		Male Female	
Executive Administrators/Managers										
Full-time	43	51	40	52	42	52	43	45	41	46
Part-time	0	1	0	0	1	0	2	0	2	0
Total	43	52	40	52	43	52	45	45	43	46
Instructional										
9 months	116	151	122	147	118	144	118	140	125	146
10-12 months	17	29	14	33	17	30	18	33	18	36
Full-time	133	180	136	180	135	174	136	173	143	182
Part-time	792	656	784	635	714	647	732	697	739	667
Total	925	836	920	815	849	821	868	870	882	849
Professional										
Full-time	89	98	97	103	99	116	106	120	109	135
Part-time	22	73	17	57	27	78	20	80	22	54
Total	111	171	114	160	126	194	126	200	131	189
Secretarial/Clerical										
Full-time	18	268	19	266	27	250	28	236	32	238
Part-time	25	91	31	105	29	84	26	72	34	67
Total	43	359	50	371	56	334	54	308	66	305
Technical/Paraprofessional										
Full-time	74	92	79	93	73	92	69	100	72	110
Part-time	31	64	28	51	20	64	18	57	24	47
Total	105	156	107	144	93	156	87	157	96	157
Skilled Craft										
Full-time	57	3	60	3	64	1	61	1	61	2
Part-time	10	1	4	0	5	0	6	0	6	0
Total	67	4	64	3	69	1	67	1	67	2
Service/Maintenance										
Full-time	106	30	109	32	106	35	119	38	121	38
Part-time	14	18	13	18	14	30	16	33	10	25
Total	120	48	122	50	120	65	135	71	131	63
All Employees										
Full-time	520	722	540	729	546	720	562	713	579	751
Part-time	894	904	877	866	810	903	820	939	837	860
Total	1414	1626	1417	1595	1356	1623	1382	1652	1416	1611

Department of Institutional Research and Effectiveness Source: Annual Personnel Report Revised: 7/5/11

TABLE 42 NUMBER OF COLLEGE EMPLOYEES BY ETHNICITY

	·		2006	-07			2007-08			2008-09			2009-10			2010-11					
Executive		$\underline{\mathbf{W}}$	<u>B</u>	<u>H</u>	<u>o</u>	$\underline{\mathbf{W}}$	<u>B</u>	<u>H</u>	<u>o</u>	$\mathbf{W}$	<u>B</u>	<u>H</u>	<u>o</u>	$\mathbf{W}$	<u>B</u>	<u>H</u>	<u>o</u>	$\mathbf{W}$	<u>B</u>	<u>H</u>	0
Admin./Mgrs.	F/T	71	14	3	6	76	13	3	0	77	13	3	1	72	12	3	1	69	13	4	1
	P/T	1	0	0	0	0	0	0	0	0	0	0	1	1	1	0	0	1	1	0	0
	Total	72	14	3	6	76	13	3	0	77	13	3	2	73	13	3	1	70	14	4	1
Instructional	9-10 Mos.	223	20	12	12	226	22	9	12	221	21	10	10	218	21	10	9	219	24	14	14
	11-12 Mos	37	3	2	4	42	3	1	1	41	3	1	2	45	4	1	1	44	5	1	4
	F/T	260	23	14	16	268	25	10	13	262	24	11	12	263	25	11	10	263	29	15	18
	P/T	1047	70	49	282	987	64	45	323	969	68	40	284	1081	67	41	240	1082	79	44	201
	Total	1307	93	63	298	1255	89	55	336	1231	92	51	296	1344	92	52	250	1345	108	59	219
Professional	F/T	139	20	6	22	158	25	9	8	172	29	8	6	189	25	7	5	198	31	8	7
	P/T	67	8	0	20	51	4	3	16	75	9	2	19	71	14	1	14		12	1	8
	Total	206	28	6	42	209	29	12	24	247	38	10	25	260	39	8	19	253	43	9	15
a	T. (T.		• •	_	•	221	4.0	4.0			•		4.0	400				405	4.0	• •	
Secretarial/	F/T	217	39	7	23	221	40	10	14	215	38	11	13	199	37	14	14	195	40	20	15
Clerical	P/T	87	10	4	15	95	8	6	27	88	4	2	19	78	5	6	9	78	8	3	12
	Total	304	49	11	38	316	48	16	41	303	42	13	32	277	42	20	23	273	48	23	27
Tech./	F/T	122	24	3	17	134	23	3	12	124	28	3	10	132	28	3	6	142	23	8	9
Paraprofessional	P/T	69	4	9	13	60	5	9	5	67	7	6	4	66	4	3	2	64	23	2	3
1 ar aprofessionar	Total	191	28	12	30	194	28	12	17	191	35	9	14	198	32	6	8	206	25	10	12
	Total	171	20	12	30	174	20	12	1 /	171	33		17	170	32	U	0	200	23	10	12
Skilled Craft	F/T	50	2	3	5	50	5	2	6	52	5	2	6	51	5	2	4	51	5	3	4
	P/T	8	1	0	2	2	0	0	2	3	0	0	2	6	0	0	0	6	0	0	0
	Total	58	3	3	7	52	5	2	8	55	5	2	8	57	5	2	4	57	5	3	4
Service	F/T	71	14	13	38	79	17	17	28	79	17	17	28	89	22	20	26	88	23	18	30
Maintenance	P/T	21	1	1	9	17	4	1	9	33	5	1	5	38	5	1	5	26	3	0	6
	Total	92	15	14	47	96	21	18	37	112	22	18	33	127	27	21	31	114	26	18	36
All Employees	F/T	930	136	49	127	986	148	54	81	981	154	55	76	995	154	60	66	1006	164	76	84
	P/T	1300	94	63	341	1212	85	64	382	1235	93	51	334	1341	96	52	270	1312	105	50	230
	Total	2230	230	112	468	2198	233	118	463	2216	247	106	410	2336	250	112	336	2318	269	126	314

W = White B = Black

H = Hispanic

Department of Institutional Research and Effectiveness Source: Annual Personnel Report Revised: 7/5/11

O = Other which includes Asian, American Indian, and Unknown.

**TABLE 43** NUMBER OF FULL-TIME COLLEGE ADMINISTRATORS AND FACULTY BY HIGHEST DEGREE EARNED

	2006-07	2007-08	2008-09	2009-10	2010-11
EXECUTIVE ADMINISTRATORS/MANAGERS					
Bachelor's	12	12	12	12	11
Master's	33	32	27	30	27
Master's plus 30	15	13	9	10	11
Doctorate	24	26	27	27	29
Other	2	8	7	6	6
PROFESSIONAL					
Bachelor's	74	79	78	80	90
Master's	54	61	66	67	76
Master's plus 30	6	5	13	13	13
Doctorate	14	15	16	18	21
Other	15	27	32	20	31
INSTRUCTIONAL					
Bachelor's	31	37	34	28	23
Master's	116	112	117	106	120
Master's plus 30	117	116	98	93	94
Doctorate	115	121	120	121	129
Other	10	11	11	3	6
TOTAL					
Bachelor's	117	128	124	120	124
Master's	203	205	210	203	223
Master's plus 30	138	134	120	116	118
Doctorate	153	162	163	166	179
Other	27	46	50	29	43
ALL PROFESSIONAL AND INSTRUCTIONAL EMPLOYEES	638	675	667	634	687

Department of Institutional Research and Effectiveness Source: Personnel Database

Revised: 7/5/11

TABLE 44
DISTRIBUTION OF REVENUE FOR GENERAL CURRENT FUND - UNRESTRICTED

	2006-07	2007-08	2008-09	2009-10	2010-11
STUDENT FEES					
Tuition – A & P (Baccalaureate)	0	0	0	0	4,845,426
Tuition – A & P	15,916,251	17,384,403	20,009,769	24,024,572	28,843,514
Tuition – PSV	6,763,231	7,223,023	8,167,363	9,736,791	10,979,618
Tuition – PSAV	315,178	195,882	192,699	227,253	211,705
Tuition – Continuing Workforce Educatio	1,794,766	1,524,087	1,599,361	1,547,530	2,031,660
Tuition – College Preparatory	3,058,967	3,161,657	3,421,406	4,360,994	5,147,934
Tuition – Lifelong Learning	42,033	0	0	105,642	153,843
Tuition – Avocational/Recreational	811,485	852,567	759,506	423,619	468,747
Out-of-State Fees – A & P (Baccalaureate)	0	0	0	0	594,164
Out-of-State Fees – A & P	1,374,202	1,580,490	1,941,993	2,390,179	2,848,624
Out-of-State Fees – PSV	646,242	677,605	771,318	885,982	893,821
Out-of-State Fees – PSAV	14,100	13,105	3,365	49,022	36,676
Out-of-State Fees – College Preparatory	376,282	581,265	652,507	633,307	703,224
Laboratory Fees	2,901,727	3,011,667	1,931,266	2,030,408	2,420,286
Distance Learning Course User Fees	0	0	1,905,472	2,446,825	3,123,632
Application Fees	467,333	550,906	650,742	792,101	869,611
Other Student Fees	359,365	288,984	291,391	2,593,332	3,281,731
Total	34,841,159	37,045,641	42,298,158	52,247,557	67,454,218
	33.5%	34.5%	39.6%	44.1%	47.4%
LOCAL GOVERNMENT					
Grants & Contracts	9,911	100,812	423	0	0
	0.0%	0.1%	0.0%	0.0%	0.0%
STATE SUPPORT					
CCPF	55,557,601	56,629,851	52,682,716	48,042,477	55,752,393
CCPF - Lottery	6,690,942	6,419,247	7,108,352	6,777,857	7,279,093
CCPF - Performance	898,709	1,087,230	0	0	0
License Tag Fees	8,571	10,527	9,564	11,652	10,392
Other	60,855	65,380	28,317	11,355	9,636
Total	63,216,678	64,212,235	59,828,949	54,843,341	63,051,514
	60.8%	59.8%	56.0%	46.3%	44.3%
FEDERAL GOVERNMENT	1,466,024	1,136,076	877,529	5,674,519	5,931,422
	1.4%	1.1%	0.8%	4.8%	4.2%
DDINATE CIETO & CDANTE	15.010	0.061	50 570	(1.075	155 250
PRIVATE GIFTS & GRANTS	15,912	9,061	58,570	61,075	155,258
	0.0%	0.0%	0.1%	0.1%	0.1%
SALES AND SERVICES					
Commissions	39,771	31,595	34,168	45,421	21,443
Other Sales and Services	458,898	1,262,960	891,985	718,947	529,632
Taxable Sales	350,554	219,090	92,508	108,478	37,159
Use of College Facilities	1,050,620	1,125,451	1,312,648	1,476,872	1,585,222
Total	1,899,842	2,639,096	2,331,309	2,349,718	2,173,457
	1.8%	2.5%	2.2%	2.0%	1.5%
MISCELLANEOUS					
Interest & Dividends	1,211,456	1,172,730	454,758	589,866	621,121
Other	144,963	189,831	97,546	565,936	163,961
Non-Revenue Receipts	1,175,291	876,853	982,911	2,030,571	2,850,606
Total	2,531,710	2,239,413	1,535,215	3,186,373	3,635,688
	2.4%	2.1%	1.4%	2.7%	2.6%
TOTAL REVENUE	103,981,236	107,382,335	106,930,152	118,362,583	142,401,556
_ 0 , , , ,	,,0	,	, ,	,,	,

A & P – Advanced and Professional, the classification for freshman and sophomore courses applicable to the baccalaureate.

Department of Institutional Research and Effectiveness

Source: Annual Financial Report

Revised: 8/29/11

**PSV** – Postsecondary Vocational, the classification for college credit, career education courses

**PSAV** – Postsecondary Adult Vocational, the classification for non-college credit job preparatory courses

CCPF - Community College Program Fund, the primary source for operating funds for the Florida Community College System

**TABLE 45** COLLEGE REVENUES, PERSONNEL EXPENSES, CURRENT EXPENSES, AND CAPITAL OUTLAY

_	2006-07	2007-08	2008-09	2009-10	2010-11
TOTAL REVENUES	103,981,235	107,382,335	106,930,153	118,362,583	142,401,557
EXPENSES:					
PERSONNEL EXPENSES	76,910,511	81,442,365	82,849,038	86,787,596	107,343,085
AS % OF TOTAL	76.4%	78.6%	78.8%	75.6%	75.9%
CURRENT EXPENSES	21,048,699	20,450,037	21,118,822	27,025,376	30,617,082
AS % OF TOTAL	20.9%	19.7%	20.1%	23.5%	21.6%
CAPITAL OUTLAY	2,773,861	1,738,257	1,194,599	959,791	3,560,000
AS % OF TOTAL	2.8%	1.7%	1.1%	0.8%	2.5%
TOTAL EXPENSES	100 722 071	102 620 650	105 162 450	114 772 762	141 520 167
TOTAL EAFENSES	100,733,071	103,630,659	105,162,459	114,772,763	141,520,167
FUND BALANCE INCREASE (DECREASE)	3,248,164	3,751,676	1,767,694	3,589,819	881,389

Department of Institutional Research and Effectiveness Source: Annual Financial Report Revised: 8/31/11

# **Appendices**



St. Petersburg College demonstrates quality through the performance of its graduates, program accreditation, and innovation.

### APPENDIX A DEGREE AND CERTIFICATE PROGRAM INVENTORY

Bacealureate Degree (BS. BAS)         Code         CPIC (Decided)         Cental (15020801)         Code         Cental (15020801)         Code         Cental (15020801)         120         Incideory         10 10 (150001)         120		People Soft	Florida	Total
Biology         BIOLOGY-BS         1   10260 1011         120           Business Administration         BUS-BS         1   10313030         124           Business Technology Education         BTEED-BS         1   10313030         124           Ceducational Studies         EDST-BS         1   10313020         122           Educational Studies         EDST-BS         1   10131020         122           Educational Studies         EED-BS         1   10131020         122           Elementary Education         EESE-BS         1   1031202         122           Realth Services Administration         HSA-BAS         1   1031202         122           International Business         INTBUS-BAS         1   1031201         12           Management and Organizational Leadership         MGTORG-BAS         1   10313112         12           Middle Grades General Science Education (5-9)         MGSED-BS         1   10313112         12           Middle Grades Mathematics Education (5-9)         MGRED-BS         1   10313112         12           Orthorics & Prosthetics         ORTHO-BAS         1   1031312         12           Orthorics & Prosthetics         ORTHO-BAS         1   1031312         12           Paralegal Studies         LEGAL-BAS         1   1031312 </th <th></th> <th></th> <th></th> <th></th>				
Business Administration         BLS-BS         1 105202011         20           Business Technology Education         BTEED-BS         1 10131030         22           Dental Hygiene         DENI-BAS         1 10131090         122           Educational Studies         EDST-BS         1 101310900         122           Elementary Education         ELED-BS         1 101310010         125           Exceptional Student Education         ESED-BS         1 10131010         122           Exceptional Student Education         ISS-BAS         1 10521101         120           International Business         INTBUS-BAS         1 10531010         120           Middle Grades General Science Education (5-9)         MGSED-BS         1 10131316         120           Middle Grades General Science Education (5-9)         MGMED-BS         1 10131316         120           Nursing         NURS-BS         1 1051300         12           Paralegal Studies         LEGAL-BAS         1 1051300         12           Paralegal Studies         LEGAL-BAS         1 1043000         12           Paralegal Studies         LEGAL-BAS         1 1043000         12           Paralegal Studies         PSA-BAS         1 1044001         12           Paral				
Business Technology Education         BTEELD-BS         1   10313030         12   12   12   12   12   12   12   12				
Dental Hygiene         DENH-BAS I 101309000 120         120           Edmeational Studies         EDST-BS I 1013130200 122         122           Elementary Education         ELED-BS I 101312020 122         122           Exceptional Student Education         ESED-BS I 101312020 122         122           Health Services Administration         HBA-BAS I 10512101 10 120         120           International Business         INTBUS-BAS I 10520290 120         120           Middle Grades General Science Education (5-9)         MGSED-BS I 10131316 12 120         120           Middle Grades Mathematics Education (5-9)         MGRED-BS I 10131310 12 12         120           Orthotics & Prosthetics         ORTHO-BAS I 101512070 12         120           Paralegal Studies         I. EGAL-BAS I 10512070 12         120           Paralegal Studies         I. EGAL-BAS I 10131301 12         120           Public Safety Administration         PPA-BS I 104404010 12         120           Paulic Safety Administration         PSA-BAS I 10433990 12         120           Secondary Biology Teacher Education         BSCED-BS I 10131310 12         12           Secondary Math Teacher Education         MTSED-BS I 10131310 12         12           Sustainability Management         SUMGT-BAS I 10131300 12         12           Veterin				
Education   EDST-BS   1   101319990   12				
Elementary Education	· ·			
Exceptional Student Education         ESED-BS         1 101310010         12 20           Health Services Administration         HSA-BAS         1 10521211         120           International Business         INTBUS-BAS         1 10521010         120           Management and Organizational Leadership         MGTORG-BAS         1 105320990         120           Middle Grades General Science Education (5-9)         MGMED-BS         1 10131312         120           Middle Grades Mathematics Education (5-9)         MGMED-BS         1 10131312         120           Nursing         NURS-BS         1 105132070         120           Orthotics & Prosthetics         ORTHO-BAS         1 105123070         120           Paralegal Studies         LEGAL-BAS         1 105123070         120           Paralegal Studies         LEGAL-BAS         1 104404010         120           Public Policy and Administration         PSA-BAS         1 104404010         120           Public Safety Administration         BSCED-BS         1 101313111         123           Secondary Math Teacher Education         MSED-BS         1 101313111         123           Sustainability Management         SUSMGT-BAS         1 101313090         122           Technology Education         TECED-BS				
Health Services Administration				
International Business				
Management and Organizational Leadership         MGTORG-BAS         1 105202990         120           Middle Grades General Science Education (5-9)         MGSED-BS         1 101313165         120           Middle Grades Mathematics Education (5-9)         MCMED-BS         1 101313112         120           Nursing         NURS-BS         1 105138012         121           Orthotics & Prosthetics         ORTHO-BAS         1 105123070         129           Public Policy and Administration         PPA-BS         1 104404010         120           Public Safety Administration         PSA-BAS         1 104399990         120           Secondary Biology Teacher Education         BSCED-BS         1 101313212         123           Secondary Bath Teacher Education         MTSED-BS         1 101313210         122           Secondary Bath Teacher Education         MTSED-BS         1 101313200         122           Technology Education         TECED-BS         1 10313200         122           Technology Management         TMGT-BAS         1 10110990         120           Veteriary Technology         BCTT-BAS         1 10110990         120           Technology Management         TMGT-BAS         1 10110990         120           AS Tatus Pending         GEN-AA				
Middle Grades General Science Education (5-9)         MGSED-BS         1 101313162         120           Middle Grades Mathematics Education (5-9)         MGMED-BS         1 101313162         120           Nursing         NURS-BS         1 105138012         121           Orthotics & Prosthetics         ORTHO-BAS         1 105123072         129           Paralegal Studies         LEGAL-BAS         1 102203022         120           Public Safety Administration         PPA-BS         1 104404010         120           Public Safety Administration         PSA-BS         1 104399990         120           Secondary Biology Teacher Education         BSCED-BS         1 101313122         123           Secondary Math Teacher Education         MTSED-BS         1 101313120         122           Secondary Math Teacher Education         BSCED-BS         1 101313120         122           Technology Education         TECED-BS         1 101313120         122           Technology Management         TMGT-BAS         1 101313090         122           Vetriary Technology         VETTC-BAS         1 101313090         122           Vetriary Technology         Vetriary Technology         Vetriary Technology         Vetriary Technology         Vetriary Technology           Vetr				
Nursing         NURS-BS         1         105138012         212           Orthotics & Prosthetics         ORTHO-BAS         1         105132070         129           Paralegal Studies         LEGAL-BAS         1         102203022         120           Public Safety Administration         PR-ABS         1         104404010         120           Secondary Biology Teacher Education         BSCED-BS         1         101313220         123           Secondary Math Teacher Education         MTSED-BS         1         101313211         123           Sustainability Management         SUSMGT-BAS         1         101313200         122           Technology Education         TECED-BS         1         10131000         122           Technology Management         TMGT-BAS         1         10111090         120           Veterinary Technology         VETTC-BAS         1         10510800         120           Veterinary Technology         VETTC-BAS         1         10510800         120           A Status Pending         GEN-AA         1         192401010         60           Action Computer Second         BIOLOGY-AA         1         192401010         60           Biology Education         BIOLOGY-AA <td></td> <td>MGSED-BS</td> <td>1 101313165</td> <td>120</td>		MGSED-BS	1 101313165	120
Orthotics & Prosthetics         ORTHO-BAS         1         105123070         129           Paralegal Studies         LEGAL-BAS         1         102203022         120           Public Policy and Administration         PPA-BS         1         104404010         120           Public Safety Administration         PSA-BAS         1         104399990         120           Secondary Biology Teacher Education         BSCED-BS         1         101313211         123           Secondary Math Teacher Education         MTSED-BS         1         101313111         123           Sustainability Management         SUSMGT-BAS         1         100302990         120           Technology Education         TECED-BS         1         101313090         122           Technology Management         TMGT-BAS         1         10110990         120           Veterinary Technology         VETTC-BAS         1         10110990         120           AL Degree University Parallel Programs         A         ERCED-BS         1         10110990         120           AA Degree University Parallel Programs         A         1         12401010         60           AS Tatus Pending         A         1         122401010         60 <tr< td=""><td>Middle Grades Mathematics Education (5-9)</td><td>MGMED-BS</td><td>1 101313112</td><td>120</td></tr<>	Middle Grades Mathematics Education (5-9)	MGMED-BS	1 101313112	120
Paralegal Studies         LEGAL-BAS         1         102203022         120           Public Policy and Administration         PPA-BAS         1         104404010         120           Public Safety Administration         PSA-BAS         1         104399990         120           Secondary Biology Teacher Education         MTSED-BS         1         101313211         123           Secondary Math Teacher Education         MTSED-BS         1         101313111         123           Sustainability Management         SUSMGT-BAS         1         10131090         122           Technology Bducation         TECED-BS         1         101110990         120           Technology Management         TMGT-BAS         1         101110990         120           Veterinary Technology         VETTC-BAS         1         101110990         120           Veterinary Technology         VETTC-BAS         1         101110990         120           Veterinary Technology         VETTC-BAS         1         102401010         60           A Status Pending         GEN-AA         1         192401010         60           A Degree University Parallel Programs         A         1         192401010         60           A Degree Univers	Nursing	NURS-BS	1 105138012	
Public Policy and Administration         PPA-BS         1 104404010         120           Public Safety Administration         PSA-BAS         1 10439990         120           Secondary Biology Teacher Education         BSCED-BS         1 101313121         123           Secondary Math Teacher Education         MTSED-BS         1 101313111         123           Sustainability Management         SUSMGT-BAS         1 101313000         122           Technology Education         TECED-BS         1 101110900         120           Veterinary Technology         VETTC-BAS         1 101110900         120           Veterinary Technology         VETTC-BAS         1 10510800         120           AA Degree University Parallel Programs         A         4 1 192401010         60           AA Status Pending         GEN-AA         1 192401010         60           Architecture         ARCH-AA         1 192401010         60           Biology         BIOLOGY-AA         1 192401010         60           Business Education         BUS ED-AA         1 192401010         60           Business Education         BUS ED-AA         1 192401010         60           Computer Science (Business Option)         COPSC-AA         1 192401010         60		ORTHO-BAS		
Public Safety Administration         PSA-BAS         1 104399990         120           Secondary Biology Teacher Education         BSCED-BS         1 101313220         123           Secondary Math Teacher Education         MTSED-BS         1 100302990         120           Sustainability Management         SUSMGT-BAS         1 100302990         120           Technology Education         TECED-BS         1 10110990         120           Veterinary Technology         VETTC-BAS         1 105108080         120           Veterinary Technology         VETTC-BAS         1 105108080         120           A Status Pending         GEN-AA         1 192401010         60           Architecture         ARCH-AA         1 192401010         60           Biology         BIO ED-AA         1 192401010         60           Biology Education         BIO ED-AA         1 192401010         60           Biology Education         BUS-AA         1 192401010         60           Business Management         BUS-AA         1 192401010         60           Business Education         BUS-BD-AA         1 192401010         60           Chemistry         CCPSC-AA         1 192401010         60           Criminal Justice				
Secondary Biology Teacher Education         BSCED-BS         1 101313220         123           Secondary Math Teacher Education         MTSED-BS         1 101313111         123           Sustainability Management         SUSMGT-BAS         1 100302990         120           Technology Education         TECED-BS         1 10131090         122           Technology Management         TMGT-BAS         1 10110990         120           Veterinary Technology         VETTC-BAS         1 10110990         120           ADegree University Parallel         Technology         2         1 102401010         60           Bull Carl         All Carl         1 102401010         60         60         60         60         60         60         60         60 <td></td> <td></td> <td></td> <td></td>				
Secondary Math Teacher Education         MTSED-BS         1 101313111         123           Sustainability Management         SUSMGT-BAS         1 100302990         120           Technology Education         TECED-BAS         1 101110990         120           Technology Management         TMGT-BAS         1 101110990         120           Vetrinary Technology         VETTC-BAS         1 10510808         120           AA Degree University Parallel Programs           AA Degree University Parallel Programs         SECTOR         A 1 192401010         60           AA Status Pending         GEN-AA         1 192401010         60           Architecture         ARCH-AA         1 192401010         60           Biology         BIOLOGY-AA         1 192401010         60           Biology Education         BIO ED-AA         1 192401010         60           Business A Management         BUS ED-AA         1 192401010         60           Business Education         BUS ED-AA         1 192401010         60           Computer Science (Business Option)         COPSC-AA         1 192401010         60           Crimial Justice         CRMJU-AA         1 192401010         60           Elementary Education         ELFM ED-AA				
Sustainability Management         SUSMGT-BAS         1 100302990         120           Technology Education         TECED-BS         1 101313090         122           Technology Management         TMGT-BAS         1 105108080         120           Veterinary Technology         VETTC-BAS         1 105108080         120           AA Degree University Parallel Programs           AA Status Pending         GEN-AA         1 192401010         60           Architecture         ARCH-AA         1 192401010         60           Biology         BIOLOGY-AA         1 192401010         60           Biology Education         BIO ED-AA         1 192401010         60           Business Education         BUS ED-AA         1 192401010         60           Business Education         BUS ED-AA         1 192401010         60           Chemistry         CHEM-AA         1 192401010         60           Chemistry         CHEM-AA         1 192401010         60           Computer Science (Business Option)         COPSC-AA         1 192401010         60           Ciminal Justice         CRMU-AA         1 192401010         60           Elementary Education         EXCEP ED-AA         1 192401010         60      <	, e,			
Technology Education         TECED-BS         1 101313090         120           Technology Management         TMGT-BAS         1 10110990         120           Veterinary Technology         VETTC-BAS         1 105108080         120           AA Degree University Parallel Programs           AA Status Pending         GEN-AA         1 192401010         60           Architecture         ARCH-AA         1 192401010         60           Biology         BIOLOGY-AA         1 192401010         60           Business & Management         BUS-AA         1 192401010         60           Business Education         BUS ED-AA         1 192401010         60           Chemistry         CHEM-AA         1 192401010         60           Computer Science (Business Option)         COPSC-AA         1 192401010         60           Cimical Justice         ELEM ED-AA				
Technology Management         TMGT-BAS         1 101110990         120           Veterinary Technology         VETTC-BAS         1 105108080         120           AA Degree University Parallel Programs         Secondary of the parallel Programs         Secondary of the parallel Programs         Secondary of the parallel Programs           AA Status Pending         GEN-AA         1 192401010         60           Biology         BIOLOGY-AA         1 192401010         60           Biology Education         BIOLED-AA         1 192401010         60           Business & Management         BUS ED-AA         1 192401010         60           Business Education         BUS ED-AA         1 192401010         60           Chemistry         CHEM-AA         1 192401010         60           Chemistry         COPSC-AA         1 192401010         60           Cemputer Science (Business Option)         COPSC-AA         1 192401010         60           Criminal Justice         CRMIU-AA         1 192401010         60           Elementary Education         ELM GD-AA         1 192401010         60           Elementary Education         ENCEP ED-AA         1 192401010         60           Exceptional Education         ENGNR-AA         1 192401010         60<				
Veterinary Technology         VETTC-BAS         1 105108080         120           AA Degree University Parallel Programs         A Status Pending         GEN-AA         1 192401010         60           Architecture         ARCH-AA         1 192401010         60           Biology         BIOLOGY-AA         1 192401010         60           Biology Education         BIO ED-AA         1 192401010         60           Business & Management         BUS-AA         1 192401010         60           Business Education         BUS ED-AA         1 192401010         60           Chemistry         CHEM-AA         1 192401010         60           Computer Science (Business Option)         COPSC-AA         1 192401010         60           Computer Science (Business Option)         COPSC-AA         1 192401010         60           Criminal Justice         CRMJU-AA         1 192401010         60           Elementary Education         ELEM ED-AA         1 192401010         60           Exceptional Education         EXCEP ED-AA         1 192401010         60           Exceptional Education         FASH-AA         1 192401010         60           Forestry/Agriculture         FORAG-AA         1 192401010         60				
AA Degree University Parallel Programs         AA Status Pending         GEN-AA         1 192401010         60           Architecture         ARCH-AA         1 192401010         60           Biology         BIOLOGY-AA         1 192401010         60           Biology Education         BIO ED-AA         1 192401010         60           Business & Management         BUS ED-AA         1 192401010         60           Business Education         BUS ED-AA         1 192401010         60           Chemistry         CHEM-AA         1 192401010         60           Computer Science (Business Option)         COPSC-AA         1 192401010         60           Criminal Justice         CRMJU-AA         1 192401010         60           Elementary Education         ELEM ED-AA         1 192401010         60           Exceptional Education         EXCEP ED-AA         1 192401010         60           Exceptional Education         EXCEP ED-AA         1 192401010         60           Fashion Marketing Management         FASH-AA         1 192401010         60           Forestry/Agriculture         FORAG-AA         1 192401010         60           Gerontology         GERN-AA         1 192401010         60           Human Se				
AA Status Pending         GEN-AA         1 192401010         60           Architecture         ARCH-AA         1 192401010         60           Biology         BIOLOGY-AA         1 192401010         60           Biology Education         BIO ED-AA         1 192401010         60           Business & Management         BUS-AA         1 192401010         60           Business Education         BUS ED-AA         1 192401010         60           Chemistry         CHEM-AA         1 192401010         60           Computer Science (Business Option)         COPSC-AA         1 192401010         60           Criminal Justice         CRMJU-AA         1 192401010         60           Elementary Education         ELEM ED-AA         1 192401010         60           Engineering         ENGNR-AA         1 192401010         60           Exceptional Education         EXCEP ED-AA         1 192401010         60           Fashion Marketing Management         FASH-AA         1 192401010         60           Forestryl/Agriculture         FORAG-AA         1 192401010         60           General - Undecided         GEN-AA         1 192401010         60           Gerottology         GERON-AA         1 192401010	vetermary recimology	VEITC-DAS	1 103100000	120
Architecture         ARCH-AA         1 192401010         60           Biology         BIOLOGY-AA         1 192401010         60           Biology Education         BIO ED-AA         1 192401010         60           Business & Management         BUS-AA         1 192401010         60           Business Education         BUS ED-AA         1 192401010         60           Chemistry         CHEM-AA         1 192401010         60           Computer Science (Business Option)         COPSC-AA         1 192401010         60           Criminal Justice         CRMJU-AA         1 192401010         60           Elementary Education         ELEM ED-AA         1 192401010         60           Engineering         ENGNR-AA         1 192401010         60           Exceptional Education         EXCEP ED-AA         1 192401010         60           Fashion Marketing Management         FASH-AA         1 192401010         60           Forestry/Agriculture         FORAG-AA         1 192401010         60           General - Undecided         GEN-AA         1 192401010         60           Gerontology         GERON-AA         1 192401010         60           Humanities         ENGHM-AA         1 192401010				
Biology         BIOLOGY-AA         1 192401010         60           Biology Education         BIO ED-AA         1 192401010         60           Business & Management         BUS-AA         1 192401010         60           Business Education         BUS ED-AA         1 192401010         60           Chemistry         CHEM-AA         1 192401010         60           Computer Science (Business Option)         COPSC-AA         1 192401010         60           Criminal Justice         CRMJU-AA         1 192401010         60           Elementary Education         ELEM ED-AA         1 192401010         60           Exceptional Education         EXCEP ED-AA         1 192401010         60           Fashion Marketing Management         FASH-AA         1 192401010         60           Forestry/Agriculture         FORAG-AA         1 192401010         60           Gerent-I Undecided         GEN-AA         1 192401010         60           Gerontology         GERON-AA         1 192401010         60           Human Services         HUSEV-AA         1 192401010         60           Humanities         ENGHM-AA         1 192401010         60           Mass Communication         MCOMM-AA         1 192401010 <td></td> <td></td> <td></td> <td></td>				
Biology Education         BIO ED-AA         1 192401010         60           Business & Management         BUS-AA         1 192401010         60           Business Education         BUS ED-AA         1 192401010         60           Chemistry         CHEM-AA         1 192401010         60           Computer Science (Business Option)         COPSC-AA         1 192401010         60           Criminal Justice         CRMJU-AA         1 192401010         60           Elementary Education         ELEM ED-AA         1 192401010         60           Engineering         ENGNR-AA         1 192401010         60           Exceptional Education         EXCEP ED-AA         1 192401010         60           Fashion Marketing Management         FASH-AA         1 192401010         60           Forestry/Agriculture         FORAG-AA         1 192401010         60           General - Undecided         GEN-AA         1 192401010         60           Gerontology         GERON-AA         1 192401010         60           Human Services         HUSEV-AA         1 192401010         60           Human Services         HUSEV-AA         1 192401010         60           Mass Communication         MCOMM-AA         1 19240		_		
Business & Management         BUS-AA         1 192401010         60           Business Education         BUS ED-AA         1 192401010         60           Chemistry         CHEM-AA         1 192401010         60           Computer Science (Business Option)         COPSC-AA         1 192401010         60           Criminal Justice         CRMJU-AA         1 192401010         60           Elementary Education         ELEM ED-AA         1 192401010         60           Engineering         ENGR-AA         1 192401010         60           Exceptional Education         EXCEP ED-AA         1 192401010         60           Fashion Marketing Management         FASH-AA         1 192401010         60           Film         FILM-AA         1 192401010         60           General - Undecided         GEN-AA         1 192401010         60           Gerontology         GERON-AA         1 192401010         60           Human Services         HUSEV-AA         1 192401010         60           International Business         INTBS-AA         1 192401010         60           Mass Communication         MCOMM-AA         1 192401010         60           Mathematics         MATH-AA         1 192401010				
Business Education         BUS ED-AA         1 192401010         60           Chemistry         CHEM-AA         1 192401010         60           Computer Science (Business Option)         COPSC-AA         1 192401010         60           Criminal Justice         CRMJU-AA         1 192401010         60           Elementary Education         ELEM ED-AA         1 192401010         60           Engineering         ENGNR-AA         1 192401010         60           Exceptional Education         EXCEP ED-AA         1 192401010         60           Fashion Marketing Management         FASH-AA         1 192401010         60           Fillm         FORAG-AA         1 192401010         60           Forestry/Agriculture         FORAG-AA         1 192401010         60           General - Undecided         GEN-AA         1 192401010         60           Gerontology         GERON-AA         1 192401010         60           Human Services         HUSEV-AA         1 192401010         60           Humanities         RNTBS-AA         1 192401010         60           Mass Communication         MCOMM-AA         1 192401010         60           Mathematics         MATH-AA         1 192401010         60 </td <td></td> <td></td> <td></td> <td></td>				
Chemistry         CHEM-AA         1 192401010         60           Computer Science (Business Option)         COPSC-AA         1 192401010         60           Criminal Justice         CRMJU-AA         1 192401010         60           Elementary Education         ELEM ED-AA         1 192401010         60           Engineering         ENGNR-AA         1 192401010         60           Exceptional Education         EXCEP ED-AA         1 192401010         60           Fashion Marketing Management         FASH-AA         1 192401010         60           Film         FORAG-AA         1 192401010         60           Forestry/Agriculture         FORAG-AA         1 192401010         60           General - Undecided         GEN-AA         1 192401010         60           General - Undecided         GERON-AA         1 192401010         60           Human Services         HUSEV-AA         1 192401010         60           Human Services         HUSEV-AA         1 192401010         60           Mass Communication         MCOMM-AA         1 192401010         60           Mathematics         MATH-AA         1 192401010         60           Mathematics         MATH ED-AA         1 192401010 <th< td=""><td><del>-</del></td><td></td><td></td><td></td></th<>	<del>-</del>			
Computer Science (Business Option)         COPSC-AA         1 192401010         60           Criminal Justice         CRMJU-AA         1 192401010         60           Elementary Education         ELEM ED-AA         1 192401010         60           Engineering         ENGNR-AA         1 192401010         60           Exceptional Education         EXCEP ED-AA         1 192401010         60           Fashion Marketing Management         FASH-AA         1 192401010         60           Film         FILM-AA         1 192401010         60           Forestry/Agriculture         FORAG-AA         1 192401010         60           Genontology         GERON-AA         1 192401010         60           Human Services         HUSEV-AA         1 192401010         60           Humanities         ENGHM-AA         1 192401010         60           International Business         INTBS-AA         1 192401010         60           Mass Communication         MCOMM-AA         1 192401010         60           Mathematics         MATH-AA         1 192401010         60           Mursing         NURSE-AA         1 192401010         60           Nursing         NURSE-AA         1 192401010         60 </td <td></td> <td></td> <td></td> <td></td>				
Criminal Justice         CRMJU-AA         1 192401010         60           Elementary Education         ELEM ED-AA         1 192401010         60           Engineering         ENGNR-AA         1 192401010         60           Exceptional Education         EXCEP ED-AA         1 192401010         60           Fashion Marketing Management         FASH-AA         1 192401010         60           Fillm         FILM-AA         1 192401010         60           Forestry/Agriculture         FORAG-AA         1 192401010         60           General - Undecided         GEN-AA         1 192401010         60           Gerontology         GERON-AA         1 192401010         60           Human Services         HUSEV-AA         1 192401010         60           Humanities         ENGHM-AA         1 192401010         60           International Business         INTBS-AA         1 192401010         60           Mass Communication         MCOMM-AA         1 192401010         60           Mathematics         MATH-AA         1 192401010         60           Music         ARTS-AA         1 192401010         60           Nursing         NURSE-AA         1 192401010         60				
Elementary Education         ELEM ED-AA         1 192401010         60           Engineering         ENGNR-AA         1 192401010         60           Exceptional Education         EXCEP ED-AA         1 192401010         60           Fashion Marketing Management         FASH-AA         1 192401010         60           Film         FILM-AA         1 192401010         60           Forestry/Agriculture         FORAG-AA         1 192401010         60           General - Undecided         GEN-AA         1 192401010         60           Gerontology         GERON-AA         1 192401010         60           Human Services         HUSEV-AA         1 192401010         60           Human Services         HUSEV-AA         1 192401010         60           International Business         INTBS-AA         1 192401010         60           Mass Communication         MCOMM-AA         1 192401010         60           Mathematics         MATH-AA         1 192401010         60           Music         ARTS-AA         1 192401010         60           Nursing         NURSE-AA         1 192401010         60           Pharmacy         HELTH-AA         1 192401010         60 <td< td=""><td></td><td></td><td></td><td></td></td<>				
Engineering         ENGNR-AA         1 192401010         60           Exceptional Education         EXCEP ED-AA         1 192401010         60           Fashion Marketing Management         FASH-AA         1 192401010         60           Fillm         FILM-AA         1 192401010         60           Forestry/Agriculture         FORAG-AA         1 192401010         60           General - Undecided         GEN-AA         1 192401010         60           Gerontology         GERON-AA         1 192401010         60           Human Services         HUSEV-AA         1 192401010         60           Humanities         ENGHM-AA         1 192401010         60           Mass Communication         MCOMM-AA         1 192401010         60           Mathematics         MATH-AA         1 192401010         60           Mathematics Education         MATH ED-AA         1 192401010         60           Mursing         NURSE-AA         1 192401010         60           Nursing         NURSE-AA         1 192401010         60           Pharmacy         HELTH-AA         1 192401010         60           Pre-Law/Criminology         PRLAW-AA         1 192401010         60           P				
Exceptional Education         EXCEP ED-AA         1         192401010         60           Fashion Marketing Management         FASH-AA         1         192401010         60           Film         FILM-AA         1         192401010         60           Forestry/Agriculture         FORAG-AA         1         192401010         60           Gerontology         GERON-AA         1         192401010         60           Gerontology         GERON-AA         1         192401010         60           Human Services         HUSEV-AA         1         192401010         60           International Business         INTBS-AA         1         192401010         60           Mass Communication         MCOMM-AA         1         192401010         60           Mathematics         MATH-AA         1         192401010         60           Music         ARTS-AA         1         192401010         60           Mursing         NURSE-AA         1         192401010         60           Pharmacy         HELTH-AA         1         192401010         60           Pre-Law/Criminology         PRLAW-AA         1         192401010         60           Psychology/Counseli				
Fashion Marketing Management         FASH-AA         1 192401010         60           Film         FILM-AA         1 192401010         60           Forestry/Agriculture         FORAG-AA         1 192401010         60           General - Undecided         GEN-AA         1 192401010         60           Gerontology         GERON-AA         1 192401010         60           Human Services         HUSEV-AA         1 192401010         60           Humanities         ENGHM-AA         1 192401010         60           International Business         INTBS-AA         1 192401010         60           Mass Communication         MCOMM-AA         1 192401010         60           Mathematics         MATH-AA         1 192401010         60           Mathematics Education         MATH ED-AA         1 192401010         60           Mursing         NURSE-AA         1 192401010         60           Pharmacy         HELTH-AA         1 192401010         60           Pre-Law/Criminology         PRLAW-AA         1 192401010         60           Pre-Med         PRE-MED-AA         1 192401010         60           Recreation/Physical Education         RECPE-AA         1 192401010         60      <			1 192401010	
Forestry/Agriculture         FORAG-AA         1 192401010         60           General - Undecided         GEN-AA         1 192401010         60           Gerontology         GERON-AA         1 192401010         60           Human Services         HUSEV-AA         1 192401010         60           Humanities         ENGHM-AA         1 192401010         60           International Business         INTBS-AA         1 192401010         60           Mass Communication         MCOMM-AA         1 192401010         60           Mathematics         MATH-AA         1 192401010         60           Music         ARTS-AA         1 192401010         60           Nursing         NURSE-AA         1 192401010         60           Pharmacy         HELTH-AA         1 192401010         60           Pre-Law/Criminology         PRLAW-AA         1 192401010         60           Pre-Med         PRE-MED-AA         1 192401010         60           Psychology/Counseling         PSYCH-AA         1 192401010         60           Recreation/Physical Education         RECPE-AA         1 192401010         60           Speech/Audio Pathology         SPCH-AA         1 192401010         60	•	FASH-AA	1 192401010	60
General - Undecided         GEN-AA         1 192401010         60           Gerontology         GERON-AA         1 192401010         60           Human Services         HUSEV-AA         1 192401010         60           Humanities         ENGHM-AA         1 192401010         60           International Business         INTBS-AA         1 192401010         60           Mass Communication         MCOMM-AA         1 192401010         60           Mathematics         MATH-AA         1 192401010         60           Music         ARTS-AA         1 192401010         60           Nursing         NURSE-AA         1 192401010         60           Pharmacy         HELTH-AA         1 192401010         60           Pre-Law/Criminology         PRLAW-AA         1 192401010         60           Pre-Med         PRE-MED-AA         1 192401010         60           Psychology/Counseling         PSYCH-AA         1 192401010         60           Recreation/Physical Education         RECPE-AA         1 192401010         60           Speech/Audio Pathology         SPCH-AA         1 192401010         60	Film	FILM-AA	1 192401010	60
Gerontology         GERON-AA         1 192401010         60           Human Services         HUSEV-AA         1 192401010         60           Humanities         ENGHM-AA         1 192401010         60           International Business         INTBS-AA         1 192401010         60           Mass Communication         MCOMM-AA         1 192401010         60           Mathematics         MATH-AA         1 192401010         60           Music         ARTS-AA         1 192401010         60           Nursing         NURSE-AA         1 192401010         60           Pharmacy         HELTH-AA         1 192401010         60           Pre-Law/Criminology         PRLAW-AA         1 192401010         60           Pre-Med         PRE-MED-AA         1 192401010         60           Psychology/Counseling         PSYCH-AA         1 192401010         60           Recreation/Physical Education         RECPE-AA         1 192401010         60           Speech/Audio Pathology         SPCH-AA         1 192401010         60	Forestry/Agriculture	FORAG-AA	1 192401010	60
Human Services         HUSEV-AA         1 192401010         60           Humanities         ENGHM-AA         1 192401010         60           International Business         INTBS-AA         1 192401010         60           Mass Communication         MCOMM-AA         1 192401010         60           Mathematics         MATH-AA         1 192401010         60           Music         ARTS-AA         1 192401010         60           Nursing         NURSE-AA         1 192401010         60           Pharmacy         HELTH-AA         1 192401010         60           Pre-Law/Criminology         PRLAW-AA         1 192401010         60           Pre-Med         PRE-MED-AA         1 192401010         60           Psychology/Counseling         PSYCH-AA         1 192401010         60           Recreation/Physical Education         RECPE-AA         1 192401010         60           Speech/Audio Pathology         SPCH-AA         1 192401010         60			1 192401010	60
Humanities         ENGHM-AA         1 192401010         60           International Business         INTBS-AA         1 192401010         60           Mass Communication         MCOMM-AA         1 192401010         60           Mathematics         MATH-AA         1 192401010         60           Music         MATH ED-AA         1 192401010         60           Nursing         NURSE-AA         1 192401010         60           Pharmacy         HELTH-AA         1 192401010         60           Pre-Law/Criminology         PRLAW-AA         1 192401010         60           Pre-Med         PRE-MED-AA         1 192401010         60           Psychology/Counseling         PSYCH-AA         1 192401010         60           Recreation/Physical Education         RECPE-AA         1 192401010         60           Speech/Audio Pathology         SPCH-AA         1 192401010         60				
International Business         INTBS-AA         1 192401010         60           Mass Communication         MCOMM-AA         1 192401010         60           Mathematics         MATH-AA         1 192401010         60           Mathematics Education         MATH ED-AA         1 192401010         60           Music         ARTS-AA         1 192401010         60           Nursing         NURSE-AA         1 192401010         60           Pharmacy         HELTH-AA         1 192401010         60           Pre-Law/Criminology         PRLAW-AA         1 192401010         60           Pre-Med         PRE-MED-AA         1 192401010         60           Psychology/Counseling         PSYCH-AA         1 192401010         60           Recreation/Physical Education         RECPE-AA         1 192401010         60           Speech/Audio Pathology         SPCH-AA         1 192401010         60				
Mass Communication         MCOMM-AA         1 192401010         60           Mathematics         MATH-AA         1 192401010         60           Mathematics Education         MATH ED-AA         1 192401010         60           Music         ARTS-AA         1 192401010         60           Nursing         NURSE-AA         1 192401010         60           Pharmacy         HELTH-AA         1 192401010         60           Pre-Law/Criminology         PRLAW-AA         1 192401010         60           Pre-Med         PRE-MED-AA         1 192401010         60           Psychology/Counseling         PSYCH-AA         1 192401010         60           Recreation/Physical Education         RECPE-AA         1 192401010         60           Speech/Audio Pathology         SPCH-AA         1 192401010         60				
Mathematics         MATH-AA         1 192401010         60           Mathematics Education         MATH ED-AA         1 192401010         60           Music         ARTS-AA         1 192401010         60           Nursing         NURSE-AA         1 192401010         60           Pharmacy         HELTH-AA         1 192401010         60           Pre-Law/Criminology         PRLAW-AA         1 192401010         60           Pre-Med         PRE-MED-AA         1 192401010         60           Psychology/Counseling         PSYCH-AA         1 192401010         60           Recreation/Physical Education         RECPE-AA         1 192401010         60           Speech/Audio Pathology         SPCH-AA         1 192401010         60				
Mathematics Education         MATH ED-AA         1         192401010         60           Music         ARTS-AA         1         192401010         60           Nursing         NURSE-AA         1         192401010         60           Pharmacy         HELTH-AA         1         192401010         60           Pre-Law/Criminology         PRLAW-AA         1         192401010         60           Pre-Med         PRE-MED-AA         1         192401010         60           Psychology/Counseling         PSYCH-AA         1         192401010         60           Recreation/Physical Education         RECPE-AA         1         192401010         60           Speech/Audio Pathology         SPCH-AA         1         192401010         60				
Music         ARTS-AA         1 192401010         60           Nursing         NURSE-AA         1 192401010         60           Pharmacy         HELTH-AA         1 192401010         60           Pre-Law/Criminology         PRLAW-AA         1 192401010         60           Pre-Med         PRE-MED-AA         1 192401010         60           Psychology/Counseling         PSYCH-AA         1 192401010         60           Recreation/Physical Education         RECPE-AA         1 192401010         60           Speech/Audio Pathology         SPCH-AA         1 192401010         60				
Nursing         NURSE-AA         1 192401010         60           Pharmacy         HELTH-AA         1 192401010         60           Pre-Law/Criminology         PRLAW-AA         1 192401010         60           Pre-Med         PRE-MED-AA         1 192401010         60           Psychology/Counseling         PSYCH-AA         1 192401010         60           Recreation/Physical Education         RECPE-AA         1 192401010         60           Speech/Audio Pathology         SPCH-AA         1 192401010         60				
Pharmacy         HELTH-AA         1 192401010         60           Pre-Law/Criminology         PRLAW-AA         1 192401010         60           Pre-Med         PRE-MED-AA         1 192401010         60           Psychology/Counseling         PSYCH-AA         1 192401010         60           Recreation/Physical Education         RECPE-AA         1 192401010         60           Speech/Audio Pathology         SPCH-AA         1 192401010         60				
Pre-Law/Criminology         PRLAW-AA         1         192401010         60           Pre-Med         PRE-MED-AA         1         192401010         60           Psychology/Counseling         PSYCH-AA         1         192401010         60           Recreation/Physical Education         RECPE-AA         1         192401010         60           Speech/Audio Pathology         SPCH-AA         1         192401010         60				
Pre-Med         PRE-MED-AA         1 192401010         60           Psychology/Counseling         PSYCH-AA         1 192401010         60           Recreation/Physical Education         RECPE-AA         1 192401010         60           Speech/Audio Pathology         SPCH-AA         1 192401010         60				
Psychology/CounselingPSYCH-AA119240101060Recreation/Physical EducationRECPE-AA119240101060Speech/Audio PathologySPCH-AA119240101060	<del></del>			
Recreation/Physical Education RECPE-AA 1 192401010 60 Speech/Audio Pathology SPCH-AA 1 192401010 60				
Speech/Audio Pathology SPCH-AA 1 192401010 60				
		SPCH-AA	1 192401010	60
	Social Work	SOCWK-AA	1 192401010	60
Architectural Design & Construction Technology ARCH-AS 1 615010100 66	Architectural Design & Construction Technology	ARCH-AS	1 615010100	66

Continued on Next Page

APPENDIX A Continued	DooploSoft	Florida	Total
Active Technical Degree Programs	PeopleSoft Code	CIP Code	Credit
Aviation Maintenance Management	AVAMM-AS	1 649010401	83
Business Administration	BUS-AS	1 506040102	64
Computer / Web Programming and Analysis	CWPA-AS	1 507030500	63
Computer Networking	COMPNET-AS	1 507030401	63
Crime Scene Technology	CST-AS	1 743010600	60
Criminal Justice Tech - Public Safety Services	CJPSS-AS	1 743010300	64
Digital Arts, Media and Interactive Web Design	DIG-AS	1 610010202	64
Digital Forensics and Computer Investigations	DIGFORN-AS	0 744040104	63
Drafting & Design Technology	DRAFT-AS	1 615020200	62
Early Childhood Education	CHDEV-AS	1 420020203	63
Emergency Administration & Management	EAM-AS	1 744040102	60
Engineering Technology	ENG-AS	1 615000001	60
Environmental Science Technology	ENVSC-AS	1 715059901	64
Financial Services - Banking	FINSV-AS	1 207020100	64
Fire Science Technology	FIRE-AS	1 743020100	60
Hospitality and Tourism Management	HMGT-AS	1 206079900	64
Human Services (with specialization in)			
Social Services	HSDIS-AS	1 317040600	65
Alcohol/Substance Abuse	HSM-AS	1 317040600	73
Industrial Management Technology	INMG-AAS	0 606200101	60
Information Technology (IT) Security	ITSEC-AS	1 615040200	68
Insurance Services	INSVS-AS	1 506040102	64
Music Industry/Recording Arts	MIRA-AS	1 650099900	63
Paralegal Studies	LEGAL-AS	1 722010300	64
Parks and Leisure Services	PALS-AS	1 731010100	63
Photographic Technology Sign Language Interpretation	PGY-AS INTRP-AS	1 610010300 1 713100301	64 72
Technology Management	TECMGT-AS	1 506120107	63
Web Site Design & Management	WEBSDM-AS	1 507039902	63
Web Site Design & Management	WEDSDM-71S	1 307037702	03
Health Programs			
Dental Hygiene	DENHY-AS	1 317010200	88
Emergency Medical Services	EMS-AS	1 317020601	73
Funeral Services	<b>FUNSE-AS</b>	1 312030100	72
Health Information Management	HIM-AS	1 317050600	67
Healthcare Informatics	HCINF-AS	1 317050600	67
Medical Laboratory Technology	MLT-AS	1 317030900	76
Nursing, R.N.	NURSE-AS	1 318110100	72
Physical Therapist Assistant	PTA-AS	1 317081500	74
Radiography	RAD-AS	1 317020900	77
Respiratory Care	RESC-AS	1 317081800	76
Veterinary Technology	VETTC-AS	1 317051200	73
Asting Advanced Technical Continues Duccessor			
Active Advanced Technical Certificate Programs Advanced Technical in Critical Care	CC-ATC	0 318110166	9
Advanced Technical in Emergency Care	EMC-ATC	0 318110166	9 11
Advanced Technical in Sepsis Awareness & Education	SAE-ATC	0 318070166	9
Advanced Technical in Sepsis Awareness & Education	SAE-ATC	0 3180/0100	9
Active Technical Certificate Programs			
Accounting Applications	ACTAP-CT	0 507010103	18
Addiction Studies	AS-CT	0 317040602	40
Avid Certified Pro Tools Operator and Sound Technologist	AVID-CT	0 650099901	15
Building Construction Technology	BCNST-CT	0 615010101	24
Business Administration	BUSADM-CT	0 506180101	24
Cisco Certified Network Assoc	CCNA-CT	0 615040201	12
Computer -Aided Design & Drafting	CADD-CT	0 615061304	18
Computer Related Crime Investigations	CRCI-CT	0 744040104	24
Computer Support	APLUS-CT	0 615040203	27
Computer/Web Programming Specialist	CWPS-CT	0 615040203	27
Crime Scene Technology	CST-CT	0 743010601	28
Digital Graphics	DIG-CT	0 610010208	15
Digital Media Technology Interactive Web Development	DIGIWD-CT	610010208	15

Continued on Next Page

APPENDIX A Continued	PeopleSoft	Florida	Total
Active Technical Certificate Programs	Code	CIP Code	Credit
Digital Media/Multimedia Production	DMPRD-CT	0 610010207	15
Digital Media/Multimedia Video Production	DVPRD-CT	0 610010210	12
Video Game Foundations	VGF-CT	0 610010211	15
Drafting Technology	DRAFT-CT	0 615010101	24
Emergency Administration & Management	EAM-CT	0 744040103	24
Engineering Technology Support	ENGTECH-CT	0 615061304	18
Entrepreneurship	ENTR-CT	0 506010103	12 27
EPI Elementary Education EPI Exceptional Student Education	IMPELED-CT IMPESED-CT	5 551399990 5 551399990	27
EPI Mathematics Education	IMPMATH-CT	5 551399990	24
EPI Middle Grades Math Education	IMPMGM-CT	5 551399990	24
EPI Middle Grades General Science Education	IMPMGS-CT	5 551399990	24
EPI Science Education	IMPSCI-CT	5 551399990	24
EPI Canadian Elementary Education	IMPCAN-CT	5 551399990	34
Fire Officer I	FOI-CT	0 743020202	24
Fire Officer II	FSOII-CT	0 743020202	18
Fire Inspector I	FISI-CT	0 743020202	15
Fire Inspector II	FISII-CT	0 743020202 0 743020202	12 12
Fire Investigator I Food and Beverage Management	FIVI-CT FBM-CT	0 206079901	30
Food and Beverage Specialist	FBS-CT	0 206079901	12
Funeral Arts	FUNART-CT	0 312030101	28
Gang Investigations	GI-CT	0 743010705	24
Healthcare Informatics	HCINF-CT	0 317050611	18
Homeland Security	HLS-CT	0 744040104	24
Information Technology Security	ITSC-CT	0 506120111	18
International Business	INTBUS-CT	0 506040103	12
Lean-Six Sigma Green Belt	LEAN-CT	0 615070203	12
Linux System Administrator	LINXSA-CT	0 507030406	18
Management/Leadership	MGT/LDR-CT	0 506040103 0 506040103	12 12
Marketing Medical Coder	MKT-CT MEDCD-CT	0 317050607	34
Medical Quality Systems	MEDQS-CT	0 615030310	15
Microsoft Certified IT Professional: Server Administrator	MCITPSA-CT	0 507030403	21
Paralegal Studies	LEGAL-CT	5 552203020	24
Paramedic	PMED-CT	0 317020600	42
Project Management	PRJMGT-CT	5 555202990	18
Public Safety Gang Enforcement Management	GEM-CT	5 554399990	18
Rooms Division Management	RDM-CT	0 206079902	30
Rooms Division Operation	RDO-CT RDS-CT	0 206079901 0 206079901	19 12
Rooms Division Specialist Six Sigma Black Belt	SIXSG-CT	0 615070202	12
Veterinary Management	VMG-CT	0 506040104	18
Veterinary Practice Management	VETTC-CT	5 555108080	20
Web Designer	WEBDS	0 507030503	18
Youth Development Professional	YDPF-CT	0 317040603	30
Technical ATD Programs			
Emergency Medical Technician	EMT-ATD	0 317020503	11
Maternal & Child Health	MCHL-ATD	0 317040501	21
Technical Pre-Ltd. Programs			
Pre-Dental Hygiene	DENHY-PR	0 317010200	
Pre-Emergency Medical Services	EMS-PR	0 317020601	
Pre-EMT Pre-Funeral Services	EMT-PR FUNSE-PR	0 317020503 0 312030100	
Pre-Health Information Management (Medical Records Technology)	HIM-PR	0 317050600	
Pre-Healthcare Informatics	HCINF-PR	1 317050600	
Pre-Medical Coder	MEDCD-PR	0 317050607	
Pre-Medical Lab Technology	MLT-PR	0 317030900	
Pre-Nursing	NURSE-PR	0 318110100	
Pre-Physical Therapist Assistant Pre-Radiography	PTA-PR RAD-PR	0 317081500 0 317020900	
Pre-Respiratory Care	RESC-PR	0 317020900	
Pre-Veterinary Technology	VETTC-PR	0 317051200	
,		Continued or	Novt Dogo

APPENDIX A Continued			
	PeopleSoft	Florida	Total
Inactive & Deleted AS, AAS, CT, ATC or ATD Programs	Code	CIP Code	Credit
Accounting Technology (DEL 20092)	ACCTG-AS	8 88888888	
Accounting Applications (DEL 20061)	ACCAP-CT	8 88888888	
Advanced Plastics Engineering (DEL 20032)	PLET-CT	8 88888888	
Advanced Technical in Health Management (DEL 20001)	HMAT-CT	8 88888888	
Advanced Technical in Cancer Data Management (DEL 20021)	CDM-ATC	8 88888888	
Advanced Technical in Legal Assisting (DEL 20021)	LGL-ATC	8 88888888	
Advanced Technical in Perioperative Nursing (DEL 20081)	BPN-ATC VETHM-ATC	8 88888888 8 888888888	
Advanced Technical in Veterinary Management (DEL 20071) Architectural Drafting Certificate	VEITIVI-AIC	8 88888888	
Architectural Bratting Certificate  Architectural Rendering Certificate		8 88888888	
Associate Addiction Professional (Del 20001)	CAAP-CT	8 888888888	
Associate Addiction Professional (DEL 20093)	CAAP-ATD	8 88888888	
Automotive Service Management Technology (DEL 20052)	ATSMT-AS	8 888888888	
Auto Service Management (Del 20001)	AUTO-AS	8 888888888	
Auto Service Management (Del 20031)	AUTO-AAS	8 888888888	
AutoCAD Foundations Technology (DEL 20071)	ATCAD-CT	8 888888888	
Aviation Administration (DEL 3/945)	AVIAT-AS	8 88888888	
Basic Corrections Officer (DEL20041)	BCO-CT	8 88888888	
Basic Law Enforcement (DEL 20041)	BLE-CT	8 88888888	
Bookkeeping Certificate		8 888888888	
Building Construction Certificate		8 888888888	
Building Construction Supervision		8 888888888	
Building Construction Technology (DEL 1/956)	CONST-AS	8 88888888	
Business Administration & Management*+ (DEL 2/945)		8 88888888	
Business Administration (Veterinary Hospital Mgmt) (DEL 20041)	VHM-CT	8 888888888	
Business Administration & Management (with specialization in)			
Marketing (DEL 20093)	MKT-AAS	8 888888888	
Management (DEL 20093)	MGMT-AAS	8 888888888	
Cisco Certified Internetworking Expert (DEL 20043)	CCIE-AS	8 888888888	
CISCO Certified Internetworking Expert (DEL 20071)	CISCOIE-CT	8 88888888	
Cisco Security Technical (DEL 20061)	CSET-AS	8 88888888	
Cisco Certified Network Professional (DEL 20071)	CCNP-AS	8 88888888	
CISCO Certified Network Professional (DEL 20061)	CCNP-CT	8 88888888	
Cisco Certified Network Professional (DEL20072)	CCNTP-CT	8 888888888	
Cisco Certified Security Specialist (DEL 20071)	CCSS-AS	8 888888888	
CISCO Certified Security Specialist (DEL 20071)	CCSS-CT	8 88888888	
Cisco Certified VOIP Specialist/CompTIA VOIP+(DEL20061)	VOIP-AS	8 88888888	
CIW Information Technology (IT) Security (DEL 20043)	CIWIT-AS	8 88888888	
CIW Information Technology (IT) Security (DEL 20043)	CIWIT-CT	8 88888888	
CIW Master Application (DEL 20043)	MCIWA-AS	8 88888888	
CIW Master Designer (DEL 20043)	MCIWD-AS	8 88888888	
CIW Application Developer (DEL 20043)	WEADV-AS	8 88888888	
CIW Enterprise Developer (DEL 20043)	WEEDV-AS	8 88888888	
CIW Enterprise Developer (DEL 20043)	WEEDV-CT	8 88888888	
Computer Information Systems Analysis*+ (DEL 2/945)	CDNET AC	8 88888888	
Computer Networking (DEL 20032)	CPNET-AS	8 88888888	
Computer /Network Support technician (DEL 20061)	CNET-AS	8 88888888	
Computer Network Support Technician (DEL 20061)	CNET-CT	8 88888888	
Computer Programming & Applications (DEL 1/945)	COPPA-AS	8 88888888	
Computer Related Crime Investigation (DEL 20061)	CRCI-AS	8 88888888	
Computer Programming and Analysis (DEL 20083)	COMPRG-AS	8 88888888	
Computer Programming (DEL 20083)	COMPRG-CT	8 88888888	
Computer -Integrated Design (DEL 20071) Computer Integrated Design (DEL 20071)	CID-AS CID-CT	8 88888888 8 888888888	
Computer Science (Phased out 89-90)	CID-C1	8 88888888	
Computer Science (Phased out 89-90) Computer Science Certificate		8 88888888	
Construction Estimating Certificate		8 88888888	
CMS Law Enforcement (DEL 20061)	CMSLAW-AS	8 88888888	
CMS Law Enforcement (DEL 20061) CMS Law Enforcement (DEL 20061)	CMSLAW-AS	8 88888888	
Corrections (DEL 20061)	COR-AS	8 88888888	
Corrections (DEL 20001) Corrections (DEL 20061)	COR-AS	8 88888888	
Corrections (DEL 1/923)	CJTCO-DL	8 888888888	
Corrections (DDE 1/25)	Co I CO-DL	3 000000000	

APPENDIX A Continued	<b>D</b> 100	<b>751</b> . 1 .	m . 1
I 4' 9 D.L.4. LAC AAC CIT ATTO ATTD D	PeopleSoft	Florida	Total
Inactive & Deleted AS, AAS, CT, ATC or ATD Programs Corrections Probation Officer (DEL 20021)	Code CPO-CT	CIP Code 8 888888888	Credit
Crime Analysis (DEL 20073)	CRAN-CT	8 888888888	
Crime Analysis (DEL 20061)	CRAN-AS	8 88888888	
Criminal Justice -law Enforcement/Corrections (DEL 20031)	CJTRK-AS	8 88888888	
Criminal Justice - Corrections Probation Officer (DEL 20021)	CJCPO-AS	8 888888888	
CTE Programming ( DEL 20032)	PROG-AS	8 88888888	
CTE Programming (DEL 20042)	PROG-CT	8 88888888	
CTE Software Systems Development (DEL 20042)	SSD-CT	8 88888888	
Database Technology (DEL 20083)	DATABS-AS	8 88888888	
Desktop Designer (DEL 20072)	DESK-CT	8 88888888	
Digital Media Instruction (DEL 20043)	DMI-AS	8 88888888	
Digital Media Instruction (DEL 20043)	DMI-CT	8 88888888	
Digital Media Production (DEL 20083)	DMPRD-AS	8 88888888	
Digital Media Video Production (DEL 20083)	DVPRD-AS	8 88888888	
Video Game Foundations (DEL 20083)	VGF-AS	8 88888888	
Early Childhood Education Certificate Electronics Engineering Technology (DEL 20072)	ELEC-AS	8 88888888 8 888888888	
Emergency Medical Certificate (DEL 2001)	EMT-CT	8 88888888	
Entrepreneurship (Del 20001)	ENTRE-CT	8 888888888	
Entrepreneurship Certificate (DEL 20001)	ENTRE-AS	8 88888888	
Fashion Marketing Management (DEL 1/945)	FASH-AS	8 88888888	
Financial Services /Banking (DEL 3/945)	FINSV-AS	8 88888888	
Financial Services/Credit Union Management (DEL 3/945)	FNMGT-AS	8 88888888	
Fire Administration (Phased out by 91-92)		8 88888888	
Fire Administration Certificate		8 88888888	
Fire Inspector I (DEL 20051)	FSPI-CT	8 88888888	
Fire Inspector II (DEL 20051)	FSPII-CT	8 88888888	
Fire Investigator I (DEL 20051)	FINI-CT	8 88888888	
Fire Investigator II (DEL 20051)	FINII-CT	8 88888888	
Fire Investigator II (DEL 20083)	FIVII-CT	8 88888888	
Fire Officer Management (DEL 20011)	FOMGT-CT	8 88888888	
Fire Officer II (DEL 20051)	FOII-CT	8 88888888	
Fire Prevention (DEL 1/967)		8 88888888	
Fire Suppression (DEL 1/967) Fitness Center Administrator (DEL 20011)	FITAD-CT	8 88888888 8 888888888	
Fitness Professional (DEL 20011)	FITAD-CT FITPR-CT	8 88888888	
General Business (Deaf only) (DEL 1/934)	BUSDF-AS	8 88888888	
Gerontology (DEL 20001)	GERON-CT	8 88888888	
Graphics Technology	GRAPH-AS	8 88888888	
Guardianship (DEL 20001)	GUARD-CT	8 88888888	
Health Activity Professionals (DEL 20001)	HAP-CT	8 88888888	
Health Care Services (DEL 20001)	HCMGT-CT	8 88888888	
Health Services Management*+ (DEL 1/945)		8 88888888	
Home Health Care (Del 19991)	HHECR-AS	8 88888888	
Industrial Management Technology (Del 20001)	INDMG-AS	8 88888888	
Information Processing Specialty	OSSIP-CT	8 88888888	
Information Technology (IT) Project Management (DEL20043)	ITPM-AS	8 88888888	
Graphic Design - Interactive Multimedia Design (DEL 20061)	MLMD-AS	8 88888888	
IT Project Management (DEL 20043)	ITPM-CT	8 88888888	
Information Technology (IT) Security	ITSEC-CT	8 88888888	
IT Quality Assurance and Software Testing (DEL 20043)	ITQAS-CT	8 88888888	
IT Quality Assurance and Software Testing (DEL 20043) International Business (DEL20001)	ITQAS-AS INBUS-AS	8 88888888 8 888888888	
Internetworking Support Tech (DEL 20061)	INST-CT	8 88888888	
Interior Design Certified (DEL 2/945)	11151-01	8 88888888	
Interior Design Technology (DEL 2/945)	INDES-AS	8 88888888	
Irrigation Management (DEL 20021)	IRMGT-AS	8 88888888	
Irrigation Technology ( DEL 20021)	IRRT-CT	8 88888888	
Landscape Design & Installation Tech (DEL 20021)	LDIT-CT	8 88888888	
Landscaping Technology (DEL 20021)	LDSCP-AS	8 88888888	
Law Enforcement (DEL 1/923)	CJTLE-AS	8 88888888	
Linux/CompTIA Linux+	LINUX-AS	8 88888888	
Linux System Administrator (DEL 20061)	LINUX-CT	8 88888888	

APPENDIX A Continued			
	PeopleSoft	Florida	Total
Inactive & Deleted AS, AAS, CT, ATC or ATD Programs	Code	CIP Code	Credit
Linux System Administrator (DEL 20072)	LINUXSA-CT	8 88888888	
Long Term Care (DEL 19991)	LTMCR-AS	8 88888888	
Long Term Care Specialist Certificate (DEL 20001)	LTCSP-CT	8 88888888	
Manufacturing (DEL 20032)	MNTEC-CT	8 88888888	
Manufacturing (DEL 20072)	MNTEC-AS	8 88888888	
Marketing (Del 20001)	MARKT-AS	8 88888888	
Marketing Management Certificate (DEL 20001)	MKMGT-CT	8 88888888	
Marketing Management (DEL 1/945)	MKTMG-AS	8 88888888	
Master Certified Internet Web Administrator (DEL 20043)	MCIWA-CT	8 88888888	
Master Certified Internet Webmaster Designer (DEL 20043)	MCIWD-CT	8 88888888	
Maternal & Child Health (DEL 20093)	MCH-ATD	8 88888888	
Medical Administration (DEL 19991)	MEDAD-AS	8 88888888	
Medical Coder Certificate (DEL 20001)	MCODE-CT	8 88888888	
Medical Coder ATD (DEL 20033)	MCDE-ATD	8 88888888	
Medical Devices (DEL 20072)	MEDDV-CT	8 88888888	
Medical Transcriptionist (DEL 20001)	MTRAN-CT	8 88888888	
Medical Transcriptionist ATD (DEL 20033)	MTRN-ATD	8 88888888	
Microsoft Certified Application Developer (DEL 20071)	MCAD-CT	8 88888888	
Microsoft Certified Database Administrator (DEL 20071)	MCDBA-CT	8 88888888	
Microsoft Certified IT Professional: Enterprise Admin (DEL20092)	MCITPEA-CT	8 88888888	
Microsoft Certified Systems Engineer (DEL 20061)	MCSE-CT	8 88888888 8 888888888	
Microsoft Certified Systems Engineer (DEL 20083)	MSCSE-CT		
Microsoft Certified Systems Administrator (DEL 20061)	MCSA-CT	8 88888888	
Microsoft Certified Systems Administrator (DEL 20061) Microsoft Certified Systems Administrator (DEL 20083)	MCSA-AS	8 88888888	
	MSCSA-CT	8 88888888	
Microsoft Certified Office User Specialist (DEL 20032)	MOUS-AS	8 88888888	
Microsoft Certified Officer User Specialist (DEL 20032)	MOUS-CT	8 88888888	
Microsoft Certified Professional ( DEL 20032)	MCP-CT	8 88888888	
Microsoft Certified Office Specialist (DEL 20083) Microsoft Certified Office Specialist (DEL 20083)	MOS-AS MOS-CT	8 88888888 8 888888888	
Microsoft Certified Database Administrator (DEL 20061)	MCDBA-AS	8 88888888	
Microsoft Certified Solution Developer (DEL 20061)	MCSD-AS	8 88888888	
Microsoft Certified Solution Developer (DEL 20001)  Microsoft Certified Solution Developer (DEL 20071)	MCSD-AS	8 88888888	
Microcomputer Business Technology	MCSD-C1	8 88888888	
Microsoft Certified Systems Engineer: Security (DEL 20061)	MCSE:S-AS	8 888888888	
Microsoft Certified Systems Engineer: Security (DEL 20001)	MCSE:S-AS	8 88888888	
Microsoft Certified Systems Engineer: Security (DEL 2007)  Microsoft Certified Systems Engineer: Security (DEL 20072)	MSCSE:S-CT	8 888888888	
Microsoft Certified Systems Engineer (DEL 20072)	MCSE-AS	8 88888888	
Museum Management (DEL 20071)	MUSE-CT	8 888888888	
Network Systems Specialist (DEL 20061)	NETWK-AS	8 888888888	
Network Systems Specialist (DEL 20061)	NETSY-CT	8 888888888	
Network Security (DEL 20061)	NETSEC-CT	8 888888888	
Network Security (DEL 20061)	NETSEC-AS	8 888888888	
Nursing Home Admin (DEL 19991)	NSHAD-AS	8 88888888	
Nursing Clinical Judgment (DEL 20061)	NCJ-ATC	8 888888888	
Nursing Pharmacotherapeutics (DEL 20061)	NPT-ATC	8 888888888	
Office Systems Technology (DEL 1/945)	WPMGT	8 88888888	
Office Systems Technology (DEL 20083)	OSMGT-AS	8 88888888	
Oracle Certified Database Administrator (DEL 20061)	OCDBA-AS	8 88888888	
Oracle Certified Database Developer (DEL 20061)	OCDEV-AS	8 88888888	
Oracle Certified Database Administrator (DEL 20072)	OCDBA-CT	8 88888888	
Oracle Certified Developer (DEL 20072)	OCDEV-CT	8 88888888	
Patient Care Management (DEL 20061)	PCM-ATC	8 88888888	
Pathways Pre-Dental Hygiene (DEL 20031)	DENHY-PW	8 88888888	
Pathways Pre-Emergency Medical Services (DEL 20031)	EMS-PW	8 88888888	
Pathways Pre-Health Information Management (DEL 20031)	HIM-PW	8 88888888	
Pathways Pre-Medical Lab Technology (DEL 20031)	MLT-PW	8 88888888	
Pathways Pre-Nursing (DEL 20031)	<b>NURSE-PW</b>	8 88888888	
Pathways Pre-Physical Therapist Asst (DEL 20031)	PTA-PW	8 88888888	
Pathways Pre-Radiography (DEL 20031)	RAD-PW	8 88888888	
Pathways Pre-Respiratory Care (DEL 20031)	RESC-PW	8 88888888	
Pest Control Operations (DEL 20021)	PCO-ATD	8 88888888	

AFFENDIA A Continueu	D 1 . C . 64	T21 * 4 -	TD - 4 - 1
I C O D I C I A C C C A T C C A T D D	PeopleSoft	Florida	Total
Inactive & Deleted AS, CT, ATC or ATD Programs	Code	CIP Code	Credit
Plastics Engineering Technology (DEL 20032)	MANUF-AS	8 88888888	
Professional Pilot (DEL 3/945)	PILOT-AS	8 88888888	
Professional Pilot Certificate		8 88888888	
Quality Compliance Technology (DEL 20071)	QUAL-AS	8 88888888	
Quality Process Control Technician (DEL 20071)	QUAL-CT	8 88888888	
Quality Management (DEL 20001)	QUMGT-AS	8 88888888	
Real Estate Management (DEL 2/923)	REMGT-AS	8 88888888	
Retail Selling Certificate		8 88888888	
Security Management and Administration	SMA-AS	8 88888888	
Security Management Administration	SMA-CT	8 88888888	
Software Systems Development (DEL 20043)	SSD-AS	8 88888888	
Telecommunications Engineering Technology (DEL 20061)	TELEC-AS	8 88888888	
Unix System Administrator (DEL 20061)	UNIX-AS	8 88888888	
Unix System Administrator (DEL 20061)	UNIX-CT	8 88888888	
User Support Specialist (DEL 20061)	USS-CT	8 88888888	
User Support Specialist (DEL 20061)	USS-AS	8 88888888	
Veterinary Hospital Management (DEL 20071)	VETHMG-CT	8 88888888	
Veterinary Hospital Management (DEL 20092)	VEHM-CT	8 88888888	
Vision Care Technology (Closed END III-90/1)		8 88888888	
Water & Wastewater Technology (DEL 2/945)	WWMGT-AS	8 88888888	
Webmaster (DEL 20002)	WEB-CT	8 88888888	
Web Developer (DEL 20061)	WEBDV-AS	8 88888888	
Web Developer (DEL 20061)	WEBDV-CT	8 88888888	
Web Development Specialist (DEL 20083)	WEBDVS-CT	8 88888888	
Web Designer (DEL 20083)	WEBDS-CT	8 88888888	
Web Designer (DEL 20083)	WEBDS-AS	8 88888888	
Web & E Commerce Application Developer	WEADV-CT	8 88888888	
Wide Area Network (DEL 20032)	WAN-AS	8 88888888	
Wide Area Network (DEL 20061)	WAN-CT	8 88888888	
Windows Programming (DEL 20061)	WINPR-AS	8 88888888	
Windows Programming (DEL 20061)	WINPR-CT	8 88888888	
Word Processing	.,	8 88888888	
Word Processing Certificate	OSSWP-CT	8 88888888	
Youth Development Professional Certificate (DEL 20001)	YDP-CT	8 88888888	
Youth Development Professional	YDP-ATD	8 88888888	
BS, BAS Inactive/ Deleted Programs			
Dental Hygiene - BAS Pending (DEL 20041)	DEN-BAS	8 88888888	
Education Pending (DEL 20041)	EDUC-BS	8 88888888	
Interdisciplinary Health & Human Studies (DEL 20073)	IHHS-BAS	8 88888888	
Nursing Pending (DEL 20041) Technology Management Pending (DEL 20041)	NSG-BS	8 88888888	
Technology Management Pending (DEL 20041)	TM-BAS	8 88888888	

<sup>\*+</sup>No longer base program. Program reorganized to include several options and to be reported under the same CIP code.

Department of Institutional Research and Effectiveness Source: Florida Department of Education Program Information Revised: 6/30/2011

#### APPENDIX B

# 2008-2009 EMPLOYERS BY PROGRAM FROM WHICH STUDENT GRADUATED

#### **Associate in Science**

#### Computer Programming and Analysis (COMPRG-AS)\*

Webstop

#### Early Childhood Education (CHDEV-AS)

Growing Place Preschool

Pinellas County Head Start/Early Head Start

#### **Electronics Engineering Technology (ELEC-AS)\***

Transitions Optical, Inc.

#### **Engineering Technology (ENG-AS)**

GE Aviation Systems, LLC

#### Fire Science Technology (FIRE-AS)

Osceola County Fire Rescue & EMS

Sarasota County Fire Department

#### **Funeral Services (FUNSE-AS)**

Shikany's Bonita Funeral Home

#### **Human Services (Social Services) (HSDIS-AS)**

Healing Hands Helping Others

#### Nursing (R.N.) (NURSE-AS)

All Children's Hospital

Bay Area Treatment Center

Bon Secour Maria Manor

East Lake Pediatrics

Gigi Lefebvre, M.D.

H. Lee Moffitt Cancer Center & Research Institute

Largo Medical Center

Mease Countryside Hospital

Mease Dunedin Hospital

Morton Plant Hospital

Northside Hospital

Oak Hill Hospital

Palms of Pasadena Hospital

St. Anthony's Hospital

St. Joseph's Women's Hospital

Suncoast Hospice

#### Paralegal Studies (Legal-AS)

**Bankers Insurance Group** 

WalMart

#### **Physical Therapist Assistant (PTA-AS)**

Travis Monday Fit 4 Life Personal Training & Physical Therapy Baycare Health System

#### Veterinary Technology (VETTC-AS)

Dogs and Cats Veterinary Referral Florida Veterinary Specialists Heron Creek Animal Hospital Hillside Animal Hospital Lake City Animal Hospital Martin Downs Animal Hospital Metropolitan Veterinary Associates

#### **Bachelor of Applied Science**

#### **Dental Hygiene (DENH-BAS)**

Madison Area Technical College, Dental Hygiene Program Merced Center for Cosmetic Dentistry Tolmar, Inc.

#### **Orthotics and Prosthetics (ORTHO-BAS)**

Hanger Prosthetics and Orthotics Tidewater Prosthetic Center

#### Paralegal Studies (LEGAL-BAS)

Carlton Fields, Attorneys at Law

#### **Public Safety Administration (PSA-BAS)**

Florida Department of Health Hernando County Fire Rescue Hardee Correctional Institution

#### Technology Management (TMGT-BAS)

Aqua Air Aramark City of St. Petersburg/Police Department Follett's Bookstore Home Shopping Network Imaginatik Plc Rue Education St. Petersburg College WellCare Health Plans West Pharmaceutical Services

#### Veterinary Technology (VETTC-BAS)

Miami Date College

#### **Elementary Education (ELED-BS)\***

**ACES Tutoring** Manatee County Head Start

#### **Exceptional Student Education (ESED-BS)\***

Hillsborough County Schools Pinellas County School Board Pinellas County Schools, Palm Harbor Middle School Pinellas County Schools, Seminole Middle School Pizzo Elementary Schrader Elementary School

#### **Bachelor of Science**

#### **Nursing (NURS-BS)**

All Children's Hospital

Baycare Health System

Morton Plant Hospital

Morton Plant Mease Health Care

St. Anthony's Hospital Cancer Care Center

Agency for Health Care Administration (AHCA)

American Mobile Healthcare

Florida Hospital Zephyrhills

Focus Home Health

James A Haley VA Hospital

Mederi Caretenders

Munroe Regional Medical Center

Orlando Health

Shands at the University of Florida

Shands Starke

St. Joseph's Hospital

Tampa General Hospital

#### **Technology Education (TECED-BS)**

Pinellas County Schools

#### **Four-Year Certificates**

#### **EPI Elementary Education (IMPELED-CT)**

**Impact** 

#### **EPI Science Education (IMPSCI-CT)**

Pinellas County Schools

#### **Veterinary Hospital Management (VEHM-CT)\***

Shamrock Veterinary Clinic

#### **College Credit Certificates**

#### Computer-Aided Design and Drafting (CADD-CT)

City of Largo

#### **Engineering Technology Support (ENGTECH-CT)**

GE Aviation Systems, LLC

#### Fire Investigator I (FIVI-CT)

Sarasota County Fire Department

#### Lean-Six Sigma Green Belt (LEAN-CT)

**BIC Graphic USA** 

#### Paramedic – (PMED-CT)

Manatee County EMS

#### Six Sigma Black Belt – (SIXSG-CT)

BIC Graphic USA

#### **Veterinary Management (VMG-CT)**

Janesville Veterinary Clinic

#### **Applied Technology Diplomas**

### **Emergency Medical Technician (EMT-ATD)**Northside Hospital

#### Non-Degree

#### **Basic Law Enforcement (BLE-PSAV)**

St. Petersburg Police Department

\*Programs Scheduled for Deletion by Curriculum and Instruction Committee

ATD = Applied Technology Diplomas

AS = Associate in Science

AAS = Associate in Applied Science

ATC = Advanced Technical Certificates

BS = Bachelor of Science

BAS = Bachelor of Applied Science

PSAV = Postsecondary Adult Vocational

VC = Vocational Certificate

Department of Institutional Research and Effectiveness

Source: SPC Recent Alumni Survey

Created: 4/1/09

#### FREQUENCIES OF EMPLOYERS BY FLORIDA COUNTIES

County of Home Office**	Number of Employers	Percent
Alachua	15	2%
Broward	33	3%
Hillsborough	188	19%
Leon	14	1%
Manatee	18	2%
Miami-Dade	19	2%
Orange	26	3%
Palm Beach	11	1%
Pasco	10	1%
Pinellas	532	55%
Polk	12	1%
Sarasota	14	1%
Seminole	11	1%
Other Florida Counties	70	6%
TOTAL SITES	973	

<sup>\*\*</sup>Employers are listed by county where home office is located.

Note: This table summarizes the locations of employers of the 2008-09 graduates of Associate in Science (AS), Associate in Applied Science (AAS), Advanced Technical Certificate (ATC), Applied Technology Diplomas (ATD), Baccalaureate (BS/BAS) and College Certificates (CT) programs.

Department of Institutional Research and Effectiveness

Source: Florida Department of Education, Integrated Education Data Systems – FETPIP

Revised: 4/1/09

#### APPENDIX C ACCREDITATION/APPROVAL SCHEDULE FOR B.S., B.A.S., A.S. AND CERTIFICATES

	LAST	NEXT	, B.A.S., A.S. AND CERTIFICATES	
PROGRAM NAME	ACCREDITATION	ACCREDITATION	ACCREDITING AGENCY	
		B.S. and B.A.S. Degree		
Education	2010	2017	Florida Department of Education	
Nursing	2011	2021	Commission on Collegiate Nursing Education (CCNE) American Association of Colleges of Nursing (AACN) Florida Association of Colleges of Nursing (FACN) Florida Organization of Nursing Executives (FONE)	
Orthotics and Prosthetics	2010	2012	National Commission on Orthotic and Prosthetic Education (NCOPE) through CAAHEP	
Paralegal BAS degree and Post- Baccalaureate Certificate	2006	2011	American Bar Association (ABA)	
Veterinary Technology	2011	2013	American Veterinary Medical Association	
		A.S. Degrees		
Dental Hygiene	2005	2012	American Dental Association: Commission on Dental Accreditation	
Emergency Medical Services	2010	2015	Committee of Accred. Of Allied Health Edu Prog, CAAHEP	
Funeral Services	2008	2015	American Board of Funeral Services	
Health Information Management	2004	None scheduled. Ongoing accreditation with yearly completion of Annual Program Assessment Report (APAR)	Commission on Accreditation for Health Informatics and Information Management Education (CAHIIM)  www.cahiim.org	
Medical Laboratory Technology	2007	2014	Nat'l Accrediting Agency Clinical Laboratory Science	
Nursing	2004	2012	National League for Nursing Accrediting Commission (NLNAC)	
Paralegal	2006	2011	American Bar Association	
Physical Therapist Assistant	2007	2017	Commission on Accreditation in Physical Therapy Education – a division of the American Physical Therapy Association	
Radiography	2010	2018	Joint Review Committee on Education in Radiologic Technology (JRCERT)	
Respiratory Care	2008	2017	Commission on Accreditation for Respiratory Care	
Veterinary Technology	2011	2013	American Veterinary Medical Association	
Veterinary Technology – Distance	2011	2013	American Veterinary Medical Association	
		Certificate		
Emergency Medical Technician	2011	2013	State of Florida, Dept of Health, Bureau of Emergency Medical Services	
Paramedic	2010	2015	Committee of Accred. Of Allied Health Education Programs, CAAHEP	

Department of Institutional Research and Effectiveness Source: Program Departments Revised: 2/10/12



The Board of Trustees of St. Petersburg College affirms its equal opportunity policy in accordance with the provisions of the Florida rules Educational Equity Act and all other relevant state and federal laws, and regulations. The college will not discriminate on the basis of race, color, religion, sex, age, national origin, marital status, sexual orientation, gender identity, or against any qualified individual with disabilities in its employment practices or in the admission and treatment of students. Recognizing that sexual harassment constitutes discrimination on the basis of sex and violates this Rule, the college will not tolerate such conduct. Should you experience such behavior, please contact the director of EA/EO at 727-341-3261; by mail at P.O. Box 13489, St. Petersburg, FL 33733-3489; or by e-mail at eaeo\_director@ spcollege.edu.

11-1689-11